#### November 5, 2024 Statewide General Training

Ann Arbor City Clerk's Office

Steve Gerhart - Chief Deputy City Clerk



# Arriving at the Precinct and Administering the Oath of Office

- ► Election Inspectors <u>must</u> arrive at the precinct by 6:00 AM on Election Day.
- Make sure to have your cell phone on and set to ring when you get to the precinct.
  - In exchange for agreeing to allowing us to contact you on Election Day, you will receive a \$5.00 stipend. The form to agree to this in front of you.
- ▶ The Chairperson will arrive with the EPB Laptop and the Zippered Notebook.
- Remember to ensure that the doors to the precinct are unlocked at 6:00 AM as anyone interested in observing the set-up of the precinct has the right to do so.
- The Chairperson will start the day by administering the oath of Election Inspectors to all election workers.

#### **Precinct Assignments**



All 47 Precincts Open



Precincts will have 10-13 workers



Rotate workers between the various stations so everyone gets experience



Official appointment emails sent October 18<sup>th</sup> (Note by attending this training you are committing to working in the City of Ann Arbor on Election Day)

#### A Closer Look at the Ballots

#### **Partisan Section**

Straight Party voting is an option for voters.

Straight Ticket: Vote the party of your choice. Nothing further needs to be done in the partisan section.

Split Ticket: Vote a "Straight Ticket" AND the vote for individual candidates of your choice.

Mixed Ticket: Vote for the individual candidates of your choice in each office. Does not mark a straight party choice.

#### **Rest of Ballot**

Nonpartisan and Proposal Sections of the ballot must be voted separately.

	Washtenaw C City of Ann Arbo	sday, November 5, 2024 ounty, Michigan r, Ward 1, Precinct 1	Page 1 of 2
Partisan Section	Legislative	State Boards	City
Straight Party Ticket Vote for not more than 1	Representative in State Legislature	Governor of Wayne State University	Council Member Vote for not more than 1
Democratic Party	23rd District Vote for not more than 1	Vote for not more than 2  Rasha Demashkieh	Lisa Disch Democrat
Republican Party	Jason Morgan Democrat	Democrat  Mark T. Gaffney	
Libertarian Party	David Stamp	Democrat	Nonposticon Soction
U.S. Taxpayers Party	Republican Christina Marudas	Michael Busuito Republican	Judicial
Green Party	Green	Sunny Reddy Republican	Justice of Supreme Court Vote for not more than 1
Working Class Party		Farid Ishac	Andrew Fink
Natural Law Party	State Boards	Libertarian William Mohr II	Kimberly Ann Thomas
Presidential	Member of the State Board of Education	U.S. Taxpayers Sami Makhoul	
Electors of President and Vice-	Vote for not more than 2 Theodore Jones	Green	Justice of Supreme Court
President	Democrat  Adam Frederick	Suzanne Roehrig Working Class	Incumbent Position
of the United States Vote for not more than 1	Zemke	Kathleen Oakford  Natural Law	Partial Term Ending 01/01/2029
Kamala D. Harris Tim Walz	Democrat Tom McMillin		Vote for not more than 1  Kyra Harris Bolden
Democrat	Republican Nikki Snyder		Justice of Supreme
Donald J. Trump JD Vance	Republican		Patrick William
Republican  Chase Oliver	Scotty Boman Libertarian	County Prosecuting Attorney	O'Grady
Mike ter Maat Libertarian	Ted Gerrard U.S. Taxpayers	Prosecuting Attorney Vote for not more than 1	
Randall Terry Stephen E. Broden	Christine C. Schwartz	Eli Savit Democrat	Judge of Court of Appeals 3rd District
U.S. Taxpayers	U.S. Taxpayers  Mary Anne Hering  Working Class		Incumbent Position  Vote for not more than 2
Jill Stein Rudolph Ware	Working Class	Sheriff	Philip P. Mariani
Green Robert F. Kennedy Jr.		Vote for not more than 1 Alyshia M. Dyer	Judge of Court of Appeals
Nicole Shanahan Natural Law	<b></b>	Democrat	Christopher P. Yates Judge of Court of
Joseph Kishore Jerry White	Regent of the	<b></b>	Appeals
Jerry White	University of Michigan Vote for not more than 2	Clerk and Register of	<b></b>
Melina Abdullah	Denise Ilitch Democrat	Deeds Vote for not more than 1	<b>-</b>
<b></b>	Shauna Ryder Diggs	Lawrence Kestenbaum	Judge of Circuit Court
Congressional	Carl Meyers	Democrat Samantha Strayer	22nd District Incumbent Position
United States Senator Vote for not more than 1	Republican Sevag Vartanian	Republican	Vote for not more than 1  Carol Kuhnke
Elissa Slotkin Democrat	Republican Andrew Chadderdon	<b></b>	Judge of Circuit Court
Mike Rogers	Libertarian	Treasurer	
Republican Joseph Solis-Mullen	Donna M. Oetman U.S. Taxpayers	Vote for not more than 1	Judge of Circuit Court
Libertarian  Dave Stein		Latitia Lamelle Sharp Democrat	22nd District Non-Incumbent Position
U.S. Taxpayers  Douglas P. Marsh	<b> </b>	Robert F. Zimmerman	Vote for not more than 1  Jinan Hamood
Green	Trustee of	Republican	Jeffrey Worosz
Doug Dern Natural Law	Michigan State University	<b></b>	
	Vote for not more than 2  Rebecca Bahar-Cook	Water Resources	Judge of Probate Court
Representative in Congress	Democrat Thomas	Commissioner  Vote for not more than 1	Incumbent Position  Vote for not more than 1
6th District Vote for not more than 1	Stallworth III	Gretchen D. Driskell Democrat	Darlene A. O'Brien
Debbie Dingell	Democrat  Mike Balow	Lisa Gubaci-Root	Judge of Probate Court
Democrat Heather Smiley	Republican  Julie Maday		
Republican Bill Krebaum	Republican Grant T. Baker		Judge District Court 15th District
Libertarian Clyde K. Shabazz	Libertarian	County Commissioner 8th District	Vote for not more than 1
Clyde K. Shabazz	Janet M. Sanger U.S. Taxpayers	Vote for not more than 1  Yousef Rabhi	Tamara Garwood  S. Kerene Moore
	John Paul Sanger U.S. Taxpayers	Democrat  Leslie Kay Shannon	
	John Anthony La Pietra	Republican	
	Green	<b>—</b>	
	<b>—</b>		






### Verify Tabulator Serial & Seal Number

Compare the serial and seal number on the tabulator against the numbers recorded on the cover of the poll book;

- The Serial Number is found on the lid of the tabulator;
- The Seal Number is located on the red seal that secures the flash drive;
- **DO NOT** cut the seal off until the close of polls.





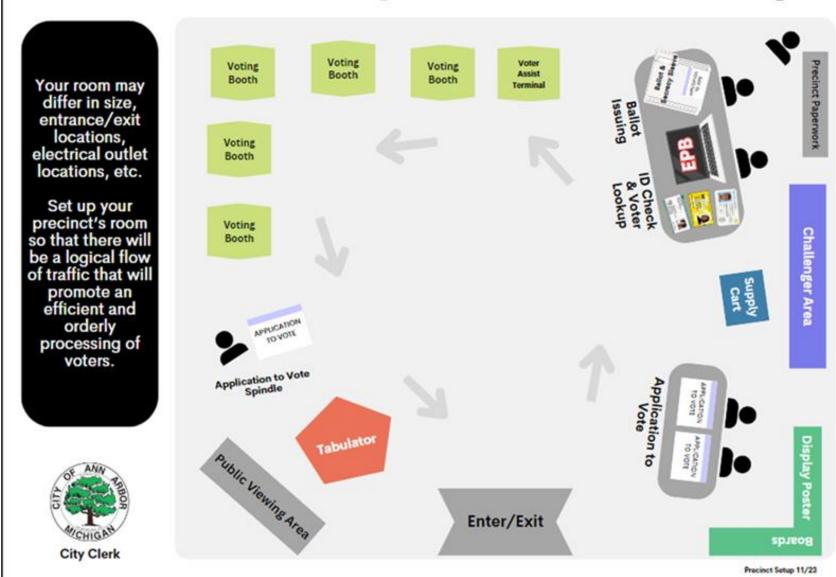


#### Verify the Serial Number and Seal Number of the Verity Touch Writer Voter Assist Terminal (VAT)


- Compare the serial number and seal number of the VAT against the numbers recorded on the poll book cover.
- The Serial Number is found on the lid of the VAT.
- The Seal Number is located on the red seal that secures flash drive.
- **DO NOT** cut the seal off until the close of polls.
- If your serial number or seal numbers do not match on either the Tabulator or VAT, contact the Clerk's Office Immediately.

#### Sample Precinct Lay Out


#### **Election Day Precinct Setup**





#### Set-Up Voting Booths











### Opening the Tabulator and Voter Assist Terminal (VAT)

# Application to Vote, Checking Voter's Name and Photo ID

- Every voter must complete an "Application to Vote" and present a valid Photo ID or sign an affidavit that they do not have Photo ID before being issued a ballot.
- Acceptable Photo ID must be current\* and include:
  - Michigan Driver's License of Personal ID\* (\*can be expired)
  - Driver's License or Personal Identification card from any State
  - Federal or State government-issued ID
  - U.S. Passport or Passport card
  - Photo Identification from high school, college or university
  - Military ID card
  - ► Tribal ID card.







## Prop-2 New Acceptable Identification

ID Cards issued by county or local governments can be used as voter photo identification. This includes Concealed Pistol Licenses.



Faculty and staff can now use their M-Card as an acceptable form of photo identification.

#### **ELECTION DAY**

#### **Application to Vote - Poll List**

Picture Identification Requirement:
All Michigan voters must show a Michigan driver's license, a
Michigan personal identification card or some other acceptable form of picture identification before voting. A voter who is unable to show picture identification can vote after signing an affidavit attesting that the voter is not in possession of picture identification.

Election Date		
	Precinct	

ELECTION INSPECTOR COMPLETES
☐ ABSENT VOTER BALLOT SURRENDERED ☐ ABSENT VOTER BALLOT VOTED Absent Ballot No. ☐ Verified
Ballot Style
Ballot No.
Voter No. (POLL BOOK)
ELECTION INSPECTOR INITIALS >
☐ ID AFFIDAVIT ON REVERSE COMPLETED

PRINT NAME:	/ / DATE OF BIRTH
RESIDENCE ADDRESS:	DATE OF BIRTH
I certify that I am a United States citizen and a registered a	and qualified elector in this precinct,
I certify that I am a United States citizen and a registered a and hereby make application to vote at this election.	and qualified elector in this precinct,
I certify that I am a United States citizen and a registered a and hereby make application to vote at this election.  SIGN HERE	and qualified elector in this precinct,

#### AFFIDAVIT OF VOTER NOT IN POSSESSION OF PICTURE IDENTIFICATION

I, hereby affirm that I am			
(Print Name) not in possession of a driver's license, a state-issued personal identification card or any other acceptable form of picture identification and wish to vote.			
By signing this affidavit, I swear/affirm that the statements made above are true.			
SIGNATURE X			
Penalty: Making a false statement in this affidavit is perjury, punishable by a fine up to \$1,000.00 or imprisonment for up to 5 years, or both.			
To be completed by Election Inspector			
Sworn and subscribed to before me this day of,,,,,			
r certify that the elector named above has completed the above allidavit in my presence.			

#### Voters Who Have Moved

#### Within the jurisdiction

- Eligible to vote at old precinct complete Election Day Change of Address
- If voter wishes to vote at new precinct register to vote at City Hall with residency verification

#### To a new jurisdiction

- Less than 60 days before the election:
  - Eligible to vote at old precinct complete Authorization to Transfer Voter Registration
  - If voter wishes to vote at new precinct register with local clerk with residency verification
- More than 60 days before the election:
  - Vote at new precinct register with local clerk with residency verification

#### Election Day Change of Address/Authorization to Transfer Voter Registration for use by voters that are listed in the ePollbook with an address change

Michigan driver license/state personal ID #		
□ I do not have a Michigan driver license/state perso	nal ID # or it is not in my po	ossession
☐ I have moved within the same city or township, ple☐ I have moved to a new city or township within the form to the new clerk.		d this
personal information *required information	n	
last name* first*	middle	suffix
date of birth*		
	MI	
new address – house number & street name* apt/lot #	city*	zip
( )		
phone email		
authorization		
By signing below, I authorize the transfer of my voter regist above. I understand that this address may be in a new juris voter registration card confirming the transaction.		
X		
signature		date

**NOTE:** Voters who moved outside of the jurisdiction more than 60 days prior to the election should be directed to their new clerk to register on Election Day.

Election Inspector: Place this form in the Local Clerk Envelope.

#### Election Day Change of Address/ Authorization to Transfer Voter Registration

- Provided in precinct kit supplies as ½ sheet pad
- Intended to be forwarded to voter's new clerk versus cancellation
- Place in "Return to Local Clerk" Envelope when complete

#### Voters Who Have Moved - Form

# Working at the EPB

- Duties of inspector at the EPB:
  - Compare the information on the "Application to Vote" to EPB.
  - Verify resemblance of voter and name to photo ID.
  - Check voter status in EPB.
  - Issue voter ballot in EPB.
  - ► Tell Inspector at Ballots the Voter # and Ballot #.

- Duties of inspector at ballots:
  - Record Voter # and Ballot # on "Application to Vote."
  - Verify Ballot # is the next available ballot (look at the ballot stub).
  - Issue voter ballot in secrecy sleeve.
  - Provide voter with brief verbal instructions on marking ballot.

Helpful Hint: Pre-fill the ballot secrecy sleeves with ballots in groups of 10-15 to ensure a voter isn't accidently issued two ballots. After ballots are placed into secrecy sleeves, go back and recount the ballots, paying close attention to the ballot numbers on stubs.

Status Flags Pg. 99

# What if a voter spoils their ballot?

- 1) Never look at a voted ballot.
- 2) Ask voter to put ballot in the secrecy sleeve.
- 3) Expose only enough of the ballot to write "SPOILED" on the top of ballot.
- 4) Remove ballot stub if it has not been removed yet.
- 5) Have voter place the spoiled ballot in the SPOILED BALLOT envelope.
- 6) Spoil the ballot in the EPB.
- 7) Record new ballot number on the *Application to Vote*.
- 8) Give voter the new ballot in the secrecy sleeve and place the *Application to Vote* in the front pouch.



## Returning and Tabulating Absentee Ballots at the Precinct

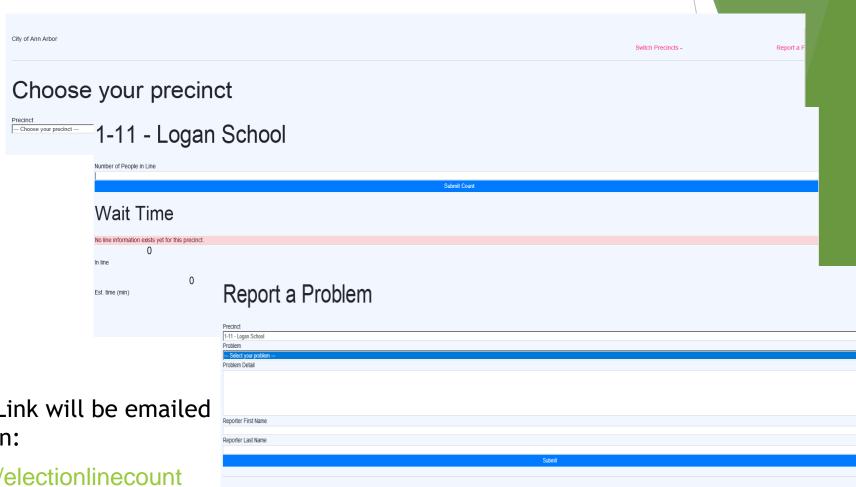
- Voters may now bring their AV ballot to their polling location for tabulation.
- Voter should bring the ballot in a secrecy sleeve or have a new secrecy provided to them if they do not have one.
- The voter will complete a precinct application to vote.
- ► Their photo identification along with the ballot number will be verified with what is recorded in the EPB.
  - If the ballot number does not match, the ballot is missing a stub, or if the stub is detached, the voter must surrender the ballot and be given a new ballot. Contact our office for guidance.
- Voter can be directed to a voting booth to mark their ballot (if needed), then the ballot is tabulated as normal.

#### Ballot "Selfie" Law



- Voters are now permitted to take a photo of their voted ballot in the voting booth.
- The voter <u>cannot</u> appear in the photo along with their ballot.
- The photo cannot be shared until outside the 100' no campaigning buffer.
- Does not affect other prohibitions on photography in voting location.
- We have "Selfie" stations available in each precinct. Set up the selfie station in the hallway leading to the precinct room away from the voting area. These stations allow voters to take a selfie photo before or after voting without their ballots.

#### Line Tracker Website



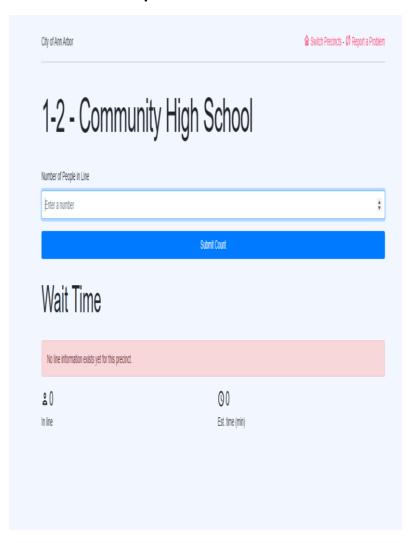
Please call 734.794.6149 for high priority issues

Election Inspector Use - Link will be emailed the night prior to election:

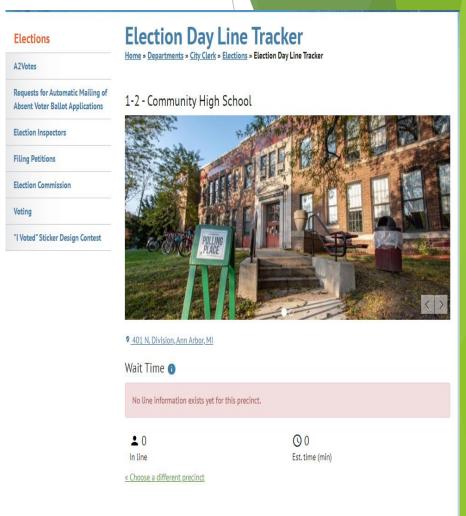
https://www2.a2gov.org/electionlinecount

#### Line Tracker Website

#### **Election Inspector Use:**



#### Voter Use:



#### Prop 3 - Voter Registration Changes

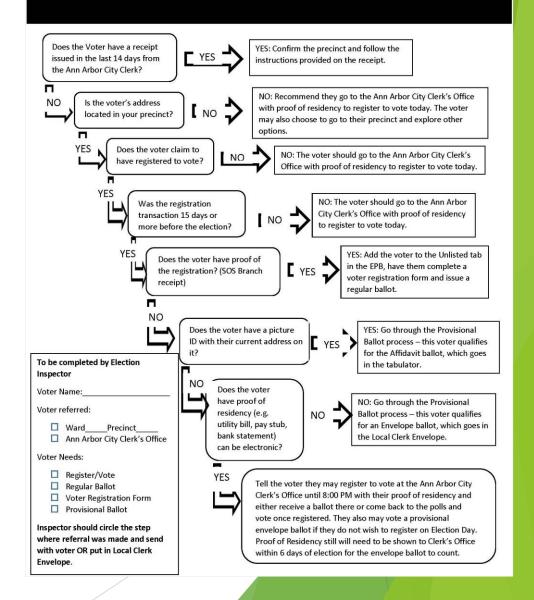
- A voter who wishes to register to vote and obtain a ballot may do so until 8:00 PM on Election Day:
  - Send to City Clerk Office or one of our satellite offices to register
    - Must have proof of residency Michigan Driver License or Personal Identification Card listing current address, utility bill, pay stub, bank statement, government form/letter - These documents can be shown to the Clerk's Office electronically.
  - Voter will have the option to vote a ballot at the Election Day Vote Location OR
  - May return to the polls and vote in precinct, will be issued a receipt from the Clerk's Office telling you what ballot type to issue:
    - ► Regular Ballot
    - ► Challenged Ballot

#### Prop 3 - Flow Chart

#### Use this Handout if:


- Voter is not found on Precinct List.
- Voter is not found listed in "Other".
- All possible variations of names have been tried.
- When in doubt call the Clerk's Office.

#### Election Inspector Flow Chart for a Voter Not Listed in E-Pollbook



#### Casting Ballots at Tabulator

- After the voter marks their ballot, they bring the ballot in the ballot secrecy sleeve and the application to vote to the election inspector stationed at the tabulator.
- The inspector compares the ballot stub with the application to vote to ensure they match.
- The inspector removes the stub and retains it until the end of the night. Do Not remove the ballot from the secrecy sleeve.
- Place the application to vote face up on the spindle.
- Remain at least 10 feet away while the voter inserts ballot into tabulator.



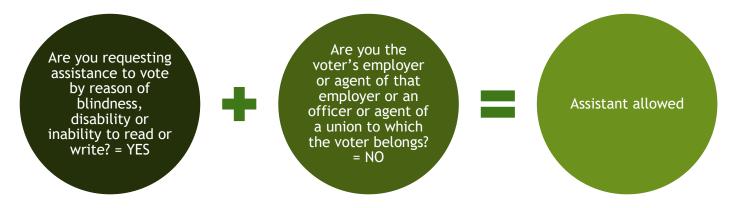
#### Tabulator Rejects a Ballot

- The tabulator will reject a ballot for three reasons:
  - Over Voted Ballot more votes than the number to vote for in the office or proposal section detected.
  - Blank Ballot no votes detected on the ballot.
  - Blank Page no votes detected on a single side of the ballot.
- The Clerk's Office has provided scripts for assisting voters with errors.



#### Assisting Voters on Election Day

Any individual brought by voter to assist:



#### Voter Assist Terminal (VAT):

- Allows ballot secrecy and independent assistance in marking ballot.
- Guide voter to Voter Assist Terminal (VAT).
- Explain Voter Assist Terminal (VAT) is a ballot marker, not a tabulator.
- Voter takes ballot to tabulator when finished.

#### Precinct Worker Assistance:

 If voter prefers personal assistance, two inspectors with different political affiliation shall assist.

#### Campaigning



100 Foot Rule (From Building Entrance)

Individuals cannot post, display, or distribute any election related materials.



Election Inspectors' Authority

No clothing or accessories with election information. Slate cards to help voters must be concealed and not left behind, be mindful of the trash cans.



Check the floor and voting booths frequently for campaign material.



Vehicles bearing campaign info can be parked inside the 100' buffer but only while the driver and passengers are voting.



Exit pollsters may survey voters after, they have voted, can not question voters as they enter the precinct;

#### **Exit Polling**



No closer than 20 feet from the entrance to the building;



May not enter the building.

#### **Poll Watchers**

- Anyone may be a "poll watcher" present in the polling location to observe, except for a candidate on the ballot;
- Poll watchers are required to remain in the "Public Area" of the precinct and cannot sit behind election inspectors;
- May only view the Electronic Poll Book at the discretion of the Precinct Chairperson. This must be done at times when doing so would not be disruptive to the operation of the precinct;
- Photography in the precinct is limited to:
  - Credentialed members of the press from the "Public Area"
  - Voters taking a photo of their voted ballot in the voting booth.

#### Challengers

- Must be appointed by a Political Party or Interest Group;
- Will be carrying credentials (Sample Credentials will be in Zippered Notebook;
- No more than two per political party or organization can be present in a precinct with one individual actively challenging;
- Must work directly with the chairperson or their designee;
- Challengers have the ability to:
  - Challenge the Election Inspectors compliance with Election Law
  - Challenge a voters qualification to vote prior to the person receiving a ballot, only if the challengers has a good reason to believe the voter is:
    - Has not resided in Ann Arbor at least 30 days;
    - ▶ Not a Citizen of the United States;
    - Not Registered to vote in the Precinct;
    - ▶ Under the Age of 18.

# Election Inspectors Responsibility to Challengers



Provide them with enough space to work, including behind the processing table;



Allow for the examination of voting equipment;

They are not allowed to touch the equipment.



Administer the oath to any voter that is challenged;



Prepare Challenged Ballots;



Record in the Paper Poll Book the result of each challenge;

#### Preparing a Challenged Ballot



- The Election Inspector next to the EPB Inspector writes the ballot number located on the ballot stub on the back of the ballot in pencil;
- Cover the ballot number with a piece of white Post-It tape located in supply box;
- Voter tabulates their ballot as normal.

#### Closing the Polls

At 8:00 PM you must announce that the polls are now closed.

Anyone in line at that moment is permitted to vote.

Helpful Hint: At 8:00 PM issue an application to vote to all eligible voters in line.

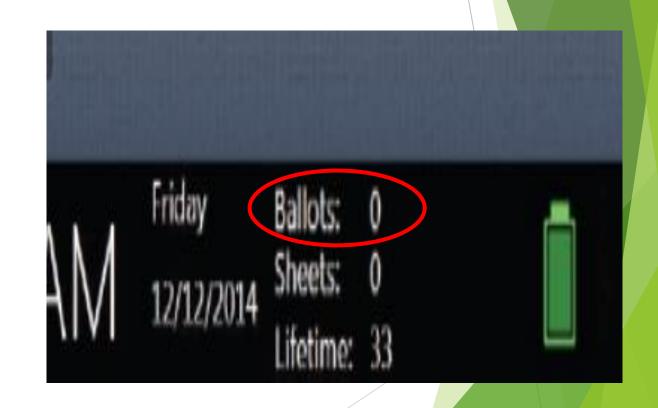
Once the last voter has tabulated their ballot, you can begin the process of closing the polls.

Do not begin breaking down items in the precinct until the last voter has tabulated their ballot.

Reminder to keep the doors to the polling location unlocked during the entire closing.

#### Verify the Tabulator Count


- After all the ballots have been processed, including any from the auxiliary compartment, confirm the tabulator shows the correct number of ballots processed.
- ➤ To determine the total, take the number of "in-person" voters from the EPB and subtract the number of provisional envelope ballots. This number should match the number displayed on the tabulator.
- Make a note of this number as you will need it when completing the Ballot Summary Report.
- If the numbers do not match, call the City Clerk's Office Immediately.



# Closing the Tabulator and Voter Assist Terminal (VAT)

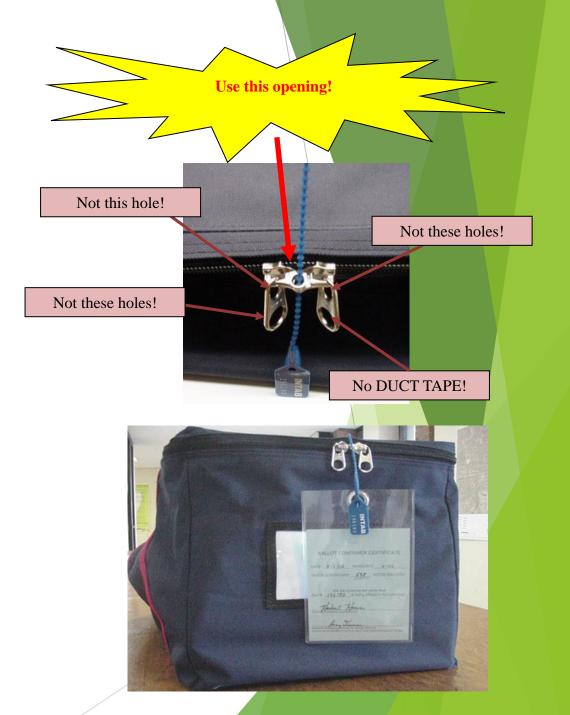
# Depositing of Ballots at the End of the Night

- All unused ballots can be placed into a one blue vinyl ballot container to be sealed with the certificate labeled "Unvoted Ballots".
- Place all voted ballots into one blue vinyl ballot container to be sealed with the certificate labeled "Voted Ballots".
- Using red paper seals, seal the following envelopes if used and place in blue vinyl ballot container labeled "Voted Ballots":
  - Spoiled or Defective Ballot Envelope
  - Original Ballot Envelope
  - Surrendered AV Ballot Envelope
  - VAT Ballot Envelope
- The only ballots not to be sealed in the ballot bag are provisional ballots, which need to be return to the Receiving Board separately.



#### Sealing the Ballot Containers

- In the front pocket of the zippered notebook, you will find two plastic sleeves, one containing a blue card for your voted ballots and two plastic pull tight seals, and one containing a white card for your unvoted ballots and two pull tight seals. You only need one set of seals; the second is in case of emergency.
- Complete both cards with:
  - ► The Seal Number that will be used to seal the bag.
  - A signature from a Republican and Democrat who sealed the bag.
- The Blue Card will need to indicate the number of voted ballots sealed inside.
- Place the cards back into their pouches and seal using one blue pull tight seal per bag.



	Statement of Voles - CLIP or ATTACH Indulator Tape to this Page	
	JURISDICTION	PREONCT #:
1	1 ELECTION INSPECTORS' C	OMPLETION CERTIFICATE
	✓ After the Polls closed, we complete	d the following:
	Recorded the number of ballets tabulated according to the	
	Sealed all provisional envelope ballots for delivery to the	Clerk, and recorded the number as:
	Recorded the number of voters according to the List of V	Anters (Including AV List if used) as:
		il envelope ballots equals the number of voters and that Voters and Applications to Vote. If they do not agree and a narks Section. Yes N/A
	Completed and balanced the Ballot Summary Report. If discrepancy exists, a notation was made in the Remarks	
	Recorded all formal challenges made in the precinct, if a	iny, on the Challenged Page.
	Tabulated all valid absent voter ballots (if processed in the	ne precinct).
	Duplicated and tabulated ballots requiring duplication, if	any.
	Tallied all valid write-in votes, if any, and recorded the to	tals on the Write-In Statement of Votes.
	Attached a signed tabulator total tape to all three copies	of this same
1		or the page.
	2 SEAL VERIFICATION WE, the undersigned members of the Board of Elect	tion inspectors, certify that all used and unused ballot hall ballot envelopes, but not the provisional ballot storag No. If ballot container requires two (2) sea
	WE, the undersigned members of the Board of Elect water assist terminal (VAT) ballots. Spalled and Origin envelope, were properly scaled into an approved Ballot Storage Container by affixing scal(s): No.  WE, further certify that the Tabulator and/or EP8 Memory	tion inspectors, certify that all used and unused ballot hall ballot envelopes, but not the provisional ballot storag No. If ballot container requires two (2) sea
	WE, the undersigned members of the Board of Elect voter assist terminal (VAT) ballots, Spoiled and Origin envelope, were properly scaled into an approved Ballot Storage Container by affixing scal(s):  WE, further certify that the Tabulator and/or EP8 Memory approved Transfer Container by affixing scal:  No.	tion Inspectors, certify that all used and unused ballot hall ballot envelopes, but not the provisional ballot storage No. If ballot container requires two (2) seally Device(s), if removed, were properly sealed into an
	SEAL VERIFICATION  WE, the undersigned members of the Board of Elect voter assist terminal (VAT) ballots, Spoiled and Origin envelope, were properly scaled into an approved Ballot Storage Container by affixing scal(s):  WE, further certify that the Tabulator and/or EPB Memory approved Transfer Container by affixing scal:  No.  X Signature of Election Impector who scaled vertice the Ballot Storage Container and the Transfer Container.  3 SIGNATURES OF ALL PERSONS PRESENT AT THE CLO	tion inspectors, certify that all used and unused ballot all ballot envelopes, but not the provisional ballot storaging No.  If ballot container requires two (2) seally Device(s), if removed, were properly sealed into an
	SEAL VERIFICATION  WE, the undersigned members of the Board of Elect voter assist terminal (VAT) ballots, Spoiled and Origin envelope, were properly sealed into an approved Ballot Storage Container by affixing seal(s):  WE, further certify that the Tabulator and/or EPB Memory approved Transfer Container by affixing seal:  No.  X DEMOCRA AT CONTAINER CONTAINER OF STATE CONTAINER AND THE	tion inspectors, certify that all used and unused ballot hall ballot envelopes, but not the provisional ballot storage No.  If ballot container requires two (2) sea by Device(s), if removed, were properly sealed into an Sealed and the frameter Container and the frameter Container.  SECIF POLLS & CERTIFYING COMPLETON CERTIFICATION in irreprector Act before the polits closed.  Signature
	SEAL VERIFICATION  WE, the undersigned members of the Board of Elect voter assist terminal (VAT) ballots, Spoiled and Origin envelope, were properly sealed into an approved Ballot Storage Container by affiding seal(s):  WE, further certify that the Tabulator and/or EPB Memory approved Transfer Container by affiding seal:  No.  X DEMOCRA AND SPECIAL Storage Container and the Transfer Container.  Signature of Election Impector who sealed vertiled the Ballut Storage Container and the Transfer Container.  3 SIGNATURES OF ALL PERSONS PRESENT AT THE CLO	tion Inspectors, certify that all used and unused ballot all ballot envelopes, but not the provisional ballot storage No.  If ballot container requires two (2) sea y Device(s), if removed, were properly sealed into an Signature of Election inspector who sealed/verified the Ballet Storag Container and the Transfer Container.  OSEIGE POLLS & CERTIFYING COMPLETION CERTIFICATE in inspector left before the polits closed.
	SEAL VERIFICATION  WE, the undersigned members of the Board of Elect voter assist terminal (VAT) ballots, Spoiled and Origin envelope, were properly sealed into an approved Ballot Storage Container by affixing seal(s):  WE, further certify that the Tabulator and/or EPB Memory approved Transfer Container by affixing seal:  No.  X DEMOCRA AT CONTAINER CONTAINER OF STATE CONTAINER AND THE	tion inspectors, certify that all used and unused ballot hall ballot envelopes, but not the provisional ballot storage No.  If ballot container requires two (2) sea by Device(s), if removed, were properly sealed into an Sealed and the frameter Container and the frameter Container.  SECIF POLLS & CERTIFYING COMPLETON CERTIFICATION in irreprector Act before the polits closed.  Signature
	SEAL VERIFICATION  WE, the undersigned members of the Board of Elect voter assist terminal (VAT) ballots, Spoiled and Origin envelope, were properly scaled into an approved Ballot Storage Container by affixing scal(s):  WE, further certify that the Tabulator and/or EP8 Memory approved Transfer Container by affixing scal:  No.  X Sepreture of Electron Impector who besited vertical the Ballot Storage Container and the Transfer Conference.  3 SIGNATURES OF ALL PERSONS PRESENT AT THE CLAMBRE a note on the Remarks page if a Signature  There #	tion inspectors, certify that all used and unused ballots all ballot envelopes, but not the provisional ballot storage No.  If ballot container requires two (2) seally Device(s), if removed, were properly sealed into an   X  Bignature of Election inspector who sealed/verified the Ballot Storage Container and the thansler Container.  OSE(OF POLLS & CERTIFYING COMPLETION CERTIFICATION in inspector field before the polits closed.  Signature  7. X
	SEAL VERIFICATION  WE, the undersigned members of the Board of Elect voter assist terminal (VAT) ballots, Spoiled and Origin envelope, were properly scaled into an approved Ballot Storage Container by affixing scal(s):  WE, further certify that the Tabulator and/or EP8 Memory approved Transfer Container by affixing scal:  No.  X Sepreture of Electron Impector who besited vertical the Ballot Storage Container and the Transfer Conference.  3 SIGNATURES OF ALL PERSONS PRESENT AT THE CLAMBRE a note on the Remarks page if a Signature  There #	tion inspectors, certify that all used and unused ballot hall ballot envelopes, but not the provisional ballot storage No.  If ballot container requires two (2) seal of ballot container and the Transfer Container.  SECOF POLLS & CERTIFYING COMPLETION CERTIFICATE in irreprector Act to before the polits chosed.  Signature Phone #
	SEAL VERIFICATION  WE, the undersigned members of the Board of Elect voter assist terminal (VAT) ballots, Spoiled and Origin envelope, were properly scaled into an approved Ballot Storage Container by affixing scal(s):  WE, further certify that the Tabulator and/or EP8 Memory approved Transfer Container by affixing scal:  No.  X Sepreture of Electron Impector who besited vertical the Ballot Storage Container and the Transfer Conference.  3 SIGNATURES OF ALL PERSONS PRESENT AT THE CLAMBRE a note on the Remarks page if a Signature  There #	ion inspectors, certify that all used and unused ballot all ballot envelopes, but not the provisional ballot storage No.  If ballot container requires two (2) seasy Device(s), if removed, were properly sealed into an all ballot storage of Election inspector who sealed/verified the Ballot Storage Container and the Transfer Container.  OSE/OF POLUS & CERTIFYING COMPLETION CERTIFICATE in Inspector Auft before the politic closed.  Signature  7. X  8. X  9. X

# Certificate of Election Inspectors

- In the paper poll book complete the "Certificate of Election Inspectors" form in ink.
- Insert the number of voters according to tabulator on the top line.
- Insert the number of voters according to the EPB List of Voters on the third line.
- Any difference between these two lines should be envelope ballots or ballots which were rejected and not reissued to the voter.
- Check off the pink shaded boxes as you complete each task.
- Record the seal numbers from the ballot bags and the memory card transfer container.
- All inspectors present sign the certificate.
- The Republican and Democratic inspectors who seal the ballot bags will sign this page in two locations!

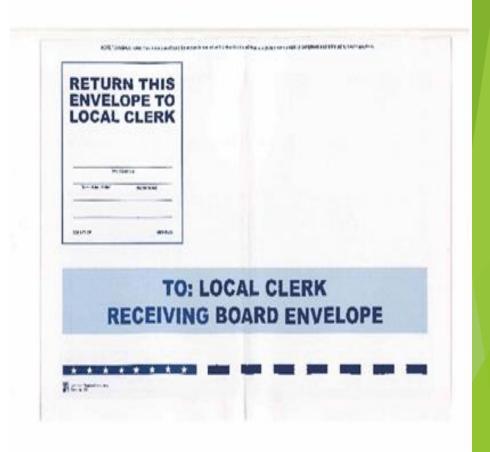
PG. 88-89

#### To Local Clerk Receiving Board Envelope

Place the following items in the return to Local Clerk Receiving Board Envelope:

- 1) Poll Book (do not detach any forms)
- Zero tapes with 3 totals tapes attached signed by all inspectors (do not cut any of the tapes)
- 3) Write-In Report Tape
- 4) "Opening" Check-Off List
- 5) Problem Sheets
- 6) Notes to Jackie, Kristen; & Steve
- 7) Precinct Reconciliation Form
- 8) Completed Voter Registration Applications

- 9) Completed Provisional
  Ballot Form and Ballot
  Security Envelope for
  voters who were issued
  either provisional
  envelope or affidavit
  ballots stored inside a
  Provisional Ballot
  Storage Envelope
- 10) Completed Election Inspector Flow Chart for a Voter Not Listed in E-Pollbook
- 11) Completed Applications to Vote on spindle (s)
- 12) Completed Time Sheets
- 13) Completed "Closing" Check-Off Lists.



# Delivering Documents

- One Democratic and One Republican election inspector (not necessarily including the Chairperson) shall deliver the following documents to Election HQ (3021 Miller Rd):
  - Sealed To Local Clerk Receiving Board Envelope
  - Zippered Notebook with keys to tabulator and room/building
  - Sealed small blue vinyl pouch containing flash drives from EPB, Tabulator and VAT
  - Sealed "Voted Ballots" blue vinyl canvas Ballot Bag(s)
  - EPB Laptop(s)

