CITY OF ANN ARBOR INVITATION TO BID



SPRINGWATER SUBDIVISION IMPROVEMENTS PROJECT PHASE II - ITB No. 4426

Proposal Due Date: Thursday April 14, 2016 On or Before 2:00 P.M. (Local Time)

Public Services Area/Project Management Services Unit

Issued By:

City of Ann Arbor Procurement Unit 301 E. Huron Street Ann Arbor, MI 48104

2015 Construction Rev 2

TABLE OF CONTENTS

TABLE OF CONTENTS.	TC-1
NOTICE OF PRE-BID CONFERENCE	NP-1
INSTRUCTIONS TO BIDDERS.	IB-1 to 5
INVITATION TO BID	ITB-1 to 3
BID FORMS	BF-1 to 11
CONTRACT	C-1_to 3
BOND FORMS	.B-1 to 2
GENERAL CONDITIONS	GC-1 to 19
STANDARD SPECIFICATIONS	SS-1
DETAILED SPECIFICATION	DS-1 to 104

	Project Schedule	DS-1
	Maintenance of Traffic	DS-3
201	General Conditions	DS-5
202	Digital Audio Visual Coverage	DS-7
203	Minor Traffic Devices	DS-9
204	Clean-up and Restoration, Special	DS-13
205	"No Parking" Signs	DS-15
N/A	Additional Detailed Specifications	DS-16
210	Storm Sewer Bulkhead and Abandonment	DS-48
211	Remove Sanitary Sewer Lead	DS-49
212	10 inch Drop Connection, Internal	DS-50
215	Special Manhole with Vortex Valve	DS-51
216	Flexible Pipe Couplings	DS-52
220	Water Main Pipe Abandonment, Modified	DS-53
221	Fire Hydrant Assembly Abandonment	DS-53
222	6 inch Temporary Water Main Line Stop	DS-55
222	8 inch Temporary Water Main Line Stop	DS-55
225	6 inch Wrapped Underdrain	DS-60
226	Machine Grading, Modified	DS-62
227	Subgrade Undercutting - Type II	DS-64
230	HMA Pavement Leveling/Top – LVSP	DS-65
240	Concrete Curb or Curb and Gutter – All Types	DS-68
241	Concrete Curb or Curb and Gutter – All Types (High Early)	DS-68
242	4 Inch Concrete Sidewalk	DS-68
243	6-Inch Concrete Sidewalk Ramp	DS-68
244	6-Inch Concrete Drive - High Early	DS-68
245	Detectable Warning, Cast In Place	DS-72
250	Sand Subbase Course, Class II - C.I.P.	DS-74
251	Aggregate Surface Course, 8 inch	DS-74
252	Aggregate Base Course, 21AA - C.I.P.	DS-74
260	Remove HMA Pavement	DS-76
261	Remove Concrete Curb & Gutter-Any Type	DS-77
262	Remove Concrete Sidewalk, Ramp & Drives	DS-77
272	Plastic Drum - Lighted, Furnish & Operate	DS-79
273	Type III Lighted Barricade, Furnish & Operate	DS-79

2015 Construction Rev 2

Temporary Type B Signs	DS-79
Solar Powered Arrow Board, Furnish & Operate	DS-79
Lighted, High Intensity, Channelizing Device, 42 inch Furnish & Operate	DS-79
Sand Filter (standard depth with ADS SC-310 storm chamber)	DS-81
Sand Filter Catchbasin Structure and Grate	DS-81
Sand Filter Overflow Structure	DS-81
Sand Filter Turf Hydroseeding	DS-88
Native Seeding mixture, Complete	DS-90
Temporary Erosion Control Seeding Mixture AR, Complete	DS-90
Sand Filter Rain Garden Planting, Site Preparation, Max. \$3,000.00	DS-93
Erosion Control, Sand bags	DS-95
Landscape Maintenance and Warranty, 1st Year	DS-96
Topsoil Surface, 4 inch	DS-103
Hydroseeding	DS-103
	Solar Powered Arrow Board, Furnish & Operate Lighted, High Intensity, Channelizing Device, 42 inch Furnish & Operate Sand Filter (standard depth with ADS SC-310 storm chamber) Sand Filter Catchbasin Structure and Grate Sand Filter Overflow Structure Sand Filter Turf Hydroseeding Native Seeding mixture, Complete Temporary Erosion Control Seeding Mixture AR, Complete Sand Filter Rain Garden Planting, Site Preparation, Max. \$3,000.00 Erosion Control, Sand bags Landscape Maintenance and Warranty, 1st Year Topsoil Surface, 4 inch

APPENDIX A: Required Standard Contract Language: Clean Water and	l Drinking
Water State Revolving Fund	APDX-1
APPENDIX B: Soil Borings	APDX-2

ATTACHMENTS

City of Ann Arbor Prevailing Wage Declaration Form City of Ann Arbor Living Wage Forms City of Ann Arbor Vendor Conflict of Interest Disclosure Form City of Ann Arbor Non-Discrimination Ordinance Notice and Declaration Form

NOTICE OF PRE-BID CONFERENCE

A pre-bid conference for this project will be held on **Thursday, March 24, 2016 at 10:30 a.m.** in the Basement Conference Room, City Hall, located at, 301 E. Huron Street, Ann Arbor, Michigan 48104.

Attendance at this conference is highly recommended. Administrative and technical questions regarding this project will be answered at this time. The pre-bid conference is for information only. Any answers furnished will not be official until verified in writing by the Financial Service Area, Procurement Unit. Answers that change or substantially clarify the bid will be affirmed in an addendum.

INSTRUCTIONS TO BIDDERS

General

Work to be done under this Contract is generally described through the detailed specifications and must be completed fully in accordance with the contract documents. All work to be done under this Contract is located in or near the City of Ann Arbor.

Any Bid which does not conform fully to these instructions may be rejected.

Preparation of Bids

Bids should be prepared providing a straight-forward, concise description of the Bidder's ability to meet the requirements of the ITB. Bids shall be written in ink or typewritten. No erasures are permitted. Mistakes may be crossed out and corrected and must be initialed and dated in ink by the person signing the Bid.

Bids must be submitted on the "Bid Forms" provided with each blank properly filled in. If forms are not fully completed it may disqualify the bid. No alternative bid will be considered unless alternative bids are specifically requested. If alternatives are requested, any deviation from the specification must be fully described, in detail on the "Alternate" section of Bid form.

Each person signing the Bid certifies that he/she is the person in the Bidder's firm/organization responsible for the decision as to the fees being offered in the Bid and has not and will not participated in any action contrary to the terms of this provision.

Questions or Clarification on ITB Specifications

All questions regarding this ITB shall be submitted via email. Emailed questions and inquires will be accepted from any and all prospective Bidders in accordance with the terms and conditions of the ITB.

All questions shall be due on or before **Wednesday**, **March 30**, **2016 by 5:00p.m.** and should be addressed as follows:

Specification/Scope of Work questions emailed to Anne Warrow at awarrow@a2gov.org Bid Process and Compliance questions emailed to Colin Spencer at cspencer@a2gov.org

Any error, omissions or discrepancies in the specification discovered by a prospective contractor and/or service provider shall be brought to the attention of **Anne Warrow** at **awarrow@a2gov.org** after discovery as possible. Further, the contractor and/or service provide shall not be allowed to take advantage of errors, omissions or discrepancies in the specifications.

Addenda

If it becomes necessary to revise any part of the ITB, notice of the Addendum will be posted to Michigan Inter-governmental Trade Network (MITN) www.mitn.info and/or City of Ann Arbor web site www.A2gov.org for all parties to download.

Each Bidder must in its Bid, to avoid any miscommunications, acknowledge all addenda which it has received, but the failure of a Bidder to receive, or acknowledge receipt of; any addenda shall not relieve the Bidder of the responsibility for complying with the terms thereof.

The City will not be bound by oral responses to inquiries or written responses other than written addenda.

Bid Submission

All Bids are due and must be delivered to the City of Ann Arbor Procurement Unit on or before **Thursday, April 14, 2016 by 2:00 p.m. EST.** Bids submitted late or via oral, telephonic, telegraphic, electronic mail or facsimile **will not** be considered or accepted.

Each Bidder must submit one (1) original Bid and **one (1)** Bid copies in a sealed envelope clearly marked: **ITB No. 4426 Springwater Subdivision Improvements Project – Phase II.**

Bids must be addressed and delivered to:

City of Ann Arbor Procurement Unit, c/o Customer Services, 1st Floor 301 East Huron Street P.O. Box 8647 Ann Arbor, MI 48107

All Bids received on or before the Due Date will be publicly opened and recorded immediately. No immediate decisions are rendered.

The following forms provided within this ITB Document must be included in submitted bids.

- City of Ann Arbor Prevailing Wage Declaration of Compliance
- City of Ann Arbor Living Wage Ordinance Declaration of Compliance
- Vendor Conflict of Interest Disclosure Form
- City of Ann Arbor Non-Discrimination Ordinance Declaration of Compliance

Bids that fail to provide these completed forms listed above upon bid opening will be rejected as non-responsive and will not be considered for award.

Hand delivered bids will be date/time stamped/signed by the Procurement Unit at the address above in order to be considered. Normal business hours are 9:00 a.m. to 3:00 p.m. Monday through Friday, excluding Holidays. The City will not be liable to any Bidder for any unforeseen circumstances, delivery or postal delays. Postmarking to the Due Date will not substitute for receipt of the Bid. Each Bidder is responsible for submission of their Bid.

Additional time for submission of bids past the stated due date and time will not be granted to a single Bidder; however, additional time may be granted to all Bidders when the City determines in its sole discretion that circumstances warrant it.

Award

The City intends to award a Contract(s) to the lowest responsible Bidder(s). On multi-divisional contracts, separate divisions may be awarded to separate Bidders. The City may also utilize alternatives offered in the Bid Forms, if any, to determine the lowest responsible Bidder on each division, and award multiple divisions to a single Bidder, so that the lowest total cost is achieved for the City. For unit price bids, the Contract will be awarded based upon the unit prices and the lump sum prices stated by the bidder for the work items specified in the bid documents, with consideration given to any alternates selected by the City. If the City determines that the unit price for any item is materially different for the work item bid than either other bidders or the general market, the City, in its sole discretion, in addition to any other right it may have, may reject the bid as not responsible or non-conforming.

The acceptability of major subcontractors will be considered in determining if a Bidder is responsible. In comparing Bids, the City will give consideration to alternate Bids for items listed in the bid forms. All key staff and subcontractors are subject to the approval by the City.

Official Documents

The City of Ann Arbor officially distributes bid documents from the Procurement Unit or through the Michigan Intergovernmental Trade Network (MITN). Copies of the bid documents obtained from any other source are not Official copies. Addenda and other bid information will only be posted to these official distribution sites. If you obtained City of Ann Arbor Bid documents from other sources, it is recommended that you register on www.MITN.info and obtain an official Bid.

Bid Security

Each bid <u>must be accompanied</u> by a certified check, or Bid Bond by a surety licensed and authorized to do business within the State of Michigan, in the amount of 5% of the total of the bid price.

Withdrawal of Bids

After the time of opening, no Bid may be withdrawn for the period of ninety (90) days

Contract Time

Time is of the essence in the performance of the work under this Contract. The available time for work under this Contract is indicated on page C-1, Article III of the Contract. If these time requirements can not be met, the Bidder must stipulate on Bid Form Section 3 - Time Alternate its schedule for performance of the work. Consideration will be given to time in evaluating bids.

Liquidated Damages

A liquidated damages clause, as given on page C-1, Article III of the Contract, provides that the Contractor shall pay the City as liquidated damages, and not as a penalty, a sum certain per day for each and every day that the Contractor may be in default of completion of the specified work, within the time(s) stated in the Contract, or written extensions.

Liquidated damages clauses, as given in the General Conditions, provide further that the City shall be entitled to impose and recover liquidated damages for breach of the obligations under

Chapter 112 of the City Code.

The liquidated damages are for the non-quantifiable aspects of any of the previously identified events and do not cover actual damages that can be shown or quantified nor are they intended to preclude recovery of actual damages in addition to the recovery of liquidated damages.

Human Rights Information

All contractors proposing to do business with the City shall satisfy the contract compliance administrative policy adopted by the City Administrator in accordance with the Section 9:158 of the Ann Arbor City Code. Breach of the obligation not to discriminate as outlined in Section 5, beginning at page GC-3 shall be a material breach of the contract. Contractors are required to post a copy of Ann Arbor's Non-Discrimination Ordinance attached at all work locations where its employees provide services under a contract with the City.

Wage Requirements

Section 4, beginning at page GC-1, outlines the requirements for payment of prevailing wages and for payment of a "living wage" to employees providing service to the City under this contract. The successful bidder and its subcontractors must comply with all applicable requirements and provide documentary proof of compliance when requested.

For laborers whose wage level are subject to federal, state and/or local prevailing wage law the appropriate Davis-Bacon wage rate classification is identified based upon the work including within this contract. The wage determination(s) current on the date 10 days before bids are due shall apply to this contract. The U.S. Department of Labor (DOL) has provided explanations to assist with classification in the following resource link: www.wdol.gov

Conflict Of Interest Disclosure

The City of Ann Arbor Purchasing Policy requires that prospective Vendors complete a Conflict of Interest Disclosure form. A contract may not be awarded to the selected Vendor unless and until the Procurement Unit and the City Administrator have reviewed the Disclosure form and determined that no conflict exists under applicable federal, state, or local law or administrative regulation. Not every relationship or situation disclosed on the Disclosure Form may be a disqualifying conflict. Depending on applicable law and regulations, some contracts may awarded on the recommendation of the City Administrator after full disclosure, where such action is allowed by law, if demonstrated competitive pricing exists and/or it is determined the award is in the best interest of the City. A copy of the Vendor Conflict of Interest Disclosure Form is attached.

Major Subcontractors

The Bidder shall identify on Bid Form Section 4 each major subcontractor it expects to engage for this Contract if the work to be subcontracted is 15% or more of the bid sum or over \$50,000, whichever is less. The Bidder also shall identify the work to be subcontracted to each major subcontractor. The Bidder shall not change or replace a subcontractor without approval by the City.

Debarment

Submission of a Bid in response to this ITB is certification that the Bidder is not currently debarred, suspended, proposed for debarment, and declared ineligible or voluntarily excluded from participation in this transaction by any State or Federal departments or agency. Submission is also agreement that the City will be notified of any changes in this status.

Disclosures

After bids are opened, all information in a submitter's bid is subjected to disclosure under the provisions of Michigan Public Act No. 442 of 1976, as amended (MCL 15.231 et seq.) known as the "Freedom of Information Act." The Freedom of Information Act also provides for the complete disclosure of contracts and attachments thereto except where specifically exempted.

Bid Protest

All Bid protests must be in writing and filed with the Purchasing Agent within five (5) business days of the award action. The bidder must clearly state the reasons for the protest. If a bidder contacts a City Service Area/Unit and indicates a desire to protest an award, the Service Area/Unit shall refer the bidder to the Purchasing Agent. The Purchasing Agent will provide the bidder with the appropriate instructions for filing the protest. The protest shall be reviewed by the City Administrator or designee whose decision shall be final.

Cost Liability

The City of Ann Arbor assumes no responsibility or liability for costs incurred by the Bidder prior to the execution of a contract with the City. By submitting a bid, a bidder agrees to bear all costs incurred or related to the preparation, submission and selection process for the bid.

Reservation of Rights

The City of Ann Arbor reserves the right to accept any bid or alternative bid proposed in whole or in part, to reject any or all bids or alternatives bids in whole or in part and to waive irregularity and/or informalities in any bid and to make the award in any manner deemed in the best interest of the City

INVITATION TO BID

City of Ann Arbor Guy C. Larcom Municipal Building Ann Arbor, Michigan 48107

Ladies and Gentlemen:

The undersigned, as Bidder, declares that this Bid is made in good faith, without fraud or collusion with any person or persons bidding on the same Contract; that this Bidder has carefully read and examined the bid documents, including City Nondiscrimination requirements and Declaration of Compliance Form, Living Wage requirements and Declaration of Compliance Form, Prevailing Wage requirements and Declaration of Compliance Form, Vendor Conflict of Interest Form, Notice of Pre-Bid Conference, Instructions to Bidders, Bid, Bid Forms, Contract, Bond Forms, General Conditions, Standard Specifications, Detailed Specifications, all Addenda, and the Plans (if applicable) and understands them. The Bidder declares that it conducted a full investigation at the site and of the work proposed and is fully informed as to the nature of the work and the conditions relating to the work's performance. The Bidder also declares that it has extensive experience in successfully completing projects similar to this one.

The Bidder acknowledges that it has not received or relied upon any representations or warrants of any nature whatsoever from the City of Ann Arbor, its agents or employees, and that this Bid is based solely upon the Bidder's own independent business judgment.

The undersigned proposes to perform all work shown on the plans or described in the bid documents, including any addenda issued, and to furnish all necessary machinery, tools, apparatus, and other means of construction to do all the work, furnish all the materials, and complete the work in strict accordance with all terms of the Contract of which this Bid is one part.

In accordance with these bid documents, and Addenda numbered _____, the undersigned, as Bidder, proposes to perform at the sites in and/or around Ann Arbor, Michigan, all the work included herein for the amounts set forth in the Bid Forms.

The Bidder declares that it has become fully familiar with the liquidated damage clauses for completion times and for compliance with City Code Chapter 112, understands and agrees that the liquidated damages are for the non-quantifiable aspects of non-compliance and do not cover actual damages that may be shown and agrees that if awarded the Contract, all liquidated damage clauses form part of the Contract.

The Bidder declares that it has become fully familiar with the provisions of Chapter 14, Section 1:320 (Prevailing wages) and Chapter 23 (Living Wage) of the Code of the City of Ann Arbor and that it understands and agrees to comply, to the extent applicable to employees providing services to the City under this Contract, with the wage and reporting requirements stated in the City Code provisions cited. Bidder certifies that the statements contained in the City Prevailing Wage and Living Wage Declaration of Compliance Forms are true and correct. Bidder further agrees that the cited provisions of Chapter 14 and Chapter 23 form a part of this Contract.

The Bidder declares that it has become familiar with the City Conflict of Interest Disclosure Form and certifies that the statement contained therein is true and correct.

The Bidder encloses a certified check or Bid Bond in the amount of 5% of the total of the Bid Price. The Bidder agrees both to contract for the work and to furnish the necessary Bonds and insurance documentation within 10 days after being notified of the acceptance of the Bid.

If this Bid is accepted by the City and the Bidder fails to contract and furnish the required Bonds and insurance documentation within 10 days after being notified of the acceptance of this Bid, then the Bidder shall be considered to have abandoned the Contract and the certified check or Bid Bond accompanying this Bid shall become due and payable to the City.

If the Bidder enters into the Contract in accordance with this Bid, or if this Bid is rejected, then the accompanying check or Bid Bond shall be returned to the Bidder.

In submitting this Bid, it is understood that the right is reserved by the City to accept any Bid, to reject any or all Bids, to waive irregularities and/or informalities in any Bid, and to make the award in any manner the City believes to be in its best interest.

SIGNED THIS _____ DAY OF _____, 201_.

Bidder's Name

Authorized Signature of Bidder

Official Address

(Print Name of Signer Above)

Telephone Number

Email Address for Award Notice

LEGAL STATUS OF BIDDER

(The Bidder shall fill out the appropriate form and strike out the other three.)

Bidder declares that it is:

* A corporation organized and doing business under the laws of the State of

_____, for whom _____, bearing the office title of _____, whose signature is affixed to this Bid, is authorized to execute contracts.

NOTE: If not incorporated in Michigan, please attach the corporation's Certificate of Authority

• A limited liability company doing business under the laws of the State of _____, whom _____ bearing the title of ______ whose signature is affixed to this proposal, is authorized to execute contract on behalf of the LLC.

* A partnership, organized under the laws of the state of ______ and filed in the county of ______, whose members are (list all members and the street and mailing address of each) (attach separate sheet if necessary):

(initial here)

* An individual, whose signature with address, is affixed to this Bid:

Authorized Official		(
	Date	, 201_
(Print) Name	Title	
Company:		
Address:		
Contact Phone ()	Fax ()	
Email		

Section 1–Schedule of Prices

Project: Springwater Subdivision Improvements Project - Phase II File #: 2015-018 Bid #: 4426

<u>ltem</u>	Description	<u>Unit</u>	Estimated Quantity	Unit Price	Total Price
130	Protective Fencing	LF	2,015.0	\$	\$
135	Tree Removal, 8" or Larger	Each	2.0	\$	\$
140	Exploratory Excavation (0-10' deep)	Each	11.0	\$	\$
201	General Conditions, Max. \$150,000	LS	1.0	\$	\$
202	Digital Audio Visual Coverage	LS	1.0	\$	\$
203	Minor Traffic Devices, Max \$6,000	LS	1.0	\$	\$
204	Clean-Up & Restoration, Special	LS	1.0	\$	\$
205	"No Parking" Signs	Each	122.0	\$	\$
210	Storm Sewer Bulkhead and Abandonment	LS	1.0	\$	\$
211	Remove sanitary sewer lead	LF	45.0	\$	\$
212	10 inch Drop Connection, Internal	LS	1.0	\$	\$
215	Special Manhole with Vortex Valve	Each	2.0	\$	\$
216	Flexible Pipe Couplings	Each	2.0	\$	\$
220	Water Main Pipe Abandonment	LF	2,715.0	\$	\$
221	Fire Hydrant Assembly Abandonment	Each	4.0	\$	\$
222	6 inch Temporary Water Main Line Stop	Each	4.0	\$	\$
223	8 inch Temporary Water Main Line Stop	Each	8.0	\$	\$
225	6-Inch Wrapped Underdrain	LF	5,197.0	\$	\$
226	Machine Grading, Modified	Sta	42.0	\$	\$
227	Subgrade Undercutting - Type II	CY	100.0	\$	\$

TOTAL THIS PAGE (Also to be entered on page BF-7)

\$_____

Section 1–Schedule of Prices

Project: Springwater Subdivision Improvements Project - Phase II File #: 2015-018 Bid #: 4426

<u>ltem</u>	Description	<u>Unit</u>	Estimated <u>Quantity</u>	<u>Unit Price</u>		Total Price
232	HMA Pavement Leveling/Top – LVSP	Ton	4,244.0	\$	\$_	
240	Concrete Curb or Curb and Gutter - All Types	LF	6,891.0	\$	\$_	
241	Concrete Curb or Curb and Gutter - All Types (High Early)	LF	874.0	\$	\$_	
242	4 Inch Concrete Sidewalk	SF	1,265.0	\$	\$_	
243	6 Inch Concrete Sidewalk Ramp	SF	900.0	\$	\$_	
244	6 Inch Concrete Drive - High Early	SF	10,566.0	\$	\$_	
245	Detectable Warning, Cast In Place	SF	180.0	\$	\$_	
250	Sand Subbase Course, Class II - C.I.P.	CY	5,731.0	\$		
251	Aggregate Surface Course, 22A, 8 inch	SY	385.0	\$		
252	Aggregate Base Course, 21AA - C.I.P.	CY	3,668.0	\$		
260	Remove HMA Pavement	SY	14,243.0	\$	\$_	
261	Remove Concrete Curb or Curb and Gutter - Any Thickness	LF	7,232.0	\$	\$_	
262	Remove Concrete Sidewalk and Drive - Any Thickness	SF	11,515.0	\$	\$_	
272	Plastic Drum - Lighted, Furnish & Operate	Each	44.0	\$	\$	
273	Type III Lighted Barricade, Furnish & Operate	Each	13.0	\$	\$_	
274	Temporary Type B Signs	SF	390.0	\$	\$_	
275	Solar Powered Arrow Board, Furnish & Operate	Each	1.0	\$	\$_	

TOTAL THIS PAGE (Also to be entered on page BF-7) \$_____

Section 1–Schedule of Prices

Project: Springwater Subdivision Improvements Project - Phase II File #: 2015-018 Bid #: 4426

			Estimated			
<u>ltem</u>	Description	<u>Unit</u>	<u>Quantity</u>	Unit Price		Total Price
276	Lighted, High Intensity, Channelizing Device, Furnish & Operate	Each	44.0	\$	\$_	
280	Sand Filter (ADS SC-310 storm chamber)	SF	2,136.0	\$	\$_	
281	Sand filter Catchbasin Structure and Grate	Each	12.0	\$	\$_	
282	Sand filter Overflow Structure	Each	11.0	\$	\$	
285	Sand FilterTurf Hydroseeding	SY	854.0	\$	\$	
286	Native Seeding Mixture, Complete	SY	294.0	\$		
287	Temporary Erosion Control Seeding Mixture AR, Complete	SY	900.0	\$	\$_	
288	Sand Filter Rain Garden Planting, Site Preparation, Max. \$3,000	Each	2.0	\$	\$_	
289	Erosian Control, Sand bags	Each	48.0	\$	\$_	
290	Landscape Maintenance and Warranty, 1st Year	LS	1.0	\$	\$_	
292	Topsoil Surface, 4 inch	SY	7,245.0	\$	\$	
293	Hydroseeding	SY	7,245.0	\$	\$	
305	10 inch SDR 35 PVC, Trench Detail I	LF	10.0	\$	\$	
320	48" CL IV RCP Storm Sewer Pipe, Trench Detail I	LF	443.0	\$	\$_	
321	24" CL IV RCP Storm Sewer Pipe, Trench Detail I	LF	66.0	\$	\$_	

TOTAL THIS PAGE

\$ _____

(Also to be entered on page BF-7)

Section 1–Schedule of Prices

Project: Springwater Subdivision Improvements Project - Phase II File #: 2015-018 Bid #: 4426

Description			Unit Price	-	Total Price
	LF	803.0		-	<u> </u>
15" CL IV RCP Storm Sewer Pipe, Trench Detail I	LF	1,085.0	\$	\$	
12" CL IV RCP Storm Sewer Pipe, Trench Detail I	LF	1,487.0	\$	\$	
4 inch SDR 35 PVC Sanitary Lead, Trench Detail I	LF	22.0	\$	\$	
6 inch SDR 35 PVC Sanitary Lead, Trench De Trench Detail I	ELF	20.0	\$	\$	
Type I Manhole, 4 foot diameter	Each	6.0	\$	\$	
Type II Manhole, 6 foot diameter	Each	8.0	\$	\$	
Inlet-Junction Chamber, 3 foot diameter	Each	6.0	\$	\$	
Inlet-Junction Chamber, 4 foot diameter	Each	5.0	\$	\$	
Inlet-Junction Chamber, 6 foot diameter	Each	4.0	\$	\$	
Double Inlet	Each	5.0	\$	\$	
Sewer Pipe Abandonment	LF	3,160.0	\$	\$	
Sewer Structure Abandonment	Each	29.0	\$	\$	
8 inch, Class 50 DIP w/polywrap, Trench Deta	LF	2,730.0	\$	\$	
6 inch Class 50 DIP w/polywrap, Trench Deta	LF	50.0	\$	\$	
8" 22.5° Bend	Each	2.0	\$	\$	
8" 45° Bend	Each	20.0	\$	\$	
	 15" CL IV RCP Storm Sewer Pipe, Trench Detail I 12" CL IV RCP Storm Sewer Pipe, Trench Detail I 4 inch SDR 35 PVC Sanitary Lead, Trench Detail I 6 inch SDR 35 PVC Sanitary Lead, Trench Detail I Type I Manhole, 4 foot diameter Type II Manhole, 6 foot diameter Inlet-Junction Chamber, 3 foot diameter Inlet-Junction Chamber, 4 foot diameter Inlet-Junction Chamber, 6 foot diameter Double Inlet Sewer Pipe Abandonment Sewer Structure Abandonment 8 inch, Class 50 DIP w/polywrap, Trench Detail 	DescriptionUnit18" CL IV RCP Storm Sewer Pipe, Trench Detail ILF15" CL IV RCP Storm Sewer Pipe, Trench Detail ILF12" CL IV RCP Storm Sewer Pipe, Trench Detail ILF12" CL IV RCP Storm Sewer Pipe, Trench Detail ILF6 inch SDR 35 PVC Sanitary Lead, Trench Detail ILF7 rench Detail ILF7 rench Detail ILF1 nuch SDR 35 PVC Sanitary Lead, Trench Detail ILF7 rench Detail IEach7 upe I Manhole, 4 foot diameterEach1 nlet-Junction Chamber, 3 foot diameterEach1 nlet-Junction Chamber, 4 foot diameterEachDouble InletEachSewer Pipe AbandonmentLF8 inch, Class 50 DIP w/polywrap, Trench DetaLF8 " 22.5" BendEach	18" CL IV RCP Storm Sewer Pipe, Trench Detail ILF803.015" CL IV RCP Storm Sewer Pipe, Trench Detail ILF1,085.012" CL IV RCP Storm Sewer Pipe, Trench Detail ILF1,487.012" CL IV RCP Storm Sewer Pipe, 	DescriptionUnitQuantityUnit Price18" CL IV RCP Storm Sewer Pipe, Trench Detail ILF803.0\$15" CL IV RCP Storm Sewer Pipe, Trench Detail ILF1,085.0\$12" CL IV RCP Storm Sewer Pipe, Trench Detail ILF1,487.0\$4 inch SDR 35 PVC Sanitary Lead, Trench Detail ILF22.0\$6 inch SDR 35 PVC Sanitary Lead, Trench Detail IS	DescriptionUnitQuantityUnit Price18" CL IV RCP Storm Sewer Pipe, Trench Detail ILF803.015" CL IV RCP Storm Sewer Pipe, Trench Detail ILF1,085.0\$\$\$12" CL IV RCP Storm Sewer Pipe, Trench Detail ILF1,487.0\$\$\$12" CL IV RCP Storm Sewer Pipe, Trench Detail ILF1,487.0\$\$\$4 inch SDR 35 PVC Sanitary Lead, Trench Detail ILF22.0\$\$\$6 inch SDR 35 PVC Sanitary Lead, Trench De Trench Detail ILF20.0\$\$\$7ype I Manhole, 4 foot diameter Inlet-Junction Chamber, 3 foot diameterEach6.0\$\$\$Inlet-Junction Chamber, 4 foot diameter Double InletEach5.0\$\$\$Sewer Pipe Abandonment & LFLF3,160.0\$\$\$8 inch, Class 50 DIP w/polywrap, Trench Det & LFLF2,730.0\$\$

TOTAL THIS PAGE

(Also to be entered on page BF-7)

\$_____

Section 1–Schedule of Prices

Project: Springwater Subdivision Improvements Project - Phase II File #: 2015-018 Bid #: 4426

<u>ltem</u>	Description	<u>Unit</u>	Estimated <u>Quantity</u>	Unit Price	Total Price
423	8" x 6" Reducer	Each	9.0	\$	\$
424	6" x 6" x 6" Tee	Each	2.0	\$	\$
425	8" x 8" x 8" Tee	Each	10.0	\$	\$
440	Fire Hydrant Assembly	Each	7.0	\$	\$
449	8" Gate Valve-in Well	Each	6.0	\$	\$
460	Excavate & Backfill for Water Service Tap and Lead	LF	1,175.0	\$	\$
563	Structure Covers	Lbs	19,550.0	\$	\$
566	Adjust Structure Cover	Each	12.0	\$	\$
597	Hot-Applied, Thermoplastic Pavement Marking, 24" White	LF	48.0	\$	\$
800	Geranium maculatum, (Wild Geranium), plug	Each	18.0	\$	\$
801	Anemone Canadensis, (Canada Anemone), plug	Each	12.0	\$	\$
802	Fragaria virginiana, (Wild Strawberry), plug	Each	12.0	\$	\$
803	Iris virginica, (Blue Flag Iris), plug	Each	32.0	\$	\$
804	Carex vulpinoidea, (Brown Fox Sedge), plug	Each	18.0	\$	\$
805	Baptisia australis, (Baptisia or False Indigo), #2 pot	Each	6.0	\$	\$

TOTAL THIS PAGE

\$

(Also to be entered on page BF-7)

Section 1–Schedule of Prices

Project: Springwater Subdivision Improvements Project - Phase II File #: 2015-018 Bid #: 4426

			Estimated				
<u>ltem</u>	Description	<u>Unit</u>	<u>Quantity</u>	<u>Ur</u>	<u>it Price</u>		Total Price
806	Cornus sericea, (Red-osier Dogwood), gallon	Each	2.0	\$		\$_	
807	Liatris spicata, (Kobold Blazing Star), gallon	Each	24.0	\$		\$_	
808	Echinacea purpurea, (Magnus Purple Coneflower), gallon	Each	24.0	\$		\$_	
809	Asclepias incarnate, (Swamp Milkweed), plug	Each	18.0	\$		\$_	
810	Physostegia virginiana, (Obedient Plant), #1 pot	Each	12.0	\$		\$_	
811	Sedum, (Autumn Joy Sedum), gallon	Each	30.0	\$		\$_	
812	Aster dumosis, (Woods Blue Aster), gallon	Each	26.0	\$		\$_	
813	Penstemon digitalis, (White Beardtongue, plug	Each	25.0	\$		\$_	
814	Tradescantia ohiensis, (Spiderwort), plug	Each	15.0	\$		\$_	
815	Lobelia siphilitica, (Blue Lobelia), plug	Each	30.0	\$		\$_	
816	Leucanthemum, (Shasta Daisies Gold Finch), #1 pot	Each	4.0	\$		\$_	
817	Silphium terebinthinaceum, (Prairie Dock), plug	Each	2.0	\$		\$_	
818	Chelone Iyonii, (Hot Lips Turtlehead), gallon	Each	4.0	\$		\$_	
819	Allium cernuum, (Nodding Wild Onion), plug	Each	30.0	\$		\$_	
820	Celtic occidentalis, (Hackberry), 2 inch	Each	3.0	\$		\$	

TOTAL THIS PAGE

(Also to be entered on page BF-7)

BF-6

\$_____

Section 1–Schedule of Prices

Project: Springwater Subdivision Improvements Project - Phase II File #: 2015-018 Bid #: 4426

ltem	Description	<u>Unit</u>	Estimated Quantity		<u>Unit Price</u>		Total Price
	Gleditsia tracanthos, (Honeylocust), 2 inch	Each	1.0	\$		\$	
822	Acer rubrum, (Red Maple), 2 inch	Each	2.0	\$		\$	
823	Quercus bicolor, (Swamp White Oak), 2 inch	Each	2.0	\$_		\$_	
824	Quercus rubra, (Red Oak), 2 inch	Each	2.0	\$		\$	
825	Picea Glauca, (White Spruce), 2 inch	Each	3.0	\$		\$_	
703	Inlet Filter	Each	35.0	\$_		\$_	
800	Silt Fence	LF	8,324.0	\$_		\$_	
	TOTAL THIS PAGE			\$_			
	TOTAL FROM PAGE BF-1:			\$_			
	TOTAL FROM PAGE BF-2:			\$_			
	TOTAL FROM PAGE BF-3:			\$			
	TOTAL FROM PAGE BF-4:			\$_			
	TOTAL FROM PAGE BF-5:			\$			
				_			
	TOTAL FROM PAGE BF-6:			\$_			
	TOTAL BASE BID:			\$			

Section 2 - Material and Equipment Alternates

The Base Bid proposal price shall include materials and equipment selected from the designated items and manufacturers listed in the bidding documents. This is done to establish uniformity in bidding and to establish standards of quality for the items named.

If the Contractor wishes to quote alternate items for consideration by the City, it may do so under this Section. A complete description of the item and the proposed price differential must be provided. Unless approved at the time of award, substitutions where items are specifically named will be considered only as a negotiated change in Contract Sum.

Item Number

Description

Add/Deduct Amount

If the Bidder does not suggest any material or equipment alternate, the Bidder **MUST** complete the following statement:

For the work outlined in this request for bid, the bidder does NOT propose any material or equipment alternate under the Contract.

Signature of Authorized Representative of Bidder _____ Date _____

Section 3 - Time Alternate

If the Bidder takes exception to the time stipulated in Article III of the Contract, Time of Completion, page C-1, it is requested to stipulate below its proposed time for performance of the work. Consideration will be given to time in evaluating bids.

If the Bidder does not suggest any time alternate, the Bidder **MUST** complete the following statement:

For the work outlined in this request for bid, the bidder does NOT propose any time alternate under the Contract.

Signature of Authorized Representative of Bidder _____ Date _____

Section 4 - Major Subcontractors

For purposes of this Contract, a Subcontractor is anyone (other than the Contractor) who performs work (other than or in addition to the furnishing of materials, plans or equipment) at or about the construction site, directly or indirectly for or on behalf of the Contractor (and whether or not in privity of Contract with the Contractor), but shall not include any individual who furnishes merely the individual's own personal labor or services.

For the work outlined in these documents the Bidder expects to engage the following major subcontractors to perform the work identified:

Subcontractor (Name and Address)

<u>Work</u>

Amount

If the Bidder does not expect to engage any major subcontractor, the Bidder **MUST** complete the following statement:

For the work outlined in this request for bid, the bidder does NOT expect to engage any major subcontractor to perform work under the Contract.

Signature of Authorized Representative of Bidder_____ Date _____

Section 5 – References

Include a minimum of _____ reference from similar project completed within the past _____ years.

[Refer also to Instructions to Bidders for additional requirements, if any]

1)			
	Project Name	Cost	Date Constructed
	Contact Name		Phone Number
0)			
2)	Project Name	Cost	Date Constructed
	Contact Name		Phone Number
3)			
0)	Project Name	Cost	Date Constructed
	Contact Name		Phone Number

CONTRACT

THIS AGREEMENT is made on the _____ day of _____, 2015, between the CITY OF ANN ARBOR, a Michigan Municipal Corporation, 301 East Huron Street, Ann Arbor, Michigan 48104 ("City") and _____ ("Contractor")

(An individual/partnership/corporation, include state of incorporation) (Address)

Based upon the mutual promises below, the Contractor and the City agree as follows:

ARTICLE I - Scope of Work

The Contractor agrees to furnish all of the materials, equipment and labor necessary; and to abide by all the duties and responsibilities applicable to it for the project titled "Council Chamber Renovations Phase 2" in accordance with the requirements and provisions of the following documents, including all written modifications incorporated into any of the documents, which are incorporated as part of this Contract:

Non-discrimination and Living Wage	General Conditions
Declaration of Compliance Forms (if	Standard Specifications
applicable)	Detailed Specifications
Vendor Conflict of Interest Form	Plans
Prevailing Wage Declaration of	Addenda
Compliance Form (if applicable)	
Bid Forms	
Contract and Exhibits	
Bonds	

ARTICLE II - Definitions

Administering Service Area/Unit means Project Management Services Unit

Project means ITB No. 4426 Springwater Subdivision Improvements Project – Phase II

ARTICLE III - Time of Completion

- (A) The work to be completed under this Contract shall begin immediately on the date specified in the Notice to Proceed issued by the City.
- (B) The entire work for this Contract shall be completed within **one-hundred and Thirty-seven (137)** consecutive calendar days.
- (C) Failure to complete all the work within the time specified above, including any extension granted in writing by the Supervising Professional, shall obligate the Contractor to pay the City, as liquidated damages and not as a penalty, an amount equal to \$500 for each calendar day of delay in the completion of all the work. If any liquidated damages are unpaid by the Contractor, the City shall be entitled to deduct these unpaid liquidated damages from the monies due the Contractor.

The liquidated damages are for the non-quantifiable aspects of any of the previously identified events and do not cover actual damages that can be shown or quantified nor are they intended to preclude recovery of actual damages in addition to the recovery of liquidated damages.

ARTICLE IV - The Contract Sum

(A) The City shall pay to the Contractor for the performance of the Contract, the unit prices as given in the Bid Form for the estimated bid total of:

Dollars (\$_____)

(B) The amount paid shall be equitably adjusted to cover changes in the work ordered by the Supervising Professional but not required by the Contract Documents. Increases or decreases shall be determined only by written agreement between the City and Contractor.

ARTICLE V - Assignment

This Contract may not be assigned or subcontracted without the written consent of the City.

ARTICLE VI - Choice of Law

This Contract shall be construed, governed, and enforced in accordance with the laws of the State of Michigan. By executing this agreement, the Contractor and the City agree to venue in a court of appropriate jurisdiction sitting within Washtenaw County for purposes of any action arising under this Contract. The parties stipulate that the venue referenced in this Contract is for convenience and waive any claim of non-convenience.

Whenever possible, each provision of the Contract will be interpreted in a manner as to be effective and valid under applicable law. The prohibition or invalidity, under applicable law, of any provision will not invalidate the remainder of the Contract.

ARTICLE VII - Relationship of the Parties

The parties of the Contract agree that it is not a Contract of employment but is a Contract to accomplish a specific result. Contractor is an independent Contractor performing services for the City. Nothing contained in this Contract shall be deemed to constitute any other relationship between the City and the Contractor.

Contractor certifies that it has no personal or financial interest in the project other than the compensation it is to receive under the Contract. Contractor certifies that it is not, and shall not become, overdue or in default to the City for any Contract, debt, or any other obligation to the City including real or personal property taxes. City shall have the right to set off any such debt against compensation awarded for services under this agreement.

ARTICLE VIII - Notice

All notices given under this Contract shall be in writing, and shall be by personal delivery or by certified mail with return receipt requested to the parties at their respective addresses as specified in the Contract Documents or other address the Contractor may specify in writing.

ARTICLE IX - Indemnification

To the fullest extent permitted by law, Contractor shall indemnify, defend and hold harmless the City, its officers, employees and agents harmless from all suits, claims, judgments and expenses including attorney's fees resulting or alleged to result, in whole or in part, from any act or omission, which is in any way connected or associated with this Contract, by the Contractor or anyone acting on the Contractor's behalf under this Contract. Contractor shall not be responsible to indemnify the City for losses or damages caused by or resulting from the City's sole negligence.

ARTICLE X - Entire Agreement

This Contract represents the entire understanding between the City and the Contractor and it supersedes all prior representations or agreements whether written or oral. Neither party has relied on any prior representations in entering into this Contract. This Contract may be altered, amended or modified only by written amendment signed by the City and the Contractor.

FOR CONTRACTOR	FOR THE CITY OF ANN ARBOR
Ву	Ву
	Christopher Taylor, Mayor
Its:	
	Ву
	Jacqueline Beaudry, City Clerk
	Approved as to substance
	By Tom Crawford, Interim City Administrator
	Tom Crawford, Interim City Administrator
	Ву
	Craig Hupy
	Public Services Area Administrator
	Approved as to form and content
	Stephen K. Postema, City Attorney

PERFORMANCE BOND

(1)

of

____(referred to as "Principal"), and , a corporation duly authorized

to do business in the State of Michigan (referred to as "Surety"), are bound to the City of Ann Arbor, Michigan (referred to as "City"), for

\$_____, the payment of which Principal and Surety bind themselves, their heirs, executors, administrators, successors and assigns, jointly and severally, by this bond.

- (2) The Principal has entered a written Contract with the City dated ______, 201_, for: <u>ITB No. 4426 - Springwater Subdivision</u> <u>Improvements Project - Phase II</u> and this bond is given for that Contract in compliance with Act No. 213 of the Michigan Public Acts of 1963, as amended, being MCL 129.201 <u>et seq</u>.
- (3) Whenever the Principal is declared by the City to be in default under the Contract, the Surety may promptly remedy the default or shall promptly:
 - (a) complete the Contract in accordance with its terms and conditions; or

(b) obtain a bid or bids for submission to the City for completing the Contract in accordance with its terms and conditions, and upon determination by Surety of the lowest responsible bidder, arrange for a Contract between such bidder and the City, and make available, as work progresses, sufficient funds to pay the cost of completion less the balance of the Contract price; but not exceeding, including other costs and damages for which Surety may be liable hereunder, the amount set forth in paragraph 1.

- (4) Surety shall have no obligation to the City if the Principal fully and promptly performs under the Contract.
- (5) Surety agrees that no change, extension of time, alteration or addition to the terms of the Contract or to the work to be performed thereunder, or the specifications accompanying it shall in any way affect its obligations on this bond, and waives notice of any such change, extension of time, alteration or addition to the terms of the Contract or to the work, or to the specifications.

LABOR AND MATERIAL BOND

(1)						
	of			(referred to		
	as "Principal"), and			, a corporation		
	duly authorized to do business in the State of Michigan, (referred to as "Surety"), are bound					
	to the City of Ann Arbor, Michigan (referred to as "City"), for the use and benefit of claimants					
	as defined in Act 213 of Michigan Public Acts of 1963, as amended, being MCL 129.201 et					
	seq., in the amount of					
	\$, for	the payment of	which Principal and Surety I	pind themselves,		
	their heirs, executors, administr					
	bond.					
(2)	The Principal has entered a write	tten Contract wi	th the City, dated	, 201_,		
	for ITB No. 4426 – Springwate					
	bond is given for that Contract i	n compliance w	ith Act No. 213 of the Michiga	an Public Acts of		
	1963 as amended;		-			
(3)	If the Principal fails to promptly and fully repay claimants for labor and material reasonably					
	required under the Contract, the Surety shall pay those claimants.					
(4)	Surety's obligations shall not e	exceed the amo	ount stated in paragraph 1, a	and Surety shall		
()	have no obligation if the Principal promptly and fully pays the claimants.					
SIC	GNED AND SEALED this	_ day of	, 201_			
(Na	ame of Surety Company)	_	(Name of Principal)			
By	• • • • •		By			
	(Signature)		(Signature)			
Its_	(Title of Office)	_	Its (Title of Office)			
,						
Ар	proved as to form:		Name and address of	agent:		
Ste	ephen K. Postema, City Attorney	_				

GENERAL CONDITIONS

Section 1 - Execution, Correlation and Intent of Documents

The contract documents shall be signed in 2 copies by the City and the Contractor.

The contract documents are complementary and what is called for by any one shall be binding. The intention of the documents is to include all labor and materials, equipment and transportation necessary for the proper execution of the work. Materials or work described in words which so applied have a well-known technical or trade meaning have the meaning of those recognized standards.

In case of a conflict among the contract documents listed below in any requirement(s), the requirement(s) of the document listed first shall prevail over any conflicting requirement(s) of a document listed later.

(1) Addenda in reverse chronological order;
 (2) Detailed Specifications;
 (3) Standard Specifications;
 (4) Plans;
 (5) General Conditions;
 (6) Contract;
 (7) Bid Forms;
 (8) Bond Forms;
 (9) Bid.

Section 2 - Order of Completion

The Contractor shall submit with each invoice, and at other times reasonably requested by the Supervising Professional, schedules showing the order in which the Contractor proposes to carry on the work. They shall include the dates at which the Contractor will start the several parts of the work, the estimated dates of completion of the several parts, and important milestones within the several parts.

Section 3 - Familiarity with Work

The Bidder or its representative shall make personal investigations of the site of the work and of existing structures and shall determine to its own satisfaction the conditions to be encountered, the nature of the ground, the difficulties involved, and all other factors affecting the work proposed under this Contract. The Bidder to whom this Contract is awarded will not be entitled to any additional compensation unless conditions are clearly different from those which could reasonably have been anticipated by a person making diligent and thorough investigation of the site.

The Bidder shall immediately notify the City upon discovery, and in every case prior to submitting its Bid, of every error or omission in the bidding documents that would be identified by a reasonably competent, diligent Bidder. In no case will a Bidder be allowed the benefit of extra compensation or time to complete the work under this Contract for extra expenses or time spent as a result of the error or omission.

Section 4 - Wage Requirements

Under this Contract, the Contractor shall conform to Chapter 14 of Title I of the Code of the City of Ann Arbor as amended; which in part states "...that all craftsmen, mechanics and laborers employed directly on the site in connection with said improvements, including said employees of subcontractors, shall receive the prevailing wage for the corresponding classes of craftsmen,

mechanics and laborers, as determined by statistics for the Ann Arbor area compiled by the United States Department of Labor. At the request of the City, any contractor or subcontractor shall provide satisfactory proof of compliance with the contract provisions required by the Section."

Where the Contract and the Ann Arbor City Ordinance are silent as to definitions of terms required in determining contract compliance with regard to prevailing wages, the definitions provided in the Davis-Bacon Act as amended (40 U.S.C. 278-a to 276-a-7) for the terms shall be used.

Further, to the extent that any employees of the Contractor providing services under this contract are not part of the class of craftsmen, mechanics and laborers who receive a prevailing wage in conformance with Section 1:320 of Chapter 14 of Title I of the Code of the City of Ann Arbor, the Contractor agrees to conform to Chapter 23 of Title I of the Code of the City of Ann Arbor, as amended, which in part states:

1:814. Applicability.

- (1) This Chapter shall apply to any person that is a contractor/bidder or grantee as defined in Section 1:813 that employs or contracts with five (5) or more individuals; provided, however, that this Chapter shall not apply to a non-profit contractor/bidder or non-profit grantee unless it employs or contracts with ten (10) or more individuals.
- (2) This Chapter shall apply to any grant, contract, or subcontract or other form of financial assistance awarded to or entered into with a contractor/bidder or grantee after the effective date of this Chapter and to the extension or renewal after the effective date of this Chapter of any grant, contract, or subcontract or other form of financial assistance with a contractor/bidder or grantee.

1:815. Living Wages Required.

- (1) Every contractor/bidder or grantee, as defined in Section 1:813, shall pay its covered employees a living wage as established in this Section.
 - (a) For a covered employer that provides employee health care to its employees, the living wage shall be \$12.52 an hour, or the adjusted amount hereafter established under Section 1:815(3).
 - (b) For a covered employer that does not provide health care to its employees, the living wage shall be \$13.96 an hour, or the adjusted amount hereafter established under Section 1:815(3).
- (2) In order to qualify to pay the living wage rate for covered employers providing employee health care under subsection 1:815(1)(a), a covered employer shall furnish proof of said health care coverage and payment therefor to the City Administrator or his/her designee.
- (3) The amount of the living wage established in this Section shall be adjusted upward no later than April 30, 2002, and every year thereafter by a percentage equal to the percentage increase, if any, in the federal poverty guidelines as published by the United States Department of Health and Human Services for the years 2001 and 2002. Subsequent annual adjustments shall be based upon the percentage increase, if any, in the United States Department of Health and Human Services poverty guidelines when comparing the prior calendar year's poverty guidelines to the present calendar year's guidelines. The applicable percentage amount will be converted to an amount in cents by multiplying the existing wage under Section 1.815(1)(b) by said percentage, rounding upward to the next cent, and adding this amount of cents to the existing living wage

levels established under Sections 1:815(1)(a) and 1:815(1)(b). Prior to April 1 of each calendar year, the City will notify any covered employer of this adjustment by posting a written notice in a prominent place in City Hall, and, in the case of a covered employer that has provided an address of record to the City, by a written letter to each such covered employer.

Contractor agrees that all subcontracts entered into by the Contractor shall contain similar wage provision covering subcontractor's employees who perform work on this contract.

Section 5 - Non-Discrimination

The Contractor agrees to comply, and to require its subcontractor(s) to comply, with the nondiscrimination provisions of Section 209 of the Elliot-Larsen Civil Rights Act (MCL 37.2209). The Contractor further agrees to comply with the nondiscrimination provisions of Chapter 112 of the Ann Arbor City Code and to assure that applicants are employed and that employees are treated during employment in a manner which provides equal employment opportunity. The Contractor further agrees to comply with the provisions of Section 9:158 of Chapter 112 of the Ann Arbor City Code and in particular the following excerpts:

9:158. - Nondiscrimination by city contractors.

- (1) All contractors proposing to do business with the City of Ann Arbor shall satisfy the contract compliance administrative policy adopted by the City Administrator in accordance with the guidelines of this section. All city contractors shall ensure that applicants are employed and that employees are treated during employment in a manner which provides equal employment opportunity and tends to eliminate inequality based upon any classification protected by this chapter. All contractors shall agree not to discriminate against an employee or applicant for employment with respect to hire, tenure, terms, conditions, or privileges of employment, or a matter directly or indirectly related to employment, because of any applicable protected classification.
- (2) All contractors shall be required to post a copy of Ann Arbor's Non-Discrimination Ordinance at all work locations where its employees provide services under a contract with the city.
- (3) Upon request, each prospective contractor shall submit to the city data showing current total employment by occupational category, sex and minority group and shall respond to information requests documenting its equal employment opportunity policies and procedures.
- (4) If the contract which is being awarded includes federal requirements for affirmative action, each prospective contractor shall submit to the city data showing current total employment by occupational category, sex and minority group. If, after verifying this data, the City Administrator's designee concludes that it indicates total minority and female employment commensurate with their availability within the contractor's labor recruitment area, i.e., the area from which the contractor can reasonably be expected to recruit, said contractor shall be accepted by the City Administrator's designee as having fulfilled affirmative action requirements for the period of the contract at which time the City Administrator's designee shall conduct another review. If the data demonstrates an under-representation the contractor shall develop an affirmative action program for review by the City Administrator's designee. Said program shall include specific goals and timetables for the hiring and promotion of minorities and females. Said goals shall reflect the availability of minorities and females within the contractor's labor recruitment area. In the case of construction contractors, the City Administrator's designee shall use for employment verification the labor recruitment area of the Ann Arbor metropolitan statistical area. Construction contractors determined to be in compliance shall be accepted by the City Administrator's designee as having fulfilled affirmative action requirements for a period of 1 year at which time the City Administrator's designee shall conduct another review.

- (5) In hiring for construction projects, contractors shall make good faith efforts to employ local persons, so as to enhance the local economy.
- (6) All contracts shall include provisions through which the contractor agrees to follow all applicable federal and state laws.
- (7) The City Administrator's designee shall monitor the compliance of each contractor with the nondiscrimination provisions of each contract. The City Administrator's designee, together with the Human Rights Commission, shall develop procedures and regulations consistent with the administrative policy adopted by the City Administrator for notice and enforcement of non-compliance. Such procedures and regulations shall include a provision for the posting of contractors not in compliance.
- (8) The City Administrator's designee will provide the City's Human Rights Commission with an annual summary report of contracts awarded; affirmative action requirements reviewed, where applicable; any complaints received alleging violation of the contractor's non-discrimination requirements, and actions taken. The Human Rights Commission will be provided, at its request, with additional information related to the report. The Human Rights Commission and the City Administrator's designee will report annually to the City Council on compliance of city contractors with this chapter.
- (9) All city contracts shall provide further that breach of the obligation not to discriminate shall be a material breach of the contract for which the city shall be entitled, at its option, to do any or all of the following:
 - (a) Cancel, terminate, or suspend the contract in whole or part and/or refuse to make any required periodic payments under the contract;
 - (b) Declare the contractor ineligible for the award of any future contracts with the city for a specified length of time;
 - (c) Recover liquidated damages of a specified sum, said sum to be that percentage of the labor expenditure for the time period involved which would have accrued to protected class members had the discrimination provisions not been breached;
 - (d) Impose for each day of non-compliance, liquidated damages of a specified sum, based upon the following schedule:

Contract Amount	Assessed Damages Per Day of Non-Compliance
\$25,000—99,999	\$50.00
100,000—199,999	100.00
200,000—499,999	150.00
500,000—1,499,999	200.00
1,500,000—2,999,999	250.00
3,000,000—4,999,999	300.00
5,000,000 and above	500.00

(e) In addition the contractor shall be liable for any costs or expenses incurred by the City of Ann Arbor in obtaining from other sources the work and services to be rendered or performed or the goods or properties to be furnished or delivered to the city under this contract.

(Ord. No. 14-25, § 1, 10-20-14)

Section 6 - Materials, Appliances, Employees

Unless otherwise stipulated, the Contractor shall provide and pay for all materials, labor, water, tools, equipment, light, power, transportation, and other facilities necessary or used for the execution and completion of the work. Unless otherwise specified, all materials incorporated in the permanent work shall be new, and both workmanship and materials shall be of the highest quality. The Contractor shall, if required, furnish satisfactory evidence as to the kind and quality of materials.

The Contractor shall at all times enforce strict discipline and good order among its employees, and shall seek to avoid employing on the work any unfit person or anyone not skilled in the work assigned.

Adequate sanitary facilities shall be provided by the Contractor.

Section 7 - Qualifications for Employment

The Contractor shall employ competent laborers and mechanics for the work under this Contract. For work performed under this Contract, employment preference shall be given to qualified local residents.

Section 8 - Royalties and Patents

The Contractor shall pay all royalties and license fees. It shall defend all suits or claims for infringements of any patent rights and shall hold the City harmless from loss on account of infringement except that the City shall be responsible for all infringement loss when a particular process or the product of a particular manufacturer or manufacturers is specified, unless the City has notified the Contractor prior to the signing of the Contract that the particular process or product is patented or is believed to be patented.

Section 9 - Permits and Regulations

The Contractor must secure and pay for all permits, permit or plan review fees and licenses necessary for the prosecution of the work. These include but are not limited to City building permits, right-of-way permits, lane closure permits, right-of-way occupancy permits, and the like. The City shall secure and pay for easements shown on the plans unless otherwise specified.

The Contractor shall give all notices and comply with all laws, ordinances, rules and regulations bearing on the conduct of the work as drawn and specified. If the Contractor observes that the contract documents are at variance with those requirements, it shall promptly notify the Supervising Professional in writing, and any necessary changes shall be adjusted as provided in the Contract for changes in the work.

Section 10 - Protection of the Public and of Work and Property

The Contractor is responsible for the means, methods, sequences, techniques and procedures of construction and safety programs associated with the work contemplated by this contract. The Contractor, its agents or sub-contractors, shall comply with the "General Rules and Regulations for the Construction Industry" as published by the Construction Safety Commission of the State of Michigan and to all other local, State and National laws, ordinances, rules and regulations pertaining to safety of persons and property.

The Contractor shall take all necessary and reasonable precautions to protect the safety of the public. It shall continuously maintain adequate protection of all work from damage, and shall take all necessary and reasonable precautions to adequately protect all public and private

property from injury or loss arising in connection with this Contract. It shall make good any damage, injury or loss to its work and to public and private property resulting from lack of reasonable protective precautions, except as may be due to errors in the contract documents, or caused by agents or employees of the City. The Contractor shall obtain and maintain sufficient insurance to cover damage to any City property at the site by any cause.

In an emergency affecting the safety of life, or the work, or of adjoining property, the Contractor is, without special instructions or authorization from the Supervising Professional, permitted to act at its discretion to prevent the threatened loss or injury. It shall also so act, without appeal, if authorized or instructed by the Supervising Professional.

Any compensation claimed by the Contractor for emergency work shall be determined by agreement or in accordance with the terms of Claims for Extra Cost - Section 15.

Section 11 - Inspection of Work

The City shall provide sufficient competent personnel for the inspection of the work.

The Supervising Professional shall at all times have access to the work whenever it is in preparation or progress, and the Contractor shall provide proper facilities for access and for inspection.

If the specifications, the Supervising Professional's instructions, laws, ordinances, or any public authority require any work to be specially tested or approved, the Contractor shall give the Supervising Professional timely notice of its readiness for inspection, and if the inspection is by an authority other than the Supervising Professional, of the date fixed for the inspection. Inspections by the Supervising Professional shall be made promptly, and where practicable at the source of supply. If any work should be covered up without approval or consent of the Supervising Professional, it must, if required by the Supervising Professional, be uncovered for examination and properly restored at the Contractor's expense.

Re-examination of any work may be ordered by the Supervising Professional, and, if so ordered, the work must be uncovered by the Contractor. If the work is found to be in accordance with the contract documents, the City shall pay the cost of re-examination and replacement. If the work is not in accordance with the contract documents, the Contract documents, the Contract of shall pay the cost.

Section 12 - Superintendence

The Contractor shall keep on the work site, during its progress, a competent superintendent and any necessary assistants, all satisfactory to the Supervising Professional. The superintendent will be responsible to perform all on-site project management for the Contractor. The superintendent shall be experienced in the work required for this Contract. The superintendent shall represent the Contractor and all direction given to the superintendent shall be binding as if given to the Contractor. Important directions shall immediately be confirmed in writing to the Contractor. Other directions will be confirmed on written request. The Contractor shall give efficient superintendence to the work, using its best skill and attention.

Section 13 - Changes in the Work

The City may make changes to the quantities of work within the general scope of the Contract at any time by a written order and without notice to the sureties. If the changes add to or deduct from the extent of the work, the Contract Sum shall be adjusted accordingly. All the changes shall be executed under the conditions of the original Contract except that any claim for extension of time caused by the change shall be adjusted at the time of ordering the change. In giving instructions, the Supervising Professional shall have authority to make minor changes in the work not involving extra cost and not inconsistent with the purposes of the work, but otherwise, except in an emergency endangering life or property, no extra work or change shall be made unless in pursuance of a written order by the Supervising Professional, and no claim for an addition to the Contract Sum shall be valid unless the additional work was ordered in writing.

The Contractor shall proceed with the work as changed and the value of the work shall be determined as provided in Claims for Extra Cost - Section 15.

Section 14 - Extension of Time

Extension of time stipulated in the Contract for completion of the work will be made if and as the Supervising Professional may deem proper under any of the following circumstances:

- (1) When work under an extra work order is added to the work under this Contract;
- (2) When the work is suspended as provided in Section 20;
- (3) When the work of the Contractor is delayed on account of conditions which could not have been foreseen, or which were beyond the control of the Contractor, and which were not the result of its fault or negligence;
- (4) Delays in the progress of the work caused by any act or neglect of the City or of its employees or by other Contractors employed by the City;
- (5) Delay due to an act of Government;
- (6) Delay by the Supervising Professional in the furnishing of plans and necessary information;
- (7) Other cause which in the opinion of the Supervising Professional entitles the Contractor to an extension of time.

The Contractor shall notify the Supervising Professional within 7 days of an occurrence or conditions which, in the Contractor's opinion, entitle it to an extension of time. The notice shall be in writing and submitted in ample time to permit full investigation and evaluation of the Contractor's claim. The Supervising Professional shall acknowledge receipt of the Contractor's notice within 7 days of its receipt. Failure to timely provide the written notice shall constitute a waiver by the Contractor of any claim.

In situations where an extension of time in contract completion is appropriate under this or any other section of the contract, the Contractor understands and agrees that the only available adjustment for events that cause any delays in contract completion shall be extension of the required time for contract completion and that there shall be no adjustments in the money due the Contractor on account of the delay.

Section 15 - Claims for Extra Cost

If the Contractor claims that any instructions by drawings or other media issued after the date of the Contract involved extra cost under this Contract, it shall give the Supervising Professional written notice within 7 days after the receipt of the instructions, and in any event before proceeding to execute the work, except in emergency endangering life or property. The procedure shall then be as provided for Changes in the Work-Section I3. No claim shall be valid unless so made.

If the Supervising Professional orders, in writing, the performance of any work not covered by the contract documents, and for which no item of work is provided in the Contract, and for which no unit price or lump sum basis can be agreed upon, then the extra work shall be done on a Cost-Plus-Percentage basis of payment as follows:

- (1) The Contractor shall be reimbursed for all reasonable costs incurred in doing the work, and shall receive an additional payment of 15% of all the reasonable costs to cover both its indirect overhead costs and profit;
- (2) The term "Cost" shall cover all payroll charges for employees and supervision required under the specific order, together with all worker's compensation, Social Security, pension and retirement allowances and social insurance, or other regular payroll charges on same; the cost of all material and supplies required of either temporary or permanent character; rental of all power-driven equipment at agreed upon rates, together with cost of fuel and supply charges for the equipment; and any costs incurred by the Contractor as a direct result of executing the order, if approved by the Supervising Professional;
- (3) If the extra is performed under subcontract, the subcontractor shall be allowed to compute its charges as described above. The Contractor shall be permitted to add an additional charge of 5% percent to that of the subcontractor for the Contractor's supervision and contractual responsibility;
- (4) The quantities and items of work done each day shall be submitted to the Supervising Professional in a satisfactory form on the succeeding day, and shall be approved by the Supervising Professional and the Contractor or adjusted at once;
- (5) Payments of all charges for work under this Section in any one month shall be made along with normal progress payments. Retainage shall be in accordance with Progress Payments-Section 16.

No additional compensation will be provided for additional equipment, materials, personnel, overtime or special charges required to perform the work within the time requirements of the Contract.

When extra work is required and no suitable price for machinery and equipment can be determined in accordance with this Section, the hourly rate paid shall be 1/40 of the basic weekly rate listed in the Rental Rate Blue Book published by Dataquest Incorporated and applicable to the time period the equipment was first used for the extra work. The hourly rate will be deemed to include all costs of operation such as bucket or blade, fuel, maintenance, "regional factors", insurance, taxes, and the like, but not the costs of the operator.

Section 16 - Progress Payments

The Contractor shall submit each month, or at longer intervals, if it so desires, an invoice covering work performed for which it believes payment, under the Contract terms, is due. The submission shall be to the City's Finance Department - Accounting Division. The Supervising Professional will, within 10 days following submission of the invoice, prepare a certificate for payment for the work in an amount to be determined by the Supervising Professional as fairly representing the acceptable work performed during the period covered by the Contractor's invoice. To insure the proper performance of this Contract, the City will retain a percentage of the estimate in accordance with Act 524, Public Acts of 1980. The City will then, following the receipt of the Supervising Professional's Certificate, make payment to the Contractor as soon as feasible, which is anticipated will be within 15 days.

An allowance may be made in progress payments if substantial quantities of permanent material

have been delivered to the site but not incorporated in the completed work if the Contractor, in the opinion of the Supervising Professional, is diligently pursuing the work under this Contract. Such materials shall be properly stored and adequately protected. Allowance in the estimate shall be at the invoice price value of the items. Notwithstanding any payment of any allowance, all risk of loss due to vandalism or any damages to the stored materials remains with the Contractor.

In the case of Contracts which include only the Furnishing and Delivering of Equipment, the payments shall be; 60% of the Contract Sum upon the delivery of all equipment to be furnished, or in the case of delivery of a usable portion of the equipment in advance of the total equipment delivery, 60% of the estimated value of the portion of the equipment may be paid upon its delivery in advance of the time of the remainder of the equipment to be furnished; 30% of the Contract Sum upon completion of erection of all equipment furnished, but not later than 60 days after the date of delivery of all of the equipment to be furnished; and payment of the final 10% on final completion of erection, testing and acceptance of all the equipment to be furnished; but not later than 180 days after the date of delivery of all of the equipment to be furnished, unless testing has been completed and shows the equipment to be unacceptable.

With each invoice for periodic payment, the Contractor shall enclose a Contractor's Declaration - Section 43, and an updated project schedule per Order of Completion - Section 2.

Section 17 - Deductions for Uncorrected Work

If the Supervising Professional decides it is inexpedient to correct work that has been damaged or that was not done in accordance with the Contract, an equitable deduction from the Contract price shall be made.

Section 18 - Correction of Work Before Final Payment

The Contractor shall promptly remove from the premises all materials condemned by the Supervising Professional as failing to meet Contract requirements, whether incorporated in the work or not, and the Contractor shall promptly replace and re-execute the work in accordance with the Contract and without expense to the City and shall bear the expense of making good all work of other contractors destroyed or damaged by the removal or replacement.

If the Contractor does not remove the condemned work and materials within I0 days after written notice, the City may remove them and, if the removed material has value, may store the material at the expense of the Contractor. If the Contractor does not pay the expense of the removal within 10 days thereafter, the City may, upon 10 days written notice, sell the removed materials at auction or private sale and shall pay to the Contractor the net proceeds, after deducting all costs and expenses that should have been borne by the Contractor. If the removed material has no value, the Contractor must pay the City the expenses for disposal within 10 days of invoice for the disposal costs.

The inspection or lack of inspection of any material or work pertaining to this Contract shall not relieve the Contractor of its obligation to fulfill this Contract and defective work shall be made good. Unsuitable materials may be rejected by the Supervising Professional notwithstanding that the work and materials have been previously overlooked by the Supervising Professional and accepted or estimated for payment or paid for. If the work or any part shall be found defective at any time before the final acceptance of the whole work, the Contractor shall forthwith make good the defect in a manner satisfactory to the Supervising Professional. The judgment and the decision of the Supervising Professional as to whether the materials supplied and the work done under this Contract comply with the requirements of the Contract shall be conclusive and final.

Section 19 - Acceptance and Final Payment

Upon receipt of written notice that the work is ready for final inspection and acceptance, the Supervising Professional will promptly make the inspection. When the Supervising Professional finds the work acceptable under the Contract and the Contract fully performed, the Supervising Professional will promptly sign and issue a final certificate stating that the work required by this Contract has been completed and is accepted by the City under the terms and conditions of the Contract. The entire balance found to be due the Contractor, including the retained percentage, shall be paid to the Contractor by the City within 30 days after the date of the final certificate.

Before issuance of final certificates, the Contractor shall file with the City:

- (1) The consent of the surety to payment of the final estimate;
- (2) The Contractor's Affidavit in the form required by Section 44.

In case the Affidavit or consent is not furnished, the City may retain out of any amount due the Contractor, sums sufficient to cover all lienable claims.

The making and acceptance of the final payment shall constitute a waiver of all claims by the City except those arising from:

- (1) unsettled liens;
- (2) faulty work appearing within 12 months after final payment;
- (3) hidden defects in meeting the requirements of the plans and specifications;
- (4) manufacturer's guarantees.

It shall also constitute a waiver of all claims by the Contractor, except those previously made and still unsettled.

Section 20 - Suspension of Work

The City may at any time suspend the work, or any part by giving 5 days notice to the Contractor in writing. The work shall be resumed by the Contractor within 10 days after the date fixed in the written notice from the City to the Contractor to do so. The City shall reimburse the Contractor for expense incurred by the Contractor in connection with the work under this Contract as a result of the suspension.

If the work, or any part, shall be stopped by the notice in writing, and if the City does not give notice in writing to the Contractor to resume work at a date within 90 days of the date fixed in the written notice to suspend, then the Contractor may abandon that portion of the work suspended and will be entitled to the estimates and payments for all work done on the portions abandoned, if any, plus 10% of the value of the work abandoned, to compensate for loss of overhead, plant expense, and anticipated profit.

Section 21 - Delays and the City's Right to Terminate Contract

If the Contractor refuses or fails to prosecute the work, or any separate part of it, with the diligence required to insure completion, ready for operation, within the allowable number of consecutive calendar days specified plus extensions, or fails to complete the work within the

required time, the City may, by written notice to the Contractor, terminate its right to proceed with the work or any part of the work as to which there has been delay. After providing the notice the City may take over the work and prosecute it to completion, by contract or otherwise, and the Contractor and its sureties shall be liable to the City for any excess cost to the City. If the Contractor's right to proceed is terminated, the City may take possession of and utilize in completing the work, any materials, appliances and plant as may be on the site of the work and useful for completing the work. The right of the Contractor to proceed shall not be terminated or the Contractor charged with liquidated damages where an extension of time is granted under Extension of Time - Section 14.

If the Contractor is adjudged a bankrupt, or if it makes a general assignment for the benefit of creditors, or if a receiver is appointed on account of its insolvency, or if it persistently or repeatedly refuses or fails except in cases for which extension of time is provided, to supply enough properly skilled workers or proper materials, or if it fails to make prompt payments to subcontractors or for material or labor, or persistently disregards laws, ordinances or the instructions of the Supervising Professional, or otherwise is guilty of a substantial violation of any provision of the Contract, then the City, upon the certificate of the Supervising Professional that sufficient cause exists to justify such action, may, without prejudice to any other right or remedy and after giving the Contractor 3 days written notice, terminate this Contract. The City may then take possession of the premises and of all materials, tools and appliances thereon and without prejudice to any other remedy it may have, make good the deficiencies or finish the work by whatever method it may deem expedient, and deduct the cost from the payment due the Contractor. The Contractor shall not be entitled to receive any further payment until the work is finished. If the expense of finishing the work, including compensation for additional managerial and administrative services exceeds the unpaid balance of the Contract Sum, the Contractor and its surety are liable to the City for any excess cost incurred. The expense incurred by the City, and the damage incurred through the Contractor's default, shall be certified by the Supervising Professional.

Section 22 - Contractor's Right to Terminate Contract

If the work should be stopped under an order of any court, or other public authority, for a period of 3 months, through no act or fault of the Contractor or of anyone employed by it, then the Contractor may, upon 7 days written notice to the City, terminate this Contract and recover from the City payment for all acceptable work executed plus reasonable profit.

Section 23 - City's Right To Do Work

If the Contractor should neglect to prosecute the work properly or fail to perform any provision of this Contract, the City, 3 days after giving written notice to the Contractor and its surety may, without prejudice to any other remedy the City may have, make good the deficiencies and may deduct the cost from the payment due to the Contractor.

Section 24 - Removal of Equipment and Supplies

In case of termination of this Contract before completion, from any or no cause, the Contractor, if notified to do so by the City, shall promptly remove any part or all of its equipment and supplies from the property of the City, failing which the City shall have the right to remove the equipment and supplies at the expense of the Contractor.

The removed equipment and supplies may be stored by the City and, if all costs of removal and storage are not paid by the Contractor within 10 days of invoicing, the City upon 10 days written notice may sell the equipment and supplies at auction or private sale, and shall pay the Contractor the net proceeds after deducting all costs and expenses that should have been borne by the Contractor and after deducting all amounts claimed due by any lien holder of the equipment or supplies.

Section 25 - Responsibility for Work and Warranties

The Contractor assumes full responsibility for any and all materials and equipment used in the construction of the work and may not make claims against the City for damages to materials and equipment from any cause except negligence or willful act of the City. Until its final acceptance, the Contractor shall be responsible for damage to or destruction of the project (except for any part covered by Partial Completion and Acceptance - Section 26). The Contractor shall make good all work damaged or destroyed before acceptance. All risk of loss remains with the Contractor until final acceptance of the work (Section 19) or partial acceptance (Section 26). The Contractor is advised to investigate obtaining its own builders risk insurance.

The Contractor shall guarantee the quality of the work for a period of one year. The Contractor shall also unconditionally guarantee the quality of all equipment and materials that are furnished and installed under the contract for a period of one year. At the end of one year after the Contractor's receipt of final payment, the complete work, including equipment and materials furnished and installed under the contract, shall be inspected by the Contractor and the Supervising Professional. Any defects shall be corrected by the Contractor at its expense as soon as practicable but in all cases within 60 days. Any defects that are identified prior to the end of one year shall also be inspected by the Contractor and the Supervising Professional and shall be corrected by the Contractor at its expense as soon as practicable but in all cases within 60 days.

The Contractor shall assign all manufacturer or material supplier warranties to the City prior to final payment. The assignment shall not relieve the Contractor of its obligations under this paragraph to correct defects.

Section 26 - Partial Completion and Acceptance

If at any time prior to the issuance of the final certificate referred to in Acceptance and Final Payment - Section 19, any portion of the permanent construction has been satisfactorily completed, and if the Supervising Professional determines that portion of the permanent construction is not required for the operations of the Contractor but is needed by the City, the Supervising Professional shall issue to the Contractor a certificate of partial completion, and immediately the City may take over and use the portion of the permanent construction described in the certificate, and exclude the Contractor from that portion.

The issuance of a certificate of partial completion shall not constitute an extension of the Contractor's time to complete the portion of the permanent construction to which it relates if the Contractor has failed to complete it in accordance with the terms of this Contract. The issuance of the certificate shall not release the Contractor or its sureties from any obligations under this Contract including bonds.

If prior use increases the cost of, or delays the work, the Contractor shall be entitled to extra compensation, or extension of time, or both, as the Supervising Professional may determine.

Section 27 - Payments Withheld Prior to Final Acceptance of Work

The City may withhold or, on account of subsequently discovered evidence, nullify the whole or part of any certificate to the extent reasonably appropriate to protect the City from loss on account of:

- (1) Defective work not remedied;
- (2) Claims filed or reasonable evidence indicating probable filing of claims by other parties

against the Contractor;

- (3) Failure of the Contractor to make payments properly to subcontractors or for material or labor;
- (4) Damage to another Contractor.

When the above grounds are removed or the Contractor provides a Surety Bond satisfactory to the City which will protect the City in the amount withheld, payment shall be made for amounts withheld under this section.

Section 28 - Contractor's Insurance

- (1) The Contractor shall procure and maintain during the life of this Contract, including the guarantee period and during any warranty work, such insurance policies, including those set forth below, as will protect itself and the City from all claims for bodily injuries, death or property damage which may arise under this Contract; whether the acts were made by the Contractor or by any subcontractor or anyone employed by them directly or indirectly. The following insurance policies are required:
 - (a) Worker's Compensation Insurance in accordance with all applicable state and federal statutes. Further, Employers Liability Coverage shall be obtained in the following minimum amounts:

Bodily Injury by Accident - \$500,000 each accident Bodily Injury by Disease - \$500,000 each employee Bodily Injury by Disease - \$500,000 each policy limit

(b) Commercial General Liability Insurance equivalent to, as a minimum, Insurance Services Office form CG 00 01 07 98. The City of Ann Arbor shall be named as an additional insured. There shall be no added exclusions or limiting endorsements specifically for the following coverages: Products and Completed Operations, Explosion, Collapse and Underground coverage or Pollution. Further there shall be no added exclusions or limiting endorsements which diminish the City's protections as an additional insured under the policy. The following minimum limits of liability are required:

\$1,000,000	Each occurrence as respect Bodily Injury Liability or Property
	Damage Liability, or both combined.
\$2,000,000	Per Job General Aggregate
\$1,000,000	Personal and Advertising Injury
\$2,000,000	Products and Completed Operations Aggregate

- (c) Motor Vehicle Liability Insurance, including Michigan No-Fault Coverages, equivalent to, as a minimum, Insurance Services Office form CA 00 01 07 97. The City of Ann Arbor shall be named as an additional insured. There shall be no added exclusions or limiting endorsements which diminish the City's protections as an additional insured under the policy. Coverage shall include all owned vehicles, all non-owned vehicles and all hired vehicles. Further, the limits of liability shall be \$1,000,000 for each occurrence as respects Bodily Injury Liability or Property Damage Liability, or both combined.
- (d) Umbrella/Excess Liability Insurance shall be provided to apply excess of the Commercial General Liability, Employers Liability and the Motor Vehicle coverage enumerated above, for each occurrence and for aggregate in the amount of \$1,000,000.

- (2) Insurance required under subsection (1)(b) and (1)(c) above shall be considered primary as respects any other valid or collectible insurance that the City may possess, including any self-insured retentions the City may have; and any other insurance the City does possess shall be considered excess insurance only and shall not be required to contribute with this insurance. Further, the Contractor agrees to waive any right of recovery by its insurer against the City.
- (3) In the case of all Contracts involving on-site work, the Contractor shall provide to the City before the commencement of any work under this Contract documentation demonstrating it has obtained the above mentioned policies. Documentation must provide and demonstrate an unconditional 30 day written notice of cancellation in favor of the City of Ann Arbor. Further, the documentation must explicitly state the following: (a) the policy number; name of insurance company; name and address of the agent or authorized representative; name and address of insured; project name; policy expiration date; and specific coverage amounts; (b) any deductibles or self-insured retentions which shall be approved by the City, in its sole discretion; (c) that the policy conforms to the requirements specified. An original certificate of insurance may be provided as an initial indication of the required insurance, provided that no later than 21 calendar days after commencement of any work the Contractor supplies a copy of the endorsements required on the policies. Upon request, the Contractor shall provide within 30 days a copy of the policy(ies) to the City. If any of the above coverages expire by their terms during the term of this Contract, the Contractor shall deliver proof of renewal and/or new policies to the Administering Service Area/Unit at least ten days prior to the expiration date.
- (4) Any Insurance provider of Contractor shall be admitted and authorized to do business in the State of Michigan and shall carry and maintain a minimum rating assigned by A.M. Best & Company's Key Rating Guide of "A-" Overall and a minimum Financial Size Category of "V". Insurance policies and certificates issued by non-admitted insurance companies are not acceptable unless approved in writing by the City.

Section 29 - Surety Bonds

Bonds will be required from the successful bidder as follows:

- (1) A Performance Bond to the City of Ann Arbor for the amount of the bid(s) accepted;
- (2) A Labor and Material Bond to the City of Ann Arbor for the amount of the bid(s) accepted.

Bonds shall be executed on forms supplied by the City in a manner and by a Surety Company authorized to transact business in Michigan and satisfactory to the City Attorney.

Section 30 - Damage Claims

The Contractor shall be held responsible for all damages to property of the City or others, caused by or resulting from the negligence of the Contractor, its employees, or agents during the progress of or connected with the prosecution of the work, whether within the limits of the work or elsewhere. The Contractor must restore all property injured including sidewalks, curbing, sodding, pipes, conduit, sewers or other public or private property to not less than its original condition with new work.

Section 31 - Refusal to Obey Instructions

If the Contractor refuses to obey the instructions of the Supervising Professional, the Supervising Professional shall withdraw inspection from the work, and no payments will be made for work performed thereafter nor may work be performed thereafter until the Supervising Professional shall have again authorized the work to proceed.

Section 32 - Assignment

Neither party to the Contract shall assign the Contract without the written consent of the other. The Contractor may assign any monies due to it to a third party acceptable to the City.

Section 33 - Rights of Various Interests

Whenever work being done by the City's forces or by other contractors is contiguous to work covered by this Contract, the respective rights of the various interests involved shall be established by the Supervising Professional, to secure the completion of the various portions of the work in general harmony.

The Contractor is responsible to coordinate all aspects of the work, including coordination of, and with, utility companies and other contractors whose work impacts this project.

Section 34 - Subcontracts

The Contractor shall not award any work to any subcontractor without prior written approval of the City. The approval will not be given until the Contractor submits to the City a written statement concerning the proposed award to the subcontractor. The statement shall contain all information the City may require.

The Contractor shall be as fully responsible to the City for the acts and omissions of its subcontractors, and of persons either directly or indirectly employed by them, as it is for the acts and omissions of persons directly employed by it.

The Contractor shall cause appropriate provisions to be inserted in all subcontracts relative to the work to bind subcontractors to the Contractor by the terms of the General Conditions and all other contract documents applicable to the work of the subcontractors and to give the Contractor the same power to terminate any subcontract that the City may exercise over the Contractor under any provision of the contract documents.

Nothing contained in the contract documents shall create any contractual relation between any subcontractor and the City.

Section 35 - Supervising Professional's Status

The Supervising Professional has the right to inspect any or all work. The Supervising Professional has authority to stop the work whenever stoppage may be appropriate to insure the proper execution of the Contract. The Supervising Professional has the authority to reject all work and materials which do not conform to the Contract and to decide questions which arise in the execution of the work.

The Supervising Professional shall make all measurements and determinations of quantities. Those measurements and determinations are final and conclusive between the parties.

Section 36 - Supervising Professional's Decisions

The Supervising Professional shall, within a reasonable time after their presentation to the Supervising Professional, make decisions in writing on all claims of the City or the Contractor and on all other matters relating to the execution and progress of the work or the interpretation of the contract documents.

Section 37 - Storing Materials and Supplies

Materials and supplies may be stored at the site of the work at locations agreeable to the City unless specific exception is listed elsewhere in these documents. Ample way for foot traffic and drainage must be provided, and gutters must, at all times, be kept free from obstruction. Traffic on streets shall be interfered with as little as possible. The Contractor may not enter or occupy with agents, employees, tools, or material any private property without first obtaining written permission from its owner. A copy of the permission shall be furnished to the Supervising Professional.

Section 38 - Lands for Work

The Contractor shall provide, at its own expense and without liability to the City, any additional land and access that may be required for temporary construction facilities or for storage of materials.

Section 39 - Cleaning Up

The Contractor shall, as directed by the Supervising Professional, remove at its own expense from the City's property and from all public and private property all temporary structures, rubbish and waste materials resulting from its operations unless otherwise specifically approved, in writing, by the Supervising Professional.

Section 40 - Salvage

The Supervising Professional may designate for salvage any materials from existing structures or underground services. Materials so designated remain City property and shall be transported or stored at a location as the Supervising Professional may direct.

Section 41 - Night, Saturday or Sunday Work

No night or Sunday work (without prior written City approval) will be permitted except in the case of an emergency and then only to the extent absolutely necessary. The City may allow night work which, in the opinion of the Supervising Professional, can be satisfactorily performed at night. Night work is any work between 8:00 p.m. and 7:00 a.m. No Saturday work will be permitted unless the Contractor gives the Supervising Professional at least 48 hours but not more than 5 days notice of the Contractor's intention to work the upcoming Saturday.

Section 42 - Sales Taxes

Under State law the City is exempt from the assessment of State Sales Tax on its direct purchases. Contractors who acquire materials, equipment, supplies, etc. for incorporation in City projects are not likewise exempt. State Law shall prevail. The Bidder shall familiarize itself with the State Law and prepare its Bid accordingly. No extra payment will be allowed under this Contract for failure of the Contractor to make proper allowance in this bid for taxes it must pay.

Section 43

CONTRACTOR'S DECLARATION

I hereby declare that I have not, during the period ______, 20___, to _____, 20____, to _____, 20____, performed any work, furnished any materials, sustained any loss, damage or delay, or otherwise done anything in addition to the regular items (or executed change orders) set forth in the Contract titled ______, for which I shall ask, demand, sue for, or claim compensation or extension of time from the City, except as I hereby make claim for additional compensation or extension of time as set forth on the attached itemized statement. I further declare that I have paid all payroll obligations related to this Contract that have become due during the above period and that all invoices related to this Contract received more than 30 days prior to this declaration have been paid in full except as listed below.

There is/is not (Contractor please circle one and strike one as appropriate) an itemized statement attached regarding a request for additional compensation or extension of time.

Contractor

Date

Ву _____ (Signature)

Its _____(Title of Office)

Past due invoices, if any, are listed below.

Section 44

CONTRACTOR'S AFFIDAVIT

The undersigned Contractor,	, represents that on
, 20, it was awarded a contract by the City of Ann Arbor, Michigan to	under
the terms and conditions of a Contract titled	The Contractor
represents that all work has now been accomplished and the Contract is co	mplete.

The Contractor warrants and certifies that all of its indebtedness arising by reason of the Contract has been fully paid or satisfactorily secured; and that all claims from subcontractors and others for labor and material used in accomplishing the project, as well as all other claims arising from the performance of the Contract, have been fully paid or satisfactorily settled. The Contractor agrees that, if any claim should hereafter arise, it shall assume responsibility for it immediately upon request to do so by the City of Ann Arbor.

The Contractor, for valuable consideration received, does further waive, release and relinquish any and all claims or right of lien which the Contractor now has or may acquire upon the subject premises for labor and material used in the project owned by the City of Ann Arbor.

This affidavit is freely and voluntarily given with full knowledge of the facts.

Contractor	Date		
By (Signature)	-		
Its(Title of Office)	-		
Subscribed and sworn to before me, on t	_ day of _ County, Michigan	<u>,</u> 20	
Notary Public		_ ,, ,	
County, MI My commission expires on:			

STANDARD SPECIFICATIONS

All work under this contract shall be performed in accordance with the Public Services Department <u>Standard Specifications</u> in effect at the date of availability of the contract documents stipulated in the Bid. All work under this Contract which is not included in these Standard Specifications, or which is performed using modifications to these Standard Specifications, shall be performed in accordance with the Detailed Specifications included in these ontract documents.

A copy of the Public Services Department Standard Specifications may be purchased from the Engineering Division, (Fourth Floor, City Hall, Ann Arbor, Michigan), for \$35.00 per copy. In addition, a copy of these Standard Specifications is available for public viewing at the Engineering Division office, for review Monday through Friday between the hours of 8:30 a.m. and 4:00 p.m.

Copies of the Standard Specifications can also be downloaded from the web link:

http://www.a2gov.org/government/publicservices/project_management/privatedev/pages/standa rdspecificationsbook.aspx.

DETAILED SPECIFICATION FOR PROJECT SCHEDULE

Examination of Plans, Specifications, and Work Site: Bidders shall carefully examine the Bid Form, plans, specifications and the work site until the Bidder is satisfied as to all local conditions affecting the contract and the detailed requirements of construction. The submission of the bid shall be considered prima facie evidence that the Bidder has made such examination and is satisfied as to the conditions to be encountered in performing the work and all requirements of the contract.

The entire work under this Contract shall be completed in accordance with, and subject to, the scheduling requirements as outlined below, and all other requirements of the Contract Documents.

- 1. By no later than **May 1, 2016** the Contractor shall submit a detailed schedule of work for the Engineer's review and approval. The proposed schedule must fully comply with the scheduling requirements contained in this Detailed Specification. The Contractor shall update the approved work schedule each week and present it to the Engineer at the weekly progress meeting.
- 2. The Contractor will receive two (2) copies of the Contract, for his/her execution, on or before **May 16, 2016**. The Contractor shall properly execute both copies of the Contract and return them, with the required Bonds and Insurance Certificate, to the City by **May 26, 2016**.
- 3. Contractor may begin construction on or before **May 30, 2016** and only after receiving the copy of executed contract documents and the Notice to Proceed from the City. Appropriate time extensions shall be granted if the Notice to Proceed is delayed due to the circumstances controlled by the City.
- 4. By October 14, 2016 or within one-hundred and Thirty-seven (137) calendar days from the date of Notice to Proceed for the work on Redwood, Springbrook and Nordman, the Contractor must install the new water main; all of the required service leads to the water main and complete all the remaining work under this Contract for Springwater Subdivision Improvements Project Phase II including, but not limited to installation of the storm water sand filters, the restoration of all disturbed areas, permanent placement of hot mix asphalt and/or concrete, and the removal of any and all traffic control devices. Failure to complete all work as specified herein within the times specified herein, including time extensions granted thereto as determined by the Engineer, shall entitle the City to deduct from the payments due the Contractor, \$350.00 in "Liquidated Damages", and not as a penalty, for each and every calendar day beyond the allowed number of calendar days to complete the above specified work.

The Contractor may propose to adjust the limits or sequencing of construction in order to complete the work more efficiently. Changes to the recommended construction sequence must be approved in writing by the Engineer prior to construction and must assure all required coordination with other projects and time lines.

Time is of the essence in the performance of the work of this contract. The Contractor is expected to mobilize sufficient personnel and equipment, and work throughout all authorized hours in order to complete the project by the final completion date. Costs for the Contractor to organize, coordinate, and schedule all of the work of the project, will not be paid for separately, but shall be included in the bid price of the Contract Item "General Conditions."

Failure to complete all work as specified herein within the times specified herein, including time extensions granted thereto as determined by the Engineer, shall entitle the City to deduct from the payments due the Contractor, **\$500.00** in Liquidated Damages, and not as a penalty, for delays in the

completion of the work for each and every calendar day beyond the "Calendar Days to Complete" for each sub-phase, as detailed in the table shown below.

Liquidated Damages will be assessed until the required work is completed in the current construction season. If, with the Engineer's approval, work is extended beyond seasonal limitations, the assessment of Liquidated Damages will be discontinued until the work is resumed in the following construction season.

PHASING SEQUENCE

Begin road construction on Redwood, Springbrook and Nordman once all new water mains for each stage has passed all required hydrostatic and bacteriological testing and all service leads for that stage have been transferred and are in operation.

In order to allow sufficient time to complete the road construction phase of the project, any water main installation not begun by **September 1, 2016** may, at the sole discretion of the Engineer, be postponed until the following construction season, or eliminated from this Contract entirely. If any portion of the project is postponed or eliminated, the Contractor must still complete all work on the remaining portion of the project, including paving up through the wearing course, within the current construction season. The Contractor will not be entitled to receive any additional compensation for the elimination or postponement of work from the enactment of this contract clause.

MEASUREMENT AND PAYMENT

If the construction contract is not completed within the estimated 137 consecutive calendar days, and any extensions of time granted thereto, at the sole discretion of the City of Ann Arbor, this Contract may be terminated with no additional compensation due to the Contractor, and the Contractor may be forbidden to bid on future City of Ann Arbor projects for a period of at least three (3) years. If the Engineer elects to terminate the Contract, contract items paid for on a Lump Sum basis shall be paid up to a maximum percentage equal to the percentage of the contract work that has been completed.

Costs for the Contractor to organize, coordinate, and schedule all of the work of the project, will not be paid for separately, but shall be included in the bid price of the Contract Item "General Conditions, Max.\$_____." If the City elects to terminate this Construction Contract due to non-performance, contract items paid for on a Lump Sum basis will be pro-rated based on percentage equal to the percentage of the contract work completed.

DETAILED SPECIFICATION FOR MAINTENANCE OF TRAFFIC

DESCRIPTION

Traffic shall be maintained in accordance with the City of Ann Arbor Public Services Department Standard Specifications except as specified in Sections 104.11, 812, and 922 of the Michigan Department of Transportation (MDOT) 2012 Standard Specifications for Construction, the Michigan Manual of Uniform Traffic Control Devices, Latest Revised Edition (MMUTCD) and as amended herein.

The Contractor shall furnish, erect, maintain and, upon completion of the work, remove all traffic control devices and barricade lights within the project and around the perimeter of the project for the safety and protection of local traffic. This includes, but is not limited to, advance, regulatory, and warning signs; barricades and channeling devices at intersecting streets on which traffic is to be maintained; barricades at the ends of the project and at right-of-way lines of intersecting streets; changeable message signs; lighted arrow boards, and moving traffic control devices for construction operations. Payment shall be paid for as "Temporary Traffic Devices".

MATERIALS

The materials and equipment shall meet the requirements specified in the corresponding sections of the MDOT 2012 Standard Specifications for Construction and MMUTCD.

Maintenance of Local Traffic

Unless otherwise indicated on the plans, all side roads shall not be closed to through traffic except during construction operations of short duration and only upon written approval of the Engineer.

Local access shall be maintained at all times for emergency vehicles, refuse pick-up, mail delivery and ingress/egress to private properties.

Contractor must accommodate the safe access to the residential buildings and businesses located within construction area.

A lane-closure permit shall be obtained by the Contractor from the City Transportation Division, at least 48 hours in advance of any proposed lane or street closing.

The hours of work on all Local streets are 7:00 a.m. to 8:00 p.m., Monday through Saturday, or as specified on the lane-closure permit. No equipment will be allowed in the street before or after these hours. Local streets may only be closed to through traffic (local access only) with written authorization of the Engineer. Work must be completed each day such that all streets are re-opened to through traffic by 8:00 p.m. unless otherwise specified, directed, or authorized in writing by the Engineer. All major changes in traffic control shall be made either between 9:30 a.m. and 3:30 p.m., or between 7:00 p.m. and 6:30 a.m. in order to minimize interference with rush-hour traffic. All traffic controls must be in-place and ready for traffic each day by 6:30 a.m. and 3:30 p.m.

Driveways shall not be blocked for extended periods of time unless arrangements can be made with the affected property owner(s). When it becomes necessary to temporarily block driveways, the Contractor shall notify the affected property owners in advance to coordinate the work and allow sufficient time for vehicles to vacate from properties. It may be necessary to allow for vehicles to temporarily park in the roadway at locations that do not interfere with the Contractor's work. During these periods the owners of the respective vehicles must be available to, with proper notice, move their vehicles if it becomes necessary to accommodate the work.

The Contractor shall maintain pedestrian traffic at all times covered under the pay item "General Conditions". For maintaining normal pedestrian traffic while performing sidewalk and driveway repair, Type I barricades shall be placed by the Contractor, as directed by the Engineer. "Sidewalk Closed"

and/or "Cross Here" signs shall be placed, by the Contractor, when directed by the Engineer.

During the construction of the water main, storm sewer, and road reconstruction, parking of residences in the construction area will not be allowed. Temporary "No Parking" signs will be supplied by the City. Any vehicle parked in the construction zone shall be ticketed and towed at the owner's expense.

At times when it becomes necessary to temporarily obstruct local traffic during the performance of the work, the Contractor shall provide traffic regulation in conformance with Chapter 6E of the MMUTCD. A minimum of two traffic regulators are required. The cost of traffic regulation shall be included in the contract pay item "Temporary Traffic Devices"

The Contractor shall use quantities of dust palliative, maintenance aggregate, and cold patching mixture for use as temporary base, surfacing, and dust control at utility crossings, side roads and driveways (wherever required to maintain traffic), and where directed by the Engineer to maintain local access. The cost for the use of dust palliative, maintenance aggregate and HMA wedging mixture, as required and directed by the Engineer for maintenance of traffic and local access, shall be included in contract pay item "Item No 201, General Conditions, Max. §_____" and it will not be paid for separately.

Maintain access to all mailboxes for users and the U.S. Postal Service at all times. Mailboxes and newspaper boxes that are in the right of way where construction is to be performed shall be removed and reset immediately in a temporary location near the construction area that is approved by the Engineer. The Contractor may propose the temporary relocation of mail boxes, subject to the approval of the Engineer. In either case, the temporary relocation of mail boxes will not be paid for separately. There are 34 mailboxes located within the project grading limits that may need to be temporarily relocated and then re-established in their permanent locations. Upon completion of the construction, all mailboxes and newspaper boxes, including their supports, shall be repositioned in their permanent locations, outside of sand filters, as approved by the Engineer. This work shall be included in the contract unit price for the contract pay item "Item No 201, General Conditions, Max. \$_____" and it will not be paid for separately.

The Contractor shall perform the work of this Contract while maintaining traffic in accordance with the Contract Documents as specified herein. No traffic shall be allowed on newly placed asphalt surfaces until rolling has been satisfactorily completed and the surface has cooled sufficiently to prevent damage from traffic. This is to be accomplished by traffic regulators and by relocating traffic control devices to prevent traffic from entering the work area until such time that it can be safely maintained without damaging the new construction. The Contractor shall provide traffic regulators in sufficient number to maintain traffic as described herein, and to keep traffic off sections being surfaced, and provide for safe travel at all times as directed by the Engineer.

Each pressure distributor, paver and roller shall be equipped with at least one approved flasher light which shall be mounted on the equipment so as to give a warning signal ahead and behind.

There may be areas where the Engineer directs the paving of less than the full width of a phase to stagger the paving joints and to accommodate changes in crown and/or cross-sectional dimensions/locations. In these locations the gravel base courses shall be constructed to the full area of the phase, and the Contractor shall place traffic control devices on the base course grade as necessary, and shall place, maintain, and remove maintenance aggregate (MDOT 21AA) all as necessary, and as directed by the Engineer, to maintain local traffic to side streets and drives.

The City will not allow any shut down of existing water mains without prior written approval of construction methods and timing of shut down, by the City of Ann Arbor and the Engineer. All water main valves are to be operated by City of Ann Arbor personnel.

The Contractor shall place portable, changeable message signs a minimum of one week prior to the start of construction in locations indicated by the Engineer.

DETAILED SPECIFICATION FOR

ITEM #201 - GENERAL CONDITIONS, MAX. \$150,000

DESCRIPTION

This item shall include all work described and required by the Plans and Specifications for which no item of work is listed in the Bid Form, including but not limited to:

- Scheduling and organization of all work, subcontractors, suppliers, testing, inspection, surveying, and staking
- Coordination of, and cooperation with, other contractors, agencies, departments, and utilities
- Protection and maintenance of Utilities
- Placing, maintaining, and removing all soil erosion and sedimentation controls (as specified or as shown on project plans)
- Maintaining drainage
- Maintaining driveway drive openings, sidewalks, bike paths, mail deliveries, and solid waste/recycle pick-ups. This includes the placement and maintenance of gravel in driveway openings as directed by the Engineer
- Storing all materials and equipment off lawn areas
- Temporary relocation and final replacement/re-setting of mailboxes
- Site clean-up
- Coordination efforts to furnish various HMA mixtures as directed by the Engineer
- Coordination efforts to furnish and operate various-size vehicles/equipment as directed by the Engineer
- Furnishing and operating vacuum-type street cleaning equipment a minimum of once per week or more frequently as directed by the Engineer
- Furnishing and operating vacuum-type utility structure cleaning equipment
- Furnishing and operating both vibratory plate and pneumatic-type ("pogo-stick") compactors
- Furnishing and operating a backhoe during all work activities
- Furnishing and operating a jackhammer and air compressor during all work activities
- Noise and dust control
- Mobilization(s) and demobilization(s)
- Furnishing submittals and certifications for materials and supplies
- Disposing of excavated materials and debris
- Removal of shrubs, brush, and trees less than 8" diameter as directed by Engineer
- Trimming of trees to accommodate intersection sight distance as shown on plans and directed by Engineer.
- Fencing to protect excavation over 1' in depth during non-work hours and trees as shown on plans or as directed by the Engineer. The fencing must be a minimum of 36" high, be constructed of orange HDPE material, and reasonably secured to prevent access.

- All miscellaneous and incidental items such as overhead, insurance, and permits.
- Meeting all requirements relating to Debarment Certification, Davis Bacon Act, and Disadvantaged Business Enterprise, and providing the necessary documentation.

MEASUREMENT AND PAYMENT

This item of work will be paid for on a pro rata basis at the time of each progress payment. Measurement will be based on the ratio between work completed during the payment period and the total contract amount. When all of the work of this Contract has been completed, the measurement of this item shall be 1.0 Lump Sum, minus any deductions incurred for inadequate performance as described herein. This amount will not be increased for any reason, including extensions of time, extras, and/or additional work.

The completed work as measured for this item of work will be paid for at the Contract Unit Price for the following Contract (Pay) Item:

PAY ITEM

PAY UNIT Lump Sum

General Conditions, Max. \$150,000

The unit price for this item of work shall include all labor, material, and equipment costs to perform all the work specified in the Standard Specifications and as modified by this Detailed Specification.

DETAILED SPECIFICATION FOR ITEM #202 – DIGITAL AUDIO VISUAL COVERAGE

DESCRIPTION

This work shall include digital audiovisual record of the physical, structural, and aesthetic conditions of the construction site and adjacent areas as provided herein. This work will be performed for the entire project limits for Phase 2014 prior to the start of construction.

The audio-visual record shall be:

- 1. Of professional quality, providing a clear and accurate audio and visual record of existing conditions.
- 2. Prepared within the four (4) week period immediately prior to the start of construction
- 3. Furnished to the Engineer a minimum of one (1) week prior to bringing any materials or equipment within the areas described in this Detailed Specification.
- 4. Carried-out under the supervision of the Engineer.

The Contractor shall furnish one (1) copy of the completed audiovisual record to the Engineer. An index of the footage shall be included, including the street and house number, which will enable any particular area of the project to be easily found. This includes indexing the files according to street. The Contractor shall retain a second copy of the audiovisual record for his/her own use.

Any portion of the record determined by the Engineer to be unacceptable for the documentation of existing conditions shall be recorded again at the Contractor's sole expense prior to mobilizing onto the site.

PRODUCTION

The audio-visual record shall be completed in accordance with the following minimum requirements:

- 1. DVD Format, No Editing The audio-visual record shall be done in color using equipment that allows audio and visual information to be recorded. Editing of the digital record, other to provide stationing and annotation on address, shall not be allowed and the speed and electronics of the videotaping equipment and DVD shall be equal to the 1080p video-recording standard.
- 2. Perspective / Speed / Pan / Zoom To ensure proper perspective, the distance from the ground to the camera lens shall not be less than 5 feet and the recording must proceed in the general direction of travel at a speed not to exceed 48 feet per minute. Pan and zoom rates shall be controlled sufficiently so that playback will ensure quality of the object viewed.
- 3. Display The recording equipment shall have transparent time, date stamp and digital annotation capabilities. The final copies of the tape shall continuously and simultaneously display the time (hours:minutes:seconds) and the date (month/date/year) in the upper left-hand corner of the frame. Accurate project stationing, where applicable, shall be included in the lower half of the frame in standard format (i.e. 1+00). Below the stationing periodic information is to be shown, including project name, name of area shown, street address, direction of travel, viewing direction, etc.

If in the event, the stationing has not been established on-site, refer to the plans and approximate the proposed stationing.

4. Audio Commentary / Visual Features – Locations relative to project limits and landmarks must be identified by both audio and video means at intervals no less frequent than 100 feet along the recording route. Additional audio commentary shall be provided as necessary during recording to describe streets, buildings, landmarks, and other details, which will enhance the record of existing conditions.

5. Visibility / Ground Cover – The recording shall be performed during a time of day when good visibility is available. Recording shall not be performed during periods of precipitation or when snow, leaves, or other natural debris obstruct the area being recorded. The Contractor shall notify the Engineer in writing in the event that the weather or snow cover is anticipated to cause a delay in recording the audio-visual record.

COVERAGE

The audio-visual record coverage shall include the following:

- 1. General Criteria <u>This general criteria shall apply to all recording</u> and shall include all areas where construction activities will take place or where construction vehicles or equipment will be operated or parked and or where materials will be stored. The recording shall extend an additional 50 feet outside of all areas of construction. The recording shall include all significant, existing man-made and natural features including driveways, sidewalks, utility covers, utility markers, utility poles, other utility features, traffic signal structures and features, pubic signs, private signs, fences, landscaping, trees, shrubs, other vegetation, and other similar or significant features.
- 2. Other Areas The Contractor shall record at his sole expense other areas where, in his/her opinion, the establishment of a record of existing conditions is warranted. The Contractor shall notify the Engineer in writing of such areas.
- 3. Street List This item shall include the recording of all of the streets as listed in the Detailed Specification for Progress Schedule and Construction Limits.

The Engineer may direct the recording of other minor areas not specified herein at the Contractor's sole expense.

AUDIOVISUAL RECORDING SERVICES

The following companies are known to be capable of providing the audio-visual recording services required by this Detailed Specification and shall be utilized, unless the Contractor receives prior written approval from the Engineer to utilize another company of comparable or superior qualifications.

- Construction Video Media
- Midwest Company
- Topo Video, Inc.
- Video Media Corp

MEASUREMENT AND PAYMENT

The completed work as measured for these items of work will be paid for at the Contract Unit Prices for the following Contract (Pay) Items:

PAY ITEM

PAY UNIT Lump Sum

Digital Audiovisual Coverage

Audiovisual Record Coverage shall include all labor, equipment, and materials required to perform the recording and to provide the finished audio-visual record to the Engineer. The unit price includes recording the entire project limits, for each and every street, as described above.

DETAILED SPECIFICATION FOR ITEM #203 - MINOR TRAFFIC DEVICES, MAX. \$6,000

DESCRIPTION

The work of Temporary Traffic Devices shall consist of protecting and maintaining vehicular and pedestrian traffic as shown on the plans, in the Maintenance of Traffic specification, and as directed by the Engineer, in accordance with Sections 103.05, 103.06, and 812 of the 2012 MDOT Standard Specifications for Construction; Part 6 of the Michigan Manual of Uniform Traffic Control Devices, Latest Revised Edition (MMUTCD); and the City Standard Specifications, except as modified herein. These devices include, but not limited to, advance, regulatory, and warning signs; barricades and channeling devices at intersecting streets on which traffic is to be maintained; barricades at the ends of the project and at right-of-way lines of intersecting streets; changeable message signs; lighted arrow boards; sign/signal covers and pavement marking cover tape for construction operations.

The work of Minor Traffic Devices shall include, but not be limited to:

- The furnishing and operating of miscellaneous signs, warning devices, flag-persons, and cones;
- The operation of additional signs furnished by the City;
- Furnishing and installing meter bags;
- Coordinating with the City to have meter heads removed and reinstalled;
- Maintaining pedestrian traffic;
- Temporarily covering traffic controls;
- Temporarily covering existing signs as directed;
- Any and all other miscellaneous and/or incidental items which are necessary to properly perform the work.

The Contractor shall maintain vehicular and pedestrian traffic during the work by the use of flag-persons, channelizing devices, and signs as necessary, as directed by the Engineer, and in accordance with MMUTCD. Typical applications for maintaining pedestrian traffic in accordance with the MMUTCD are included in this detailed specification.

MATERIALS, EQUIPMENT, AND CONSTRUCTION METHODS

General

Materials and equipment shall meet the requirements specified in the above-designated sections of the MDOT Standard Specifications.

All temporary traffic/pedestrian control devices furnished by the Contractor shall remain the property of the Contractor. The City shall not be responsible for stolen or damaged signs, barricades, barricade lights or other traffic maintenance items. The Contractor shall replace missing traffic control devices immediately, at no additional cost to the City.

All existing signs, and signs erected by the City of Ann Arbor on this project shall be preserved, protected, and maintained by the Contractor. Existing City owned signs which are damaged by the Contractor during the work will be repaired by the City at the Contractor's expense.

The Contractor shall temporarily cover conflicting traffic and/or parking signs when directed by the Engineer.

When traffic control devices have been damaged by, or due to, the negligence of the Contractor, his subcontractors or material suppliers, the traffic control devices shall be replaced at the Contractor's expense.

Lighted Plastic Drums; Barricades; Temporary Signs; Portable Changeable Message Signs; Lighted Arrow Boards; Pavement Marking Cover Tape; Temporary Pavement Markings

The Contractor shall furnish and operate these items as directed by the Engineer.

Traffic control devices meeting current MDOT and MMUTCD specifications shall be used on this project.

Lighted plastic drums shall be sufficiently ballasted to minimize tipping.

Type I and III barricades shall have standard orange-and-white stripes on both sides of the barricade.

Sufficient signs shall be provided by the Contractor to ensure the safety of the workers and the general public in accordance with the current MMUTCD.

"Road Work Ahead" warning signs shall be placed, as indicated on the Plans, or as directed by the Engineer, prior to the start of work, regardless of the nature, magnitude or duration of the work.

Removable black pavement marking cover tape shall be used to cover conflicting pavement markings as directed by the Engineer.

Temporary pavement markings may be used within transition areas as directed by the Engineer and shall be removable.

MEASUREMENT AND PAYMENT

This item of work will be paid for on a pro rata basis at the time of each progress payment. Measurement will be based on the ratio between work completed during the payment period and the total contract amount. When all of the work of this Contract has been completed, the measurement of this item shall be 1.0 Lump Sum.

The completed work as measured for this item of work will be paid for at the Contract Unit Price for the following Contract (Pay) Item:

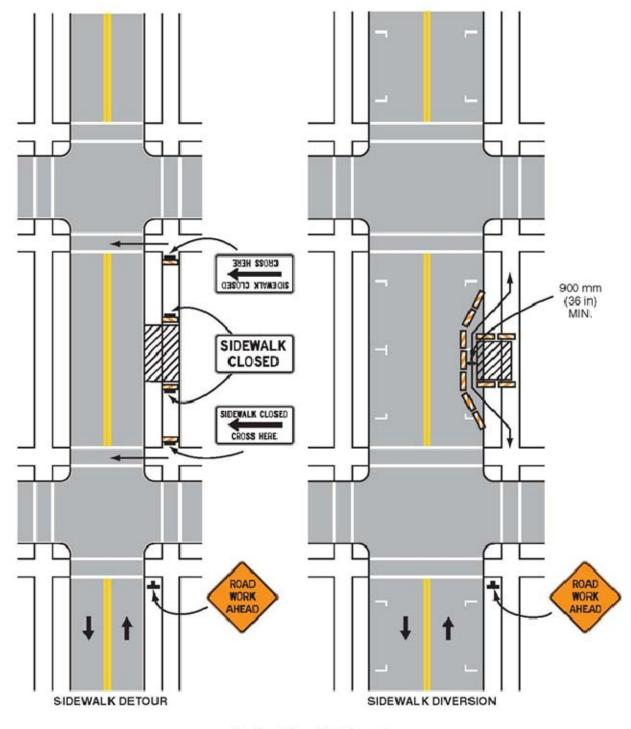
PAY ITEM

PAY UNIT

Minor Traffic Devices, Max \$6,000

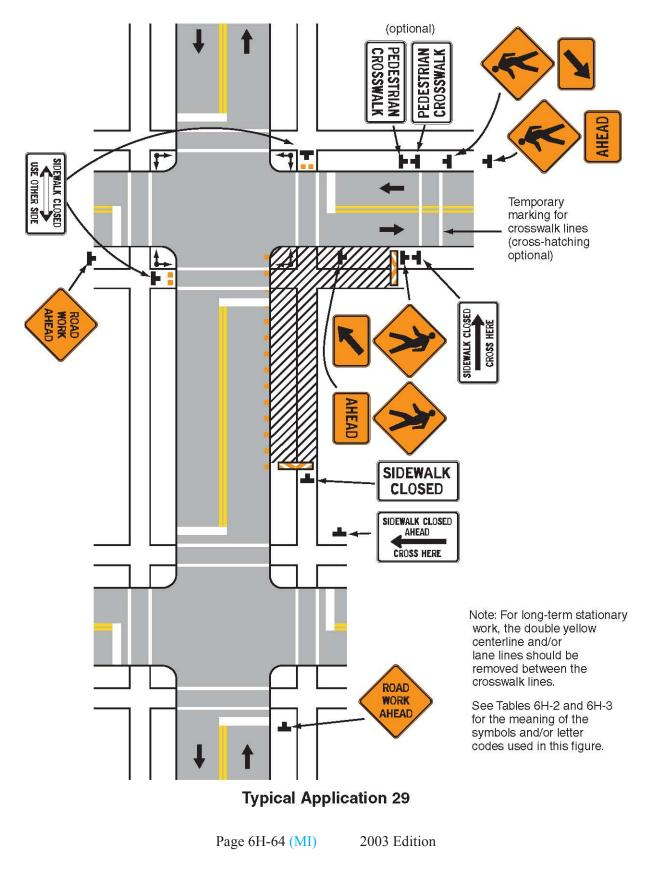
Lump Sum

The unit price for this item of work shall include all labor, material, and equipment costs to perform all the work specified in the Standard Specifications and as modified by this Detailed Specification.



Typical Application 28

Note: See Tables 6H-2 and 6H-3 for the meaning of the symbols and/or letter codes used in this figure. Page 6H-62 (MI)2011 Edition



DETAILED SPECIFICATION FOR ITEM #204 – CLEAN-UP AND RESTORATION, SPECIAL

DESCRIPTION

This item of work shall conform to Division IX, Section II, Clean-Up & Restoration of the Public Services Area Standard Specifications, except as specified herein.

This work shall include the removal of all surplus materials from the site including; but not limited to; tools, dirt, rubbish, construction debris, and excess excavated material. This work shall also include the restoration of all existing lawn areas, road surfaces, culverts, drives, and sidewalks disturbed by the work. This work includes placing topsoil, fertilizer, seeding, and furnishing and installing mulch blankets on all disturbed areas as approved by the Engineer except for sand filter areas, which have separate surface restoration pay items. Mulch blankets are required on all seeded areas.

MATERIALS

The materials shall meet the requirements specified in the MDOT 2012 Standard Specifications as designated, as specified herein, and as approved by the Engineer:

- Seed shall be THM (Turf Loamy to Heavy) seed mixture as described in MDOT Table 816-1.
- Fertilizers shall be a Class A. The percentages by weight shall be 12- 12- 12, or as approved by the Engineer.
- Water used shall be obtained from fresh water sources and shall be free from injurious chemicals and other toxic substances.
- Mulch blankets shall be High Velocity Straw Mulch Blankets as specified in MDOT section 917.

MAINTENANCE AND ACCEPTANCE

It is the responsibility of the Contractor to establish a dense lawn of permanent grasses, free from mounds and depressions prior to final acceptance and payment of this project. Any portion of a seeded area that fails to show a uniform germination shall be reseeded. Such reseeding shall be at the Contractor's expense and shall continue until a dense lawn is established. The Contractor is responsible for restoring all areas disturbed by his construction.

The Contractor shall maintain all lawn areas until they have been accepted by the Engineer. Lawn maintenance shall begin immediately after the grass seed is in place and continue until final acceptance with the following requirements:

Lawns shall be protected and maintained by watering, mowing, and reseeding as necessary, until the period of time when the final acceptance and payment is made by the Engineer for the project, to establish a uniform, weed-free, stand of the specified grasses. Maintenance includes furnishing and installing additional topsoil, and reseeding all as may be required to correct all settlement and erosion until the date of final acceptance.

Damage to seeded areas resulting from erosion shall be repaired by the Contractor at the Contractor's expense. Scattered bare spots in seeded areas will not be allowed over three (3) percent of the area nor greater than 6"x 6" in size.

When the above requirements have been fulfilled, the Engineer will accept the lawn.

Cleanup and Restoration must be performed upon the completion of each stage of work and not as one single operation at the completion of the entire project.

MEASUREMENT AND PAYMENT

Measurement and payment for this item of work shall conform to Division IX, Section 2, Clean-Up & Restoration of the Public Services Area Standard Specifications except as modified herein.

The completed work for "Clean-Up & Restoration, Special" will be paid for on a lump sum (LS) basis. 80% of said lump sum shall be paid upon completion and approval of the site by the Engineer. By May 31st of the year following the completion of the project, the Engineer will inspect the seeded turf to ensure that the end product is well established; weed free, and in a growing and vibrant condition. If the Engineer determines that the restored areas meet the project requirements, the remaining 20% of the lump sum will be paid. If the Engineer determines that the restored areas do not meet the project requirements, the Contractor will continue with any and all measures necessary to meet the project requirements. All costs associated with the remedial measures shall be borne entirely by the Contractor.

Pay Item

Clean-Up & Restoration, Special

Pay Unit

LS

Springwater Subdivision Phase II 2015 DS-15

PAY ITEM

"No Parking" Signs

MEASUREMENT AND PAYMENT

DETAILED SPECIFICATION FOR ITEM #205 - "NO PARKING" SIGNS

DESCRIPTION

This work shall consist of installing, maintaining and removing of "No Parking" signs and posts, as outlined herein and as referenced on the plans. "No Parking" signs shall be installed in accordance with the Public Services Department Standard Specifications and the most recent version of the Michigan Manual of Uniform Traffic Control Devices (MMUTCD).

MATERIAL

All materials for this work shall conform to the requirements of the Public Services Department Standard Specifications.

CONSTRUCTION METHODS

Prior to the commencement of any construction activity, the Contractor will be required to place "No Parking" signs where directed by the Engineer. The Contractor shall obtain a permit for "Permission to Prohibit On-Street Parking" from the City of Ann Arbor Project Management Unit. This permit shall be obtained a minimum of 48 hours prior to the posting of "No Parking" signs.

The City will furnish "No Parking" signs to the Contractor at no cost. The Contractor shall furnish the signposts and shall securely bolt the signs to the signposts as directed by the Engineer. The Contractor shall install the signposts at least two feet deep into the ground, and there shall be a minimum 6-foot and maximum 7-foot clearance maintained between the bottom of the sign and the ground. The signs are to be placed at 150-foot intervals (or as necessary) to eliminate parking in the construction area.

The installation of "No Parking" signs shall be in accordance with the permit. "No Parking" signs shall be installed by the Contractor, as directed by the Engineer, at least 24 <u>hours</u> prior to the proposed start-of-work/enforcement date. "No Parking" signs shall be returned to the City at the completion of the work. The cost of unreturned signs will be backcharged to the Contractor. "No Parking" signs shall be covered by the Contractor, thereby allowing on-street parking, until between 24 and 36 hours prior to the start of the work. "No Parking" signs shall be covered by the Contractor whenever there is no work being performed for a period of time longer than 72 hours.

The unit price for this item of work shall include all labor, material, and equipment costs to perform all the work specified in the Standard Specifications and as modified by this Detailed Specification.

"No Parking" signs will be measured as the maximum number installed on each street at any one time. The unit price includes the removal and return of "No Parking" signs to the City upon completion of the project. The Contractor shall be backcharged for the replacement costs for damaged or unreturned signs.

PAY UNIT

Each

Eac

DETAILED SPECIFICATION FOR STANDARD CONTRACT LANGUAGE FOR CLEAN WATER AND DRINKING WATER STATE REVOLVING FUND PROJECTS

Description

Davis-Bacon

This project will receive financing with assistance from the State of Michigan Clean Water Revolving Funds and must comply with P.L. 111-88, which requires compliance with the Davis Bacon Act and adherence to the current U.S. Department of Labor Wage Decision. Attention is called to the fact that not less than the minimum salaries and wages as set forth in these Contract Documents (see General Decision included in Appendix A) must be paid on this project. The Contractor on the job site must post the General Wage Decision, including modifications. A copy of the Federal Labor Standards Provisions is included and is hereby a part of this contract.

The appropriate Wage Decision was obtained from the United States Department of Labor (DOL) at: <u>http://www.access.gpo.gov/davisbacon/index.html</u>.

At the request of the City, any contractor or subcontractor shall provide satisfactory proof of compliance with this specification, including certified payrolls and wage rate interviews.

Notwithstanding any other provision of this contract, any failure to comply with the requirements of this Detailed Specification by the Contractor, shall permit the City to recover as damages, and not as penalty, against the Contractor any loss, expense or cost (including without limitation, attorney's fees) incurred by the City resulting from any such failure (including without limitation any impairment or loss of funding, whether in whole or in part, from the State or any damages owed to the State by the City).

Disadvantaged Business Enterprises (DBE)

Prime contractors bidding on this project must follow, document, and maintain documentation of their Good Faith Efforts, as outlined in Appendix A, to ensure that Disadvantaged Business Enterprises (DBEs) have the opportunity to participate in the project by increasing DBE awareness of procurement efforts and outreach. Bidders must make the Good Faith Efforts outlined in Appendix A, for any work that will be subcontracted. This documentation must be submitted with bid documents. <u>Bids that fail to provide Good Faith Efforts</u>, as outlined in Appendix A, upon bid opening will be rejected as non-responsive and will not be considered for award.

American Iron and Steel Contract Language

The Contractor acknowledges to and for the benefit of the city of City of Ann Arbor ("Purchaser") and the Michigan Department of Environmental Quality (the "State") that it understands the goods and services under this Agreement are being funded with monies made available by the State Revolving Fund and/or the Drinking Water Revolving Fund and such law contains provisions commonly known as "American Iron and Steel (AIS);" that requires all iron and steel products used in the project be produced in the United States ("AIS Requirements") including iron and steel provided by the Contractor pursuant to this Agreement.

The Contractor hereby represents and warrants to and for the benefit of the Purchaser and the State that (a) the Contractor has reviewed and understands the AIS Requirements,

(b) all iron and steel used in the project will be and/or have been produced in the United States in a manner that complies with the AIS Requirements, unless a waiver of the requirements is approved or the State made the determination in writing that the AIS Requirements do not apply to the project, and (c) the Contractor will provide any further verified information, certification or assurance of compliance with this paragraph, or information necessary to support a waiver of the AIS requirements, as may be requested by the Purchaser. Notwithstanding any other provision of this Agreement, any failure to comply with this paragraph by the Contractor shall permit the Purchaser or State to recover as damages against the Contractor any loss, expense or cost (including without limitation attorney's fees) incurred by the Purchaser or State resulting from any such failure (including without limitation any impairment or loss of funding, whether in whole or in part, from the State or any damages owed to the State by the Purchaser). While the Contractor has no direct contractual privity with the State, as a lender to the Purchaser for the funding of its project, the Purchaser and the Contractor agree that the State is a third-party beneficiary and neither this paragraph (nor any other provision of this Agreement necessary to give this paragraph force or effect) shall be amended or waived without the prior written consent of the State.

Measurement and Payment

All costs associated with complying with the requirements of this Detailed Specification will not be paid for separately, but shall be included in the item of work "General Conditions."

Please note that the following appended documents are part of this Detailed Specification:

Appendix A: Standard Contract Language for Clean Water and Drinking Water State Revolving Fund

DETAILED SPECIFICATION FOR COORDINATION AND COOPERATION WITH OTHERS AND WORK BY OTHERS

The Contractor is reminded as to the requirements of article 104.07 of the 2012 edition of the MDOT Standard Specifications, "Cooperation by the Contractor."

The Contractor shall directly coordinate his/her work with individual City Departments/Divisions/Units.

The Contractor is hereby notified that the City of Ann Arbor Field Services Unit may be installing traffic control conduits, traffic signal sensors, and the like, at various locations.

No additional compensation will be paid to the Contractor, and no adjustments to contract unit prices will be made, due to delays and/or the failure of others in the performance of their work, nor for delays due to the encountering of existing utilities that are, or are not, shown on the Plans.

The following Utility Owners may have overhead and/or underground facilities located within the Right-of-Way:

The City of Ann Arbor DTE - MichCon (Michigan Consolidated Gas Company) DTE - Edison (Detroit Edison Company) SBC - (Ameritech) Comcast MCI Communications Sprint Communications The University of Michigan

On all projects:

"3 Working Days before you Dig - Call MISS DIG - Toll Free" Phone No. 1-800-482-7171.

The Owners of public or private utilities which will not interfere with the completed project and which do not present a hazard to the public or an extraordinary hazard to the Contractor's operations will not be required to move their facilities on or from the street right-of-way.

Stoppages created solely by the operations of the utility companies which delay utility revisions on any portion of this project may be considered as a basis of claim for an extension of time for project completion.

Costs for this work will not be paid for separately, but shall be included in the bid price of the Contract Item "General Conditions."

DETAILED SPECIFICATION FOR SOIL EROSION CONTROL

The Contractor shall furnish, place, maintain and remove soil erosion and sedimentation control measures, including but not limited to, silt fence, and fabric filters at all drainage structures, all in accordance with all applicable City (and other governmental agencies) codes and standards, as directed by the Engineer, as detailed in the Standard Specifications, and as shown on the Plans.

DESCRIPTION

This work consists of installing and maintaining inlet filters in accordance with Section 208 of the 2012 Michigan Department of Transportation Standard Specifications for Construction and as shown on the plans. Filters shall be installed in existing and proposed inlets in order to minimize the erosion of soil and the sedimentation of water courses. The related work includes the installation, maintenance and removal of the filter cloth, cleaning as required during the performance of the project work, removing and disposing of accumulated sediment, and replacement of filters if required by the Engineer so as to provide a properly working inlet filter and a well-drained site.

MATERIALS

The inlet filters shall be in accordance with the REGULAR FLOW SILTSACK® manufactured by ACF Environmental (800) 448-3636; FLEXSTORM® Style FX manufactured by Advanced Drainage Systems, Inc. (800) 821-6710; CATCH-ALL® manufactured by Price & Company (866) 960-4300, or Engineer approved equal.

METHODS OF CONSTRUCTION

The Contractor shall install, maintain, clean, and re-install and/or replace inlet filters in accordance with the manufacturer's specifications and as directed by the Engineer. The Contractor shall dispose of debris off-site.

Costs for this work will not be paid for separately, but shall be included in the bid price of the Contract Item "Inlet Filter."

DETAILED SPECIFICATION FOR VACUUM TYPE STREET AND UTILITY STRUCTURE CLEANING EQUIPMENT

The Contractor shall furnish and operate throughout the construction period, vacuum type street cleaning and utility structure cleaning equipment (Vac-All, Vactor, etc.) approved by the Engineer, as and when directed by the Engineer for dust control, for dirt/debris control, and for street cleaning immediately prior to, and for street and utility structure cleaning after any and all paving. The cleaning equipment shall be of sufficient power to remove dust, dirt, and debris from the pavement and from utility structures in and adjacent to the construction area.

Costs for this work will not be paid for separately, but shall be included in the bid price of the Contract Item "General Conditions."

DETAILED SPECIFICATION FOR MATERIALS AND SUPPLIES CERTIFICATIONS

The following materials and supplies shall be certified by the manufacturer or supplier as having been tested for compliance with the Specifications:

- HMA materials
- Hot-poured Joint Sealants
- Cements, coatings, admixtures and curing materials
- Sands and Aggregates
- Steel and Fabricated metal
- Portland Cement Concrete Mixtures
- Reinforcing Steel for Concrete
- Reinforcing Fibers for Concrete
- Pre-cast Concrete products
- Sanitary Sewer Pipe
- Storm Sewer Pipe
- Water Main Pipe
- High Density Polyethylene Pipe
- Edge Drain and Underdrain Pipe
- Geotextile Filter Fabric and Stabilization Fabric/Grids

The Contractor shall submit all certifications to the Engineer for review and approval a minimum of three business days prior to any scheduled delivery, installation, and/or construction of same.

Costs for this work will not be paid for separately, but shall be included in the bid price of the Contract Item "General Conditions."

DETAILED SPECIFICATION FOR DEBARMENT CERTIFICATION

DESCRIPTION

This project will receive financial assistance from the Clean Water Revolving Funds. Therefore, a completed and signed debarment certification form attached herein ("Certification Regarding Debarment, Suspension, and Other Responsibility Matters") is required from each contractor or sub-contractor who will provide a service of \$25,000 or more prior to commencing work on this project.

MEASUREMENT AND PAYMENT

All costs associated with complying with the requirements of this Detailed Specification will not be paid for separately, but shall be included in the item of work "General Conditions."

Certification Regarding Debarment, Suspension, and Other Responsibility Matters

The prospective participant certifies, to the best of its knowledge and belief, that it and its principals:

- (1) Are not presently debarred, suspended, proposed for debarment, declared ineligible, or voluntarily excluded from participation in transactions under federal non procurement programs by any federal department or agency;
- (2) Have not, within the three year period preceding the proposal, had one or more public transactions (federal, state, or local) terminated for cause or default; and
- (3) Are not presently indicted or otherwise criminally or civilly charged by a government entity (federal, state, or local) and have not, within the three year period preceding the proposal, been convicted of or had a civil judgment rendered against it:
 - (a) For the commission of fraud or a criminal offense in connection with obtaining, attempting to obtain, or performing a public transaction (federal, state, or local) or a procurement contract under such a public transaction;
 - (b) For the violation of federal or state antitrust statutes, including those proscribing price fixing between competitors, the allocation of customers between competitors, or bid rigging; or
 - (c) For the commission of embezzlement, theft, forgery, bribery, falsification or destruction of records, making false statements, or receiving stolen property.

I understand that a false statement on this certification may be grounds for the rejection of this proposal or the termination of the award. In addition, under 18 U.S.C. §1 001, a false statement may result in a fine of up to \$10,000 or imprisonment for up to five years, or both.

Name and Title of Authorized Representative

Name of Participant Agency or Firm

Signature of Authorized Representative Date Date

I am unable to certify to the above statement. Attached is my explanation.

DETAILED SPECIFICATION FOR CONTRACT DRAWINGS/PLANS

Bidders shall carefully check and review all Drawings, plans, and specifications, and advise the Engineer of any errors or omissions discovered. The Drawings/Plans may be supplemented by such additional Drawings/Plans and sketches as may be necessary or desirable as the work progresses. The Contractor shall perform all work shown on any additional or supplemental Drawings/Plans issued by the Engineer.

Bidders shall carefully examine the Bid Form, preliminary layouts, specifications, and the work sites until the Bidder is satisfied as to all local conditions affecting the contract and the detailed requirements of construction. The submission of the bid shall be considered prima facie evidence that the Bidder has made such examination and is satisfied as to the conditions to be encountered in performing the work and all requirements of the contract.

DETAILED SPECIFICATION FOR EXISTING SOIL BORING AND PAVEMENT SECTION DATA

Data pertaining to existing soil borings and pavement sections which may be included in these Contract Documents are provided to help the Engineer and Contractor determine the soil conditions existing within the construction area. The City in no way guarantees existing conditions to be the same as shown in the data. The Contractor is solely responsible for any and all conclusions he/she may draw from the data.

DETAILED SPECIFICATION FOR WORKING IN THE RAIN OR IN THE DARK

Working in the Rain

The Contractor shall not work in the rain unless authorized in writing by the Engineer.

The Engineer may delay or stop the work due to threatening weather conditions.

The Contractor shall not be compensated for unused materials or downtime due to rain, or the threat of rain.

The Contractor is solely responsible for repairing all damages to the work and to the site, including road infrastructures, road subgrades, and any adjacent properties, which are caused as a result of working in the rain.

Working in the Dark

The Contractor shall not work in the dark except as approved by the Engineer.

The Engineer may stop the work, or may require the Contractor to defer certain work to another day, if, in the Engineer's opinion, the work cannot be completed within the remaining daylight hours, or if inadequate daylight is present to either properly perform or inspect the work.

The Contractor will not be compensated for unused materials or downtime, when delays or work stoppages are directed by the Engineer for darkness and/or inadequate remaining daylight reasons.

The Contractor is solely responsible for repairing all damages to the work and to the site, including road infrastructures, road subgrades, and any adjacent properties, which are caused as a result of working in the dark.

DETAILED SPECIFICATION FOR QUANTITIES AND UNIT PRICES

Quantities as given are approximate and are estimated for bidding purposes. Quantities are not guaranteed and may vary by any amount. While it is the City's intent to complete the project substantially as drawn and specified herein, quantities may be changed or reduced to zero for cost savings or other reasons. The City reserves the right to change the quantities, delete streets, or add streets, and no adjustment in unit price will be made for any change in any quantity.

DETAILED SPECIFICATION FOR

WATER MAIN INSTALLATION AND TESTING

DESCRIPTION

This Detailed Specification is intended to supplement the current City of Ann Arbor Standard Specifications for Construction with regard to water main installation and hydrologic and bacteriologic testing. It is also intended to establish minimum requirements for the work that the Contractor is responsible to follow.

CONSTRUCTION METHODS

During the delivery, handling, installation, and testing of the water main, the Contractor shall comply with the following requirements:

- 1. Keep all pipes clean and neatly stacked a minimum of six-inches off of the ground at all times. Ends of pipe shall be covered to prevent entry of dust, dirt, small animals, and any other objectionable matter at all times. During installation of the water main and all appurtenances no dirt, soil, or non-potable water shall be allowed to enter the pipe. If dirt, soil, or non-potable water does enter the pipe, the Contractor shall completely remove it prior to installing the next segment of pipe. Segments of pipe that are have visible signs of contamination including, but not limited to; soil, dirt, mud, oil, grease, solvents, animal droppings, etc. shall have all visible traces of the offending substance completely removed by the Contractor in a manner acceptable to the Engineer. Sections of pipe or fittings that have been marked by the Engineer for cleaning shall not be approved for installation until such time as the Engineer has again approved them for use on the project. Acceptable methods of cleaning include flushing and/or power washing, compressed air, or other methods that the Engineer may approve. Approval by the Engineer of a cleaning method shall not be construed by the Contractor to include acceptance of the water main for the purposes of placing it into service. Water main pipe and fittings that have been placed shall remain covered on the advancing end until the next segment of pipe is connected. The Contractor may uncover no more than three segments of pipe in advance of placement. Water main pipe and fittings that have been laid out further in advance of the installation operation must remain covered.
- 2. Gasket lubricant shall only be applied immediately before connection to the next segment of pipe. Pipe with lubricant applied shall not come in contact with the ground. If the lubricated portion of the pipe end contacts the ground, it shall be thoroughly cleaned to the satisfaction of the Engineer, prior to its installation.
- 3. All water mains shall be swabbed in accordance with the requirements of Section 3H, Flushing and Swabbing, of the current edition of the City of Ann Arbor Public Services Department Standards. During swabbing of the water main, the swab shall be flushed through the pipe in accordance with the manufacturer's recommendations and in a manner that is acceptable to the Engineer. The Contractor shall submit the product data of the swab from the manufacturer, for review and approval by the Engineer, at or before the pre-construction meeting.
- 4. Swabbing of the water main shall be followed immediately by flushing of the pipe so that any disturbed particles are washed out before they can resettle. The pipe shall be flushed in accordance with Section 3H, Flushing and Swabbing, of the current edition of the City of Ann Arbor Public Services Department Standard Specifications. The pipe shall be flushed until the water runs clear for a minimum of fifteen minutes or until two full pipe volumes have been flushed (whichever is longer.) Flushing from the existing water main that is to be replaced shall not be allowed.
- 5. During the chlorination process, the proper level of chlorination must be achieved throughout the entire length pipe. Chlorine levels shall be checked at intermediate locations as directed by the

Engineer and the Contractor shall add chlorine until such time as the required levels are achieved at all points. The "plug method" of chlorinating the pipe shall not be allowed. The Contractor shall chlorinate the proposed water main to a minimum residual concentration of 100 parts per million with commercial liquid chlorine solution. The chlorine concentrate shall be a minimum of 10% chlorine (sodium hypochlorite) by volume. Solid chlorine "pellets" or powder shall not be allowed. Any chlorine containing compound used on the project shall be approved by the Engineer. The minimum recommended dosage of chlorine (sodium hypochlorite) is as follows (based on 10% available chlorine):

Recommended Minimum Chlorine Dosage to Disinfect 100 L.F. of Pipe

Pipe Diameter	10% Chlorine Solution (gallons)
6	0.306
8	0.544
10	0.852
12	1.226
16	2.180
20	3.406
24	4.904

- 6. Bacteriological testing shall be performed by the City with the Contractor present. The Engineer shall determine the number, location, and type of testing points for each section of water main being tested. Bacteriological samples shall only be drawn from copper or brass sampling points. The use of galvanized steel blow-offs or sampling points are strictly prohibited. Obtaining bacteriological samples from fire hydrants will not be allowed.
- 7. If a new water main fails two consecutive sets of bacteriological tests, the Engineer may require the Contractor to re-swab the water main in accordance with Section 3H, Flushing and Swabbing, as described above. Additional flushing, prior to subsequent bacteriological sampling will also be required. The required additional swabbing and flushing of the water main by the Contractor shall be performed at no additional cost to the City of Ann Arbor.

MEASUREMENT AND PAYMENT

Payment for all labor, materials, and equipment that is required to comply with this Detailed Specification shall be considered as part of the unit price as bid for each respective water main pipe and fitting and will not be paid for separately.

Payment for all water main pipes shall be as follows:

The Contractor shall be paid for 50% of the water main pipe installed upon satisfactory completion of the installation and backfilling of the water main pipe. The remaining 50% shall be paid upon successful completion of all required bacteriological testing, the water main has been placed into service, and all water service leads have been connected and are in service.

DETAILED SPECIFICATION FOR ASPHALTIC SEAL COATINGS DUCTILE IRON PIPE FITTINGS

DESCRIPTION

The Contractor may not operate City water main valves. For valve operation, contact the City of Ann Arbor Public Services Area. It is recommended that the Contractor request that the existing valves, which will need to be operated in order to perform the water main work, are checked in advance of the work to ensure that they operate properly.

Several items of work on this project require coordination with the City of Ann Arbor Public Services Area (The City). The Contractor shall notify the City three (3) full working days in advance of any items requiring coordination with the City.

The Contractor shall complete the water main work in a manner which minimizes the disruption of water service. Water quality issues arise and treatment costs increase when the well field system is taken off line. No shut downs at the well field shall occur on Saturdays or Sundays. Shut downs shall not be for longer than 8.0 hours for any given shutdown event. Liquidated damages as detailed and described on page C-2 of these documents shall apply to any shut downs that occur on Saturday or Sunday or for a period of time longer than 8.0 hours in any given 24 hour period.

The Contractor shall be responsible for coordination with the City of Ann Arbor Public Services Area for the installation of 1-inch corporations in the gate wells to be used for testing and filling of new main. The Contractor shall pay the City of Ann Arbor's Field Operations Unit all costs associated with installing the corporations.

The Contractor must have all materials, fittings, pumps and other miscellaneous equipment, and personnel on site before the City of Ann Arbor Public Services Area personnel will prepare and shutdown an existing main.

The Contractor shall dig-up and expose utility crossings 60-feet in advance of laying any water main pipe in their vicinity. This will allow the Engineer to adjust the grade of the water main, if possible, to avoid the existing utilities. The costs of the advance excavations, and related costs, shall be included in the respective items of work listed in the Bid Form. Some dig-ups may need to occur out of Phase.

All ductile iron pipe and fittings shall have an asphaltic seal coat on their cement-mortar linings. The coatings shall meet the requirements of ANSI/NSF Standard 61, Drinking Water System Components - Health Effects, and be approved for contact with drinking water.

MEASUREMENT AND PAYMENT

Asphaltic seal coat for ductile iron pipe and fittings shall not be measured or paid for separately. This work shall include all labor, materials and equipment costs necessary to provide asphaltic seal coat of ductile iron pipe and fittings. Payment for this work shall be considered as part of the unit price for each respective ductile iron pipe and fitting unit price.

DETAILED SPECIFICATION FOR CONCRETE DURABILITY

DESCRIPTION

The Contractor shall furnish a Portland cement concrete mixture for this project that has been tested under this specification and shown to be resistant to excessive expansion caused by alkali-silica reactivity (ASR) and provides adequate air entrainment for freeze thaw durability. The Contractor shall construct the project with practices outlined in this specification.

MATERIALS

The materials provided for use on this project shall conform to the following requirements:

Portland cement	ASTM C 150
Fine Aggregate	ASTM C 33*
Coarse Aggregate	ASTM C 33*
Fly Ash, Class F	ASTM C 618
Slag Cement, Grade 100, 120	ASTM C 989
Silica Fume	ASTM C 1240
Blended Cements	ASTM C-595
Air Entraining Admixtures	ASTM C-260
Chemical Admixtures	ASTM C-494
White Membrane Cure	ASTM C-309 Type 2

* Fine and coarse aggregates shall consist of natural aggregates as defined in the 2012 MDOT Standard Specifications Section 902.

The Contractor shall provide documentation that all materials to be incorporated into proposed mixed designs meet the requirements of this section.

Alkali-Silica Reactivity

The Contractor shall supply to the Engineer preliminary concrete mix designs including a list and location of all suppliers of concrete materials. The Contractor shall evaluate the mixtures for the potential for excessive expansion caused by ASR and provide documentation to the Engineer. The Contractor's evaluation shall include a review of any previous testing of the material sources intended to be used for both the fine and coarse aggregates for the concrete mixtures. The previous testing may be from other projects or records provided by the material suppliers.

Aggregates shall be tested under ASTM C-1260. If the expansion of the mortar bars is less than 0.10%, at 14 days, the aggregates shall be considered innocuous and there are no restrictions for ASR mitigation required with this material.

Previous aggregate test data may be used. If no previous test data is available, for the concrete mix, that shows that it is resistant to ASR, a concrete mixture that will mitigate the potential for ASR must be designed using either method 1 or 2 as described below.

Method 1. Substitution of a portion of the cement with Class F Fly Ash, Slag Cement Grade 100 or 120 or a ternary mix (blended cement) containing a blend of Portland cement and slag cement, or Class F fly ash, or silica fume.

The maximum substitution of cement with the fly ash permitted shall be 25% by weight of total cementitious material (cement plus fly ash). Additional requirements for the Fly Ash, Class F are that the Calcium Oxide (CaO) percent shall be less than 10 % and the available alkalis shall not exceed a maximum of 1.5%. A copy of the most recent mill test report shall be submitted to verify. Note: a Class C fly ash with a minimum total oxides $(SiO_2 + Al_2O_3 + Fe_2O_3)$ of 66% and a minimum SiO₂ of 38% may be used in lieu of Type F fly ash.

The maximum substitution of cement with the Slag Cement permitted shall be 40% by weight of total cementitious material (cement plus Slag Cement). The minimum replacement rate with Slag Cement shall be 25%.

For a ternary blend the total replacement of supplementary cementitious materials is 40% with a blend consisting of a maximum of 15% type F fly ash, and/or 8% silica fume and/or slag cement.

For method 1, the effectiveness of the proposed mix combination to resist the potential for excessive expansion caused by ASR shall be demonstrated using current or historic data. To demonstrate the effectiveness of the proposed mix the Contractor shall construct and test mortar bars per ASTM C1567 (14 day test) using both the fine and coarse aggregate along with the proposed cementitious material for the concrete mixture. If a mortar bar constructed of these materials produces an expansion of less than 0.10%, concrete mixture will be considered to be resistant to excessive expansion due to ASR.

If a mortar bar constructed produces an expansion of 0.10% or greater, concrete mixtures containing these materials shall not be considered resistant to the potential for excessive expansion due to ASR and shall be rejected. Additional testing, including alternate proportions or different materials will be required.

Method 2. Use low alkali cement and maintain the total alkali content from the cementitious at no more than 3.0 lbs/cyd (Na₂Oeq). The total alkali contribution is calculated by the quantity contained in the Portland cement only.

Requirements for Low Alkali Cement are that the alkali content does not exceed 0.60% expressed as Na₂O equivalent. Equivalent sodium oxide is calculated as: (percent Na₂O + 0.658 x percent K₂O).

For either method 1 or 2, if the Contractor intends to change any component material supplied after the mix design has been approved all concrete work will be suspended with no cost to the project or extensions of time, unless approved, until evaluation of the new mixtures and testing of the new materials demonstrates that it is resistant to excessive expansion due to ASR.

The Engineer and Contractor shall monitor the concrete that is delivered to the project site so as to insure that the approved mix design is being followed. The supplier shall include on the delivery ticket for each batch of concrete delivered to the job, the identification and proportions of each material batched.

When concrete is placed during cold weather, defined for the purposes of this Detailed Specification to be, air temperatures below 40° F, the use of accelerators, heated aggregates, silica fume and/or additional forms of cold weather protection will be required. Cold weather will not eliminate the requirement for furnishing and placing a concrete mix that is considered resistant to ASR attack.

Prior to cool weather placement, defined for the purposes of this detailed specification to be, air temperatures between 40° and 60° F, the set time of the proposed mix shall be verified under anticipated field conditions. This information shall be used when scheduling pours and saw crews.

Air Entrainment

Air entrainment shall be accomplished by addition of an approved air entraining agent. Air content as determined by ASTM C 231 or ASTM C 173, shall be determined on each day of production as early and as frequently as necessary until the air content is consistently acceptable. If during the period of time while adjustments are being made to the concrete to create a mixture that is consistently acceptable, concrete is produced that does not meet the requirements of this Detailed Specification, the Engineer may reject the material and direct it to be removed from the jobsite. Any rejected material shall be removed from the jobsite at the Contractor's sole expense. Quality Control testing performed by the Contractor to ensure compliance with the project specifications shall be performed on the grade ahead of the placement operation.

Paver placement: During production, the plastic concrete material shall be tested for acceptance at a point ahead of the paver. The air content of the concrete mixture that the Contractor shall provide shall be known as the Acceptance Air Content (AAC). The Contractor shall also provide additional entrained air in the concrete mixture to account for the air loss which occurs in the concrete mixture experienced during transportation, consolidation and placement of the concrete. The "air loss" shall be added to the air content of the concrete mixture as established on the approved concrete mix design. The AAC for the project will be 6.0% plus an amount equal to the air loss.

For up to the first four loads, the air content measured on-site prior to placement shall be at least 8.0% and no more than 12.0%. To establish the initial AAC on the first day of paving, the air content of the first load shall be tested at the plant. After initial testing at the plant the Contractor shall provide at least two sample sets to determine the actual air loss during placement. A sample set shall consist of two samples of concrete from the same batch, one taken at the point of discharge and the other from the in-place concrete behind the paver. The air loss from the two sample sets shall be averaged and added to 6.0% to establish the AAC (rounded to the next higher 0.5%). After the testing and adjustment procedure(s) have been completed, the project acceptance air tests shall be taken prior to placement. The Contractor shall provide concrete to the jobsite that has an air content of plus 2.0%, or minus 1.0%, of the AAC.

After the AAC has been established, it shall be verified and/or adjusted through daily checks of the air loss through the paver. The Contractor shall check the air loss through the paver a minimum of two times a day. A Revised AAC shall be required to be established by the Contractor if the average air loss from two consecutive tests deviates by more than 0.5% from the current accepted air loss. The testing operations performed by the Contractor to establish a revised AAC shall be performed to the satisfaction of the Engineer. The Contractor shall be solely responsible for any delays and/or costs that occur to the project while establishing revised AACs.

Hand placed concrete: The air content for non-slip-form paving shall be 7.0% plus 1.5%, or minus 1.0%, at the point of placement.

CONSTRUCTION METHODS

Aggregate Control

Gradation control – The supplier shall provide a detailed stockpile management plan, describing their process control procedure for shipping, handling, and stockpiling of each aggregate including workforce training.

Moisture control – All aggregate materials must be conditioned to a moisture content of not less than saturated surface dry (SSD) prior to batching. A watering process using an effective sprinkler system designed and operated by the Contractor shall be required on all coarse aggregate material stockpiles.

The Contractor shall provide verification that these processes have been performed by the supplier. The Engineer reserves the right to independently verify that the supplier has complied with these standards.

<u>Mixing</u>

Central mix plants - The total volume of the batch shall not exceed the designated size of the mixer or the rated capacity as shown on the manufacturer's rating plate.

Drum Mix Plants: After all solid materials are assembled in the mixer drum; the mixing time shall be a minimum of 60 seconds and a maximum of 5 minutes. The mixing time may be decreased if the ASTM C-94 11.3.3 mixer efficiency tests show that the concrete mixing is satisfactory. The Engineer may require an increase in the minimum mix time if the mixer efficiency test determines that the concrete is not being mixed satisfactorily. The minimum mixing time shall start after the mixer is fully charged. Mixers shall be operated at the speed recommended by the manufacturer as mixing speed. The mixer shall be charged so that a uniform blend of materials reached the mixer throughout the charging cycle. Any additional slump water required shall be added to the mixing chamber by the end of the first 25% of the specified mixing time. Mixers shall not be used if the drum is not clean or if the mixing blades are damaged or badly worn

Ribbon mixers: After all solid materials are assembled in the mixer; the mixing time shall be a minimum of 30 seconds and a maximum of 2.5 minutes. The mixing time may be decreased if the ASTM C-94 11.3.3 mixer efficiency tests show that the concrete mixing is satisfactory. The Engineer may require an increase in the minimum mix time if the mixer efficiency test determines that the concrete is not being mixed satisfactorily. The minimum mixing time shall be indicated by an accurate timing device which is automatically started when the mixer is fully charged. Mixers shall be operated at the speed recommended by the manufacturer as mixing speed. The mixer shall be charged so that a uniform blend of materials reached the mixer throughout the charging cycle. After any additional slump water is added to the mixing chamber the mixing shall continue for a minimum of 10 seconds. Mixers shall not be used if the mixer is not clean or if the mixing blades are damaged or badly worn.

Truck Mixers -The capacities and mixing capabilities shall be as defined in ASTM C 94, and each unit shall have an attached plate containing the information described therein. The plate may be issued by the Truck Mixer Manufacturer. The mixer capacity shall not be exceeded, and the mixing speeds shall be within the designated limits. Truck mixers shall be equipped with a reliable reset revolution counter. If truck mixers are used for mixing while in transit, the revolution counter shall register the number of revolutions at mixing speed.

An authorized representative of the concrete producer shall certify that the interior of the mixer drum is clean and reasonably free of hardened concrete, that the fins or paddles are not broken or worn excessively, that the other parts are in proper working order, and that the unit has been checked by the representative within the previous 30 calendar day period to substantiate this certification. The current, signed certification shall be with the unit at all times.

The required mixing shall be between 70 and 90 revolutions. The mixing shall be at the rate designated by the manufacturer and shall produce uniform, thoroughly mixed concrete.

The Engineer may inspect mixer units at any time to assure compliance with certification requirements, and removal of inspection ports may be required. Should the Engineer question the quality of mixing, the Engineer may check the slump variation within the batch. Should the slump variation between two samples taken, one after approximately 20% discharge and one after approximately 90% discharge of the batch, show a variation greater than 3/4 inch (20 mm) or 25% of the average of the two, whichever is greater, the Engineer may require the mixing to be increased, the batch size reduced, the charging procedure be modified or the unit removed from the work.

The practice of adding water on the site shall be discouraged. After the slump of the concrete in the first round of trucks has been adjusted on-site, the amount of water added at the plant shall be adjusted accordingly for that day's work. All additions of water on site shall be approved by the Engineer.

Curing

Apply liquid curing compound in a fine atomized spray to form a continuous, uniform film on the horizontal surface, vertical edges, curbs and back of curbs immediately after the surface moisture has disappeared, but no later than 30 minutes after concrete placement. With approval of the Engineer, the timing of cure application may be adjusted due to varying weather conditions and concrete mix properties.

The cure system shall be on site and tested prior to concrete placement.

Apply a curing compound at a rate of application not less than 2 gallons per 25 square yards. The Contractor shall keep the material thoroughly mixed per the Manufacturer's recommendations. The curing compound shall not be diluted.

The finished product shall appear as a uniformly painted solid white surface. Areas exhibiting a blotchy or spotty appearance shall be recoated immediately.

COMPLIANCE WITH STANDARDS

The Engineer will review and approve all material test reports and mix designs supplied by the Contractor before any placement of concrete. The Engineer will visually inspect the placed concrete and review the concrete test reports prior to final acceptance.

Acceptance sampling and testing will be performed using the sampling method and testing option selected by the Engineer. Acceptance testing will be performed at the frequency specified by the Engineer. Quality control measures to insure job control are the responsibility of the Contractor. The Engineer's testing and/or test results will not relieve the Contractor from his/her responsibilities to produce, deliver, and place concrete that meets all project requirements. The Engineer's test results are for acceptance purposes only.

If the results of the testing are not in compliance with the project specifications, the Engineer shall determine appropriate corrective action(s). Time extensions will not be granted to the Contractor during the time that the Engineer is determining the necessary corrective actions.

If, in the Engineer's judgment, the rejected material must be replaced, the material in question will be removed and replaced at the Contractor's sole expense. The removal costs will be deemed to include all relevant and associated costs including, but not limited to; re-mobilization, traffic control, re-grading the aggregate base course, if required, placement of material meeting the project specifications, and all other expenses. Time extensions will not be granted to the Contractor for any required repair work to meet the requirements of this specification.

If the Engineer decides that the material in question can remain in place, an adjustment to the contract unit price(s) may be made of up to 100% of the bid price(s) for the affected items of work.

MEASUREMENT AND PAYMENT

The cost associated with complying with the requirements as described herein, including any required remedial action(s), shall be included in the cost of other items of work and shall not be paid for separately.

DETAILED SPECIFICATION FOR ACCEPTANCE OF HMA MIXTURES

DESCRIPTION

This Detailed Specification establishes sampling and testing acceptance criteria for HMA Mixtures placed on City of Ann Arbor projects. The HMA mixtures shall meet all the requirements of Section 501 of the MDOT 2012 Standard Specifications for Construction, except as modified herein.

CONTRACTOR QUALITY CONTROL

The Contractor must have a quality control plan as required by Section 501.03.M and as stipulated herein. The Quality Control (QC) Plan shall be submitted to the Engineer within 30 days of contract award or 14 days before the placement of any HMA materials, whichever date comes first. The QC Plan shall cover all aspects of HMA production, transportation, placement, and compaction. The Contractor shall have a QC representative on-site at all times during the paving operations to monitor and direct all paving-related operations. The placement of HMA shall not commence until such time as the QC Plan has been accepted by the Engineer. The Engineer's acceptance of the QC Plan shall not be construed as a basis of acceptance of any HMA materials, HMA placement results, or a waiver of any requirement(s) of the project specifications.

MATERIALS

Aggregates, mineral filler (if required), and asphalt binder shall be combined as necessary to produce a mixture proportioned within the specification requirements including aggregate gradation; the mix design criteria including volumetric properties; the Superpave Gyratory (SGC) compaction criteria; and the uniformity tolerances listed in Table 1. Topsoil, clay, or loam shall not be added to aggregates which are to be used in plant mixed HMA mixtures.

MIX DESIGNS

The Contractor shall submit mix designs for evaluation in accordance with the Michigan Department of Transportation Hot Mix Asphalt Production Manual. All mix designs shall be submitted for review a minimum of 3 weeks prior to the anticipated placement of the HMA. Do not begin production and placement of the HMA until receipt of the Engineer's approval of the JMF. The Contractor's production and paving schedules shall be considered to include the mix design review and approval process. Delays associated with the submittal, or re-submittal, of the required information shall not be a basis for an extension of contract time.

CONSTRUCTION

Target air voids shall be 3.5% in leveling courses, top courses and shoulders paved in the same operation as the leveling and top courses. Target air voids shall be 3% in base courses and shoulders not paved in the same operation as the leveling and top courses. Pedestrian paths shall have a target air void content of 3%.

After the job-mix-formula (JMF) is established, the parameters identified in Table 1 shall be maintained within the Range 1 tolerance limits of Table 1. However, if deviations are predominately either below, or above, the JMF, the Engineer may order alterations in the plant to bring the mixture into better conformance with the JMF.

The mixture will be considered out-of-specification, as determined by the acceptance tests for that mixture, if any parameter of a mixture contains either Range 1 or Range 2 failures. Out-of-specification mixtures are subject to a price adjustment per Section g., Price Adjustments of this Detailed Specification.

Contractor paving operations will be suspended when the mixture is determined to be out-ofspecification. Contract time will continue during periods when paving operations are suspended or when dispute resolution testing and investigations are occurring. The Engineer may issue a Notice of Non-Compliance with Contract Requirements (Form 1165), if the Contractor has not suspended operations and taken corrective action. The Contractor shall submit a revised JMF or proposed alterations to the plant and/or materials to achieve the JMF to the Engineer. Effects on the Aggregate Wear Index (AWI) and mix design properties shall be taken into consideration. Production and placement of HMA material shall not resume until receipt of the Engineer's approval to proceed.

For production/mainline-type paving, obtain the minimum number of samples as shown in Table 2, each being 20,000 grams, each day of production, for each mix type. The Engineer will sample the HMA and maintain possession of each sample. Sampling from the paver hopper is prohibited. Each sample will be divided into two 10,000 gram halves with one half being used for initial testing and the other half being held for possible dispute resolution testing. Obtain a minimum of three samples for each mix type regardless of the number of days of production.

Ensure all persons performing Quality Control (QC) and Quality Assurance (QA) HMA field sampling are "Local Agency HMA Sampling Qualified" samplers. The Engineer shall obtain the QA samples from the hauling units in accordance with *MTM 313 (Sampling HMA Paving Mixtures.)* The samples shall be representative of the day's paving. Sample collection shall be spaced throughout the planned tonnage as directed by the Engineer. At a minimum, one sample will be obtained in the first half of the planned tonnage and, as a minimum, the second sample will be obtained in the second half of the tonnage. If planned paving is reduced or suspended, when paving resumes, the remaining sampling must be representative of the original intended sampling timing.

Samples shall be taken from separate loads as directed by the Engineer.

Ensure all persons performing testing are Bit Level One certified or Bit QA/QC Technician certified. Acceptance testing will be performed by the Engineer using the testing method selected by the Engineer. Quality control measures to ensure job control are the sole responsibility of the Contractor.

The test method for measuring asphalt content (AC) shall be *MTM 325 (Quantitative Extraction of Bitumen from HMA Paving Mixtures)*. Back calculations to determine AC content will not be allowed.

All labs performing local agency acceptance testing shall be qualified labs as defined in the *HMA Production Manual* and participate in the MDOT round robin process, or they must be *AASHTO Materials Reference Laboratory* (AMRL) accredited for *AASHTO T 30* or *T 27*, and *AASHTO T 164* or *T 308*. Independent testing labs must not have conflicts of interest with the Contractor or Local Agency. On non-National Highway System (NHS) routes, Contractor labs may be used, but they must be qualified labs as previously stated. The Contractor shall provide copies of this documentation to the Engineer for review a minimum of 21 calendar days prior to the performance of any paving operations on the project.

Contractor labs may not be used for acceptance testing on NHS routes.

Material acceptance testing will be completed by the Engineer within 5 calendar days, except holidays and Sundays, after the Engineer has obtained the samples. QA test results will be provided to the Contractor after the Engineer receives the QC test results. Failure on the part of the Engineer or the laboratory to provide Quality Assurance test results within the specified time frame does not relieve the Contractor of their responsibility to provide an asphalt mix within specifications. The Contractor's schedule shall be deemed to include these material testing timeframes.

For production/mainline-type paving, the mixture may be accepted by visual inspection up to a quantity

of 250 tons per mixture type, per project (not per day). For non-production-type paving defined as driveways, approaches, and patching, visual inspection may be allowed regardless of the tonnage.

The crushed particle content of the aggregate used in the HMA mixture shall not be more than 10 percentage points above or below the crushed particle content used in the JMF, nor less than the minimum specified for the aggregates in the contract documents.

Pavement density will be measured by the Engineer with a nuclear density gauge using the G_{mm} from the JMF for the density control target. The required in-place density of the HMA shall be between 92.0 and 96.0 percent of the density control target. The Contractor is responsible for establishing a rolling pattern that will achieve the required in-place density. Should the specified target densities not be met, the material shall be considered to have a Range 2 failure and shall be rejected. If the Engineer determines that the material is suitable to remain in place, a 50% reduction to the base price of all material affected shall be enacted by the Engineer. Should the Engineer determine that the material cannot remain in place, the affected material will be removed and replaced at the Contractor's sole expense as detailed in the Section entitled "Rejected Mixtures."

After placement, roll the HMA mixture as soon after placement as the roller is able to bear without undue displacement or cracking. Start rolling longitudinally at the sides of the lanes and proceed toward the center of the pavement, overlapping on successive trips by at least half the width of the drum. Ensure each required roller is 8 tons minimum in weight unless otherwise approved by the Engineer.

Ensure the initial breakdown roller is capable of vibratory compaction and is a maximum of 500 feet behind the paving operations. The maximum allowable speed of each roller is 3 miles per hour (mph) or 4.5 feet per second. Ensure all compaction rollers complete a minimum of two complete rolling cycles prior to the mat temperature cooling to 180 degrees Fahrenheit (F). Continue finish rolling until all roller marks are eliminated and no further compaction is possible. The Engineer will verify and document that the roller pattern has been followed and density has been achieved. The Engineer can stop the placement of HMA when the roller pattern is not followed and density is not obtained. Contract time shall continue during this period and the Contractor shall be responsible for any additional costs incurred due to this work stoppage.

Pavement in-place density tests will be completed by the Engineer during paving operations and prior to traffic staging changes. Pavement in-place density acceptance testing will be completed by the Engineer prior to the Contractor being allowed to pave subsequent lifts of HMA or the newly placed HMA being opened to traffic.

HMA Acceptance Criteria

	Parameter		eling Courses		Course
		*Range 1	Range 2	*Range 1	Range 2
Number	Description				
1	Air Voids	<u>+</u> 0.60	<u>+</u> 1.00	<u>+</u> 0.60	<u>+</u> 1.00
2	VMA	<u>+</u> 0.60	<u>+</u> 1.00	<u>+</u> 0.60	<u>+</u> 1.00
3	G _{mm} (maximum specific gravity of mixture)	<u>+</u> 0.013	<u>+</u> 0.020	<u>+</u> 0.013	<u>+</u> 0.020
4	Fines to Effective Binder Ratio (this parameter is independent of JMF)	0.6 to 1.2	0.6 to 1.4	0.6 to 1.2	0.6 to 1.4
5	Binder Content	<u>+</u> 0.30	<u>+</u> 0.40	<u>+</u> 0.30	<u>+</u> 0.40
	Percent Passing No. 8 and Larger Sieves	<u>+</u> 5.0	<u>+</u> 8.0	<u>+</u> 7.0	<u>+</u> 9.0
6	Percent Passing No. 30 Sieve	<u>+</u> 4.0	<u>+</u> 6.0	<u>+</u> 6.0	<u>+</u> 9.0
	Percent Passing No. 200 Sieve	<u>+</u> 1.0	<u>+</u> 2.0	<u>+</u> 2.0	<u>+</u> 3.0
7	Crushed Particle Content	Below 10%	Below 15%	Below 10%	Below 15%

Table 1 – Uniformity Tolerance Limits for HMA Mixtures

The tolerances specified in Table 1, with the exception of the Fines to Effective Binder Ratio, reflect variations from the approved job-mix formula.

Parameter Number 6 as shown in Table 1 is aggregate gradation. Each sieve will be evaluated on one of the three gradation tolerance categories. If more than one sieve is exceeding Range 1 or Range 2 tolerances, the sieve with the largest difference from the JMF will be counted as the gradation parameter. The master gradation should be maintained throughout production; however, price adjustments will be based on Table 1.

Extraction/gradation and volumetric tests will be performed by the Engineer to confirm conformance to the specifications and the tolerances identified in Table 1. The minimum number of samples to be obtained and tested shall be in accordance with Table 2.

Quantity (tons) of Single	Minimum Number of Samples per
Mixture Placed per Day	Mixture per Day
<100	0
101 - 250	1
251 - 1,500	3
1,501 - 3,000	5
3,001 - 4,500	as directed by the Engineer

 Table 2 – Minimum Number of Samples

REJECTED MIXTURES

If more than one half the samples for a single mixture, batched on a single day, contain parameters that exceed the uniformity tolerance of Range 2 for any parameter in Table 1, or do not meet the minimum requirements for crushed particle content specified in the project documents, the mixture will be rejected.

If such mixtures are placed in a pavement, the remaining 10,000 gram portion of the field samples (split samples) will be sent to the laboratory (MDOT Central Laboratory or independent lab) to complete all Dispute Resolution testing and return test results to the Engineer, who will provide them to the Contractor, within 13 calendar days upon receiving the Dispute Resolution samples. The Contractor may only take pavement cores if approved in writing by the Engineer. If the Central Laboratory test results do not confirm the original field test results, then no price adjustments will be made for the mixture involved.

If the Central Laboratory test results confirm the original test results and, if in the Engineer's judgment, the mixture warrants removal, the Contractor shall remove and replace the entire mixture placed on a given day, at the Contractor's expense, with a mixture meeting the specification requirements. These costs shall be deemed to include all costs associated with the material removal and replacement including, but not limited to; costs associated with remobilization of labor and equipment; traffic control; removal and disposal of the rejected material; transportation costs to provide material meeting the requirements of the specification; and, any other cost associated with the work. Contract time shall continue during the period of time that the rejected material is investigated and re-tested, as well as, during the removal and replacement operations.

If the Central Laboratory test results confirm the original test results and, if in the Engineer's judgment, the mixture can remain in place, the contract base price for the entire mixture placed on a given day will be decreased as described in the Section entitled "Price Adjustments."

If no field extractions are performed on a given day because the quantity being placed is less than 100 tons, and if there is reason to believe that the mixture contains material parameters that exceed Range 2 tolerances, or if the crushed particle content is less than the established criteria, a price adjustment may also be applied, or removal may be required, based on extraction tests performed by the Engineer from pavement cores.

PRICE ADJUSTMENTS

Base Price

Price established by the Department to be used in calculating incentives and adjustments to pay items and shown in the contract. Price adjustments shall be made to the Base Price of HMA material with failing test parameters.

If more than one half the samples for a single mixture, batched on a single day, contain a parameter that exceed the uniformity tolerances for any parameter in Table 1, or do not meet the minimum requirements

for crushed particle content specified in the project documents, then price adjustments will be made to the entire amount of HMA placed on that day.

The price adjustments will be determined by the Engineer from the combination of sample test result parameters of material placed on an individual day that create the largest total price adjustment for the material placed that day. The price adjustments shall be determined based on Tables 3 and 4.

In all cases, when penalties are assessed, the penalty applies to each parameter, up to two parameters, that is out of specification.

Table 3: Penalty Per Parameter			
Mixture Parameter out-of-Specification per Acceptance Tests	Mixture Parameter out-of- Specification per Dispute Resolution Test Lab	Price Adjustment per Parameter	
NO	N/A	None	
	NO	None	
YES		Outside Range 1 but not Range 2: decrease by 10%	
	YES	Outside Range 2: decrease by 25%	

Table 3: Penalty Per Parameter	Table 3:	Penalty	Per I	Parameter
---------------------------------------	----------	----------------	-------	-----------

Table 4
Calculating Total Price Adjustment

Cost Adjustment as a Sum of the Highest Parameter Penalties			
Number of Samples with	Range(s) Outside of Tolerance		
Parameters Out-of Specification	Limits of Table 1 per Parameter	Total Price Adjustment	
One	Range 1	10%	
	Range 2	25%	
	Range 1 & Range 1	20%	
Two	Range 1 & Range 2	35%	
	Range 2 & Range 2	50%	
	Range 1, Range 1 & Range 1	20%	
Three or more	Range 1, Range 1 & Range 2	35%	
	Range 1, Range 2 & Range 2	50%	
	Range 2, Range 2 & Range 2	50%	

Each parameter of Table 1 is evaluated with the total price adjustment applied to the contract base price based on a sum of the two parameter penalties resulting in the highest total price adjustment as per Table 4. For example, if three parameters are out-of-specification, with two parameters outside Range 1 of Table 1 tolerance limits, but within Range 2 of Table 1 limits and one parameter outside of Range 2 of Table 1 tolerance limits and the Engineer approves leaving the mixture in place, the total price adjustment for that quantity of material is 35 percent.

If acceptance tests, as described in the Section entitled "Construction" of this Detailed Specification, determine that a HMA mixture warrants a price adjustment, all that mixture placed will be subject to the required price adjustment. The price adjustment will be assessed based on the acceptance tests only

unless the Contractor requests that the 10,000 gram sample(s) halve(s) retained for possible dispute resolution testing be tested. The Contractor has 3 calendar days from receipt of the acceptance test results to notify the Engineer, in writing, that dispute resolution testing is requested. The Contractors QC test results for the corresponding QA test results must result in an overall payment greater than QA test results, otherwise the QA tests will not be allowed to be disputed. The Engineer has 3 calendar days to send the dispute resolution sample(s) to the Central Laboratory once dispute resolution testing is requested. The dispute resolution sample(s) will be sent to the Central Laboratory, and the resultant dispute test results will be used to determine the price adjustment for the mixture placed, if any. If the dispute testing resolution testing and the contract base price for the material shall be adjusted, based on all test result parameters from the dispute tests, as shown in Table 4. If the dispute test results do not confirm the mixture parameter is out-of-specification, then the Engineer will pay for the cost of the dispute resolution testing and no price adjustment will be made.

MEASUREMENT AND PAYMENT

The completed work, as described herein, will be measured and paid for using applicable HMA pay items as described in subsection 501.04 of the 2012 MDOT 2012 Standard Specifications for Construction, or the contract, except as modified in Section g. Price Adjustments.

DETAILED SPECIFICATION FOR TREES AND PLANTING MATERIAL

DESCRIPTION

This work shall consist of planting trees and native plants or plugs at the locations shown on the plans, as directed by the Engineer, according to section 815, 816 and 917 of the 2012 Michigan Department of Transportation Standard Specifications, and as modified herein. Work also includes providing and placing tree drip bags and shredded bark mulch around tree plantings and providing shredded hardwood mulch where indicated on the plans.

MATERIALS

NATIVE PLUGS

- A. Plugs shall be of native plant material of genotypes from the north central states only (MI, IL, IN, IA, OH), and from a recognized nursery of this region. Michigan sources for plugs shall be located before reaching out to other north central states.
- B. Species of native plant material must be the straight species, not a cultivar, unless approved by the Engineer, or specified as a cultivar in the plant lists.
- C. Plugs shall be installed in the proportion and pattern as indicated on the drawings.

ALL PLANTINGS

- A. Material shall be of the size, genus, species, variety, cultivar and any other special designation as shown on the drawings. No substitution of species, cultivar, variety or size shall be accepted without written approval from the Engineer. Plant material shall be nursery grown, under climatic conditions similar to those in the locality of the project.
- B. Quality: Plants shall comply with the recommendations and requirements of ANSI Z60.1 "American Standard for Nursery Stock." Plants shall be healthy, vigorous stock, grown in a recognized nursery in accordance with good horticultural practice and free of disease, insects, eggs, larvae and defects such as knots, sunscald, injuries, abrasions, or disfigurement.
- C. Balled and burlapped trees shall be dug with solid balls of standard size, the balls securely wrapped with non-synthetic, untreated, biodegradable burlap, and tightly bound with non-synthetic, biodegradable rope or twine. Alternatively they may be placed in wire basket lined with non-synthetic, untreated, biodegradable burlap and tightly bound with non-synthetic, biodegradable or twine. Plants balled with plastic burlap will not be accepted.

TREE DRIP IRRIGATION BAGS

Tree drip irrigation bags shall be 20 gallon, slow release watering bags.

MULCH

Mulch shall be shredded hardwood mulch. Bark mulch, or colored or dyed mulch will not be accepted. For trees, mulch will be placed on the soil surface over the rootball of the tree, but not directly adjacent. Mulch should not touch tree trunk. The mulch depth is to be no less than 3" and no more than 4 inches. For all native plug planting areas shredded hardwood mulch is to be spread at a depth indicated on the plans.

STAKES f

Stakes or plant locations shall be 1" X 2" X 3', and supplied by the CONTRACTOR.

TREE SUPPORT

- A. No trunk wrapping material shall remain on the tree after planting.
- B. Tree staking is not necessary unless the site is windy or the tree is greater than 3" in caliper. Any tree staking shall be approved by the ENGINEER.

1. Staking and guying materials, if approved, shall be as follows: Stakes shall be 6' to 8' long sections of unflanged metal or 2" x 2" hardwood. Support ties shall be 2-3" wide bands of polypropylene, elasticized or webbed strapping. Do not use rope or wire encased in a hose. All staking materials must be removed after one (1) year unless discussed with and authorized by the City.

SUBMITTALS

- A. The CONTRACTOR shall notify the ENGINEER of plug sources 3 (three) days after the contract award.
- B. The CONTRACTOR shall review native plug sources with the ENGINEER prior to ordering. The ENGINEER will accept or reject sources within 4 days.
- C. Upon acceptance of plug source from the ENGINEER, the CONTRATOR shall order plugs before March 30 or within seven days of receiving the contract, whichever is sooner, and shall submit to the ENGINEER receipt of such order to ensure timely production of plugs.
- D. The CONTRACTOR shall submit an invoice following purchase and delivery of the plugs.
- E. Soil amendments: Copies of invoices shall be provided to the ENGINEER. Samples must be provided if requested by the ENGINEER.
- F. Grading and plug layout shall be reviewed by the ENGINEER prior to completion. Planting zone polygons may be laid out with spray paint prior to planting in order for ENGINEER to review.

CONSTRUCTION

The construction methods shall be in accordance with the 2012 Michigan Department of Transportation Standard Specifications for Construction Section 815.03 and 816.03 unless otherwise stated in this Detailed Specification.

PLANTING TIME

Planting for native plugs shall be done after May 1 and before June 15; or after August 31 and before October 30 or as otherwise approved by the ENGINEER.

Planting for trees shall be done, after April 1 and before June 1; or after October 1 or before December 1 or until ground freezes; or as otherwise approved by the ENGINEER.

LAYOUT

- A. Locations of plug species zones, and locations of trees and shrubs shall be established by the CONTRACTOR according to plans.
- B. Plug and perennial zones shall be laid out by paint
- C. Locations for trees and shrubs shall be identified with stakes. Different species shall be clearly labeled and marked with different color ribbon, paint or permanent marker on the stake.

Review: The CONTRACTOR shall notify the ENGINEER when staking and layout is completed and allow two working days for modifications and notice to proceed with planting.

DELIVERY, STORAGE, AND HANDLING

- A. Plant material delivery shall be the same day as planting. No plants shall be stored at the site without permission of the ENGINEER. Plants shall be carefully loaded and unloaded so as not to damage branching or root mass. Dropping of material will not be allowed. Plants in full leaf shall be thoroughly wetted down and completely covered with a wet tarp during transportation.
- B. All plant roots must be kept in a moist condition.
- C. Plant material which is poorly packed, or which arrives with the roots in a dry condition, as a result of improper packing, delay in transit, or from any other cause, will not be accepted. Stock shall be handled in such a manner that the roots shall remain intact, the branches unbroken, and the bark intact and not loosened from the wood. Stock shall be protected from drying and from temperatures below 50 degrees F and in excess of 90 degrees F prior

to planting.

NATIVE PLUG AND PERENNIAL PLANTING PROCEDURE

- A. Native Plug stock as per detail:
 - 1. Remove all containers and packaging material before planting and <u>remove from site</u>.
 - 2. Set plants plumb.
 - 3. Do not damage root structure.
 - 4. Thoroughly soak root matter with water.
 - 5. See the Watering and Cultivating section of these specifications for watering during the Establishment Period.
- B. In areas where both plugs and erosion control blanket are present, plugs shall be planted through the blanket after its installation.
- C. The CONTRACTOR shall be responsible to keep the plugs adequately watered, if necessary, to ensure their survival.

TREE PLANTING PROCEDURE

- A. Plant as per MDOT 815.03.F
- B. The shredded hardwood mulch shall be applied to a depth of 3" on 6" of topsoil.
- C. Attach Tree Drip Irrigation Bag per manufacturer's instructions and fill with water.
- D. The Contractor shall be responsible to keep the plants adequately watered during the guarantee period, if necessary, to ensure their survival.

MEASUREMENT AND PAYMENT

The completed work, as described herein, will be measured and paid for using applicable planting pay items as detailed on the Plan or by the Engineer.

Measurement and payment for the above items shall include excavation and removal of materials, furnishing trees, shrubs and herbaceous material, preparing soil, mulch, bracing/staking materials, irrigation drip bags, water, and all other equipment necessary, and as described herein, for a complete installation.

Mulch shall include payment for all labor, equipment and materials necessary for supplying and placing a shredded hardwood mulch where indicated on the plans and shall be included in all applicable planting pay items.

The final inspection of all planting work under the Contract will be made by the Contractor and Engineer at the end of the maintenance and establishment periods. Before final acceptance is given, the terms of the establishment shall be met and the site shall be cleared of all debris, soil piles and containers.

DETAILED SPECIFICATION FOR

ITEM #210 – STORM SEWER BULKHEAD AND ABANDONMENT

DESCRIPTION AND MATERIALS

This work shall consist of constructing sewer bulkheads and grouting pipes designated for abandonment, as specified herein, as shown on the Plans, and as directed by the Engineer.

Materials shall meet the requirements of the City of Ann Arbor Standard Specifications.

CONSTRUCTION METHODS

The Contractor shall install Sewer Bulkheads, as shown on the Plans, as detailed in the City Standard Specifications, and as directed by the Engineer.

The Contractor shall remove and properly dispose of all excavated materials, removed storm sewer and debris, and bulkhead or abandon existing pipe and structures, all as directed by the Engineer.

MEASUREMENT AND PAYMENT

Furnishing and placing flowable fill as backfill for these items will not be paid separately, but shall be included in the bid prices for these items of work.

The completed work as measured for these items of work will be paid for at the Contract Unit Price for the following Contract (Pay) Items:

PAY ITEM

PAY UNIT

LS

Storm Sewer Bulkhead and Abandonment

DETAILED SPECIFICATION FOR ITEM 211 - REMOVE SANITARY SEWER LEAD

DESCRIPTION

This work shall consist of removing and replacing existing sanitary lead pipe in new utility trenches as directed by engineer when conflicts with new utilities are identified or when the condition of the existing pipe prevents proper utility protection. Work includes cutting lead, carefully removing, replacing with SDR 35 PVC pipe and fittings along with Fernco connections. All materials need to accomplish this work is included in this pay item. All work shall be done in accordance with the City of Ann Arbor Public Services Department Standard Specifications, and as directed by the Engineer.

CONSTRUCTION METHODS

The Construction Methods shall meet all requirements of the City of Ann Arbor Standard Specifications.

Sewer leads are private and no official City records are kept. Approximate locations of leads have been placed on plans per survey data when available. Contractor to carefully excavate leads, not dig through lead but to saw cut out of way. Lead to be kept clean, have positive fall, and replaced as soon as possible. Contractor to coordinate with homeowner as needed to complete work. Trench must be carefully backfilled to prevent damage. Prior to placement of HMA contractor will have entire lead televised to verify condition of repaired sections and to verify sufficient slope has been provided. Any defects in the repaired sections shall be exposed and repaired at contractor's expense.

MEASUREMENT AND PAYMENT

The unit price for the pay item "4" or 6" Lead Remove and Replace in Trench" includes all labor, material and equipment costs associated with the complete installation of the sewer lead, as specified herein, including but not limited to, excavation MDOT CL II backfill, compaction.

Payment shall include all labor, equipment, and materials necessary to remove and store the existing sewer lead as directed by the Engineer.

The unit prices for this item of work shall include all labor, material, and equipment costs to perform all the work specified in the Standard Specifications and as modified by this Detailed Specification.

PAY ITEM

PAY UNIT

Remove Sanitary Sewer Lead

LF

DETAILED SPECIFICATION FOR ITEM NO. 212 – 10 DROP CONNECTION, INTERNAL

DESCRIPTION

This work shall include complete installation of 10 inch internal drop connection, as shown on the Plans, and as directed by the Engineer. This work includes, but is not limited to the following: excavation and proper removal of all excavated materials; tapping existing structures for 10-inch pipe; installation of rubber boots; grouting of lower portion of existing manhole and 6-inch pipe; installation of internal drop connection; bulkheading of existing 6-inch pipe; construction of flow channels; removal of steps, if necessary; bypass pumping; backfilling; adjustment to finish grade; and structure cleaning.

CONSTRUCTION METHODS

Bypassing the Flow

The Contractor shall maintain flow in existing sewers at all time by pumping or bypassing, as necessary. During wet weather events, the flow in the sewer will rise rapidly and may become surcharged. The Contractor shall maintain flow in such a manner as the existing flow can be adequately transported, including wet weather flow. The Contractor shall furnish, install, operate and maintain temporary channels, pumps, sumps, controls, temporary plugs and bulkheads.

The Contractor shall submit a Bypass Pumping Plan for review and approval to the Engineer prior to commencing this work. The plan shall address the following requirements at a minimum:

- For sanitary sewerage, by-pass piping shall be a 12-inch HDPE fused pipeline installed at manhole 71-62177 and discharging to manhole 71-62178.
- The Contractor shall plan his operation such that there will be no backups, leaks or discharges of pollutants.
- The Contractor shall also furnish and have available on-site, redundant pumping facilities in case of any failure of the pumping system. This may include, but is not limited to: pumps; pipes; a backup power generator; electrical connections

Internal Drop Connection

The internal drop connection shall be constructed in accordance with the detail shown on sheet 61 of the plans. The schedule 40 PVC pipe and fittings, stainless steel adjustable clamping brackets, stainless steel support brackets, stainless steel riser clamps, and drop bowl needed to construct the internal drop connection shall be included in this pay item and will not be paid for separately.

Grouting of the low portion of manhole 71-62183 and existing 6 inch pipe shall be in accordance with the Plans and with all requirements and standards of the City of Ann Arbor Standard Specifications. A flow channel shall be created in the bottom of manhole 71-62183.

MEASUREMENT AND PAYMENT

The 10 inch Drop Connection, Internal as specified will be paid for at the Contract unit price each. Payment includes furnishing the labor, equipment and materials for all necessary excavation, disposing of surplus excavated material, backfilling, and constructing the drop connection, including pipe connections and structure cleaning.

PAY ITEM

10 inch Drop Connection, Internal

<u>PAY UNIT</u>

Each

DETAILED SPECIFICATION FOR

ITEM NO. 215 - SPECIAL MANHOLE WITH VORTEX VALVE

DESCRIPTION

This work shall include complete installation of special manhole (STMH-3), as shown on the Plans, and as directed by the Engineer, including; excavation and proper removal of all excavated materials, including existing structures to be removed; concrete base; pipe connections; insertion over existing sewers; precast structure sections or concrete block; precast weir wall; backfilling and compaction; flow channels; steps; concrete bricks; mortar; frame; cover; adjustment to finish grade; and structure cleaning.

CONSTRUCTION METHODS

Construction of the manhole structure shall comply with all requirements and standards of the City of Ann Arbor Standard Specifications for Type II manholes.

The 3" vortex flow control valve shall be self-activated by utilizing the upstream hydraulic head. The unit shall consist of an intake, a volute and an outlet and shall be installed into the precast weir wall as shown on the Plans. Flow is directed tangentially into the volute to form a vortex that reduces the design peak discharge flow rate from the vortex valve far below an equivalent diameter simple orifice. During low flow conditions, water entering through the inlet of the valve passes through the volute section of the valve with negligible pressure drop. During high flow conditions, a vortex flow pattern develops within the device creating an air filled core. This phenomenon restricts and throttles flow through the device, creating a back pressure in the device immediately upstream of its discharge.

The vortex flow control valve shall be capable of limiting the discharge flow from the sand filter to less than 0.5 cfs throughout the range of upstream head conditions of 0-3'.

The unit shall be constructed of 304 stainless steel and shall include a pivoting bypass door to allow maintenance should plugging occur. The unit shall be installed in the precast structure weir wall using an appropriately sized sleeve and o-ring gaskets.

MEASUREMENT AND PAYMENT

Special manhole with vortex valve as specified will be paid for at the Contract unit price each. Payment includes furnishing the labor, equipment and materials for all necessary excavation, disposing of surplus excavated material, backfilling, and constructing the structure complete, including pipe connections and structure cleaning.

PAY ITEM

Special Manhole with Vortex Valve

PAY UNIT

Each

DETAILED SPECIFICATION FOR ITEM NO. 216 - FLEXIBLE PIPE COUPLINGS

DESCRIPTION

Where pipes of different sizes or materials are joined, FerncoTM Flexible couplings with stainless steel shear rings; Indiana Seal Flexible Couplings, or an Engineer approved equal, shall be used.

CONSTRUCTION METHODS

Flexible couplings shall be installed per the manufacturers' specifications and stainless steel shear rings shall be provided regardless of pipe bedding conditions.

MEASUREMENT AND PAYMENT

The unit prices for this item of work shall include all labor, material, and equipment costs to perform all the work specified in the Standard Specifications and as modified by this Detailed Specification.

PAY ITEM

Flexible Pipe Couplings

PAY UNIT

Each

DETAILED SPECIFICATION

FOR

ITEM #220 – WATER MAIN PIPE ABANDONMENT, MODIFIED ITEM #221 – FIRE HYDRANT ASSEMBLY ABANDONMENT

DESCRIPTION

This work shall include abandoning existing water mains, valves, valve wells, valve boxes, and fire hydrant assemblies of various sizes as required by the Plans. All work shall be done in accordance with the City of Ann Arbor Public Services Department Standard Specifications, and as directed by the Engineer.

MATERIALS

All materials shall meet the requirements specified in Division 7 and 9 of the MDOT 2003 Standard Specifications for Construction as follows:

Mortar Type IISection 702MDOT Class II SandSection 902Masonry UnitsSection 913

Push-on joint plugs, caps, air relief assemblies (for grouting purposes), and thrust blocks shall conform to the City of Ann Arbor Standard Specifications.

METHODS OF CONSTRUCTION

The Construction Methods shall meet all requirements of the City of Ann Arbor Standard Specifications.

In locations as shown on the Plans or where abandoned water main, valves or valve wells are within 2.5 feet of the proposed subgrade, the pipe, valves or valve wells shall be removed completely. The resulting hole or trench shall be backfilled with Class II Sand, in maximum lifts of 12 inches, and be compacted to 95% of its maximum unit weight, if located within the influence paved surfaces or structures. Otherwise, backfill shall be Engineer approved native material, compacted to 90% of its maximum unit weight, in lifts of 12 inches or less, unless otherwise noted on the plans. Caps or plugs shall be installed in accordance with plans or as specified by Engineer.

For all water mains to be abandoned that are greater than 10 inches in diameter, the Contractor shall drain water from abandoned pipe to an adjacent storm sewer, fill the abandoned pipe with 400 psi (minimum) concrete grout, and backfill and compaction of the trench at all access points.

Abandoned (salvaged) valve operating nuts, fire hydrant assemblies and structure covers shall be delivered to the City of Ann Arbor Field Services Unit located at the W.R. Wheeler Service Center at 4251 Stone School Road, Ann Arbor, MI 48108 within two days of their removal. Valve boxes should be disposed of at the contractor's sole expense.

MEASUREMENT AND PAYMENT

The unit price for the pay "Water Main Pipe Abandonment, Modified" shall be paid for on a linear foot (LF) basis and includes all labor, material and equipment costs necessary to abandon or remove the pipe including, but not limited to, excavation, cutting of pipe, push-on joint plugs, caps and thrust blocks, brick and mortar bulkheads, grouting, the furnishing, placement, and compaction of approved granular backfill material, as required, and the removal and proper disposal off-site of excess materials. In addition, this pay item includes the <u>removal and salvage</u> of valves, valve boxes, and manhole rings and covers, the removal of the top 4 feet of valve wells, and breaking out the valve well base.

The unit price for the pay item "Fire Hydrant Assembly Abandonment," includes all labor, material and equipment costs associated with the complete removal of the existing fire hydrant assembly, as specified herein, including but not limited to, excavation MDOT CL II Backfill and compaction; pipe cutting;

thrust block removal; pipe plug; thrust block; salvaging of fire hydrant, valve and valve box and delivery of fire hydrant, valve and valve box to the City of Ann Arbor Field Services Unit located at the W.R. Wheeler Service Center at 4251 Stone School Road, Ann Arbor, MI 48108.

PAY ITEM	PAY UNIT
Water Main Pipe Abandonment, Modified	LF
Fire Hydrant Assembly Abandonment	Each

DETAILED SPECIFICATION FOR ITEM #222 – 6 INCH TEMPORARY WATER MAIN LINE STOP ITEM #223 – 8 INCH TEMPORARY WATER MAIN LINE STOP

DESCRIPTION

All water main work shall be performed in accordance with the current City of Ann Arbor Public Services Area Standard Specifications and as detailed herein.

The Contractor shall furnish all materials, labor and equipment to properly install and set water main line stops into the existing water main(s) at the locations as shown on the plans or as directed by the Engineer.

If the existing mains, upstream and downstream of the proposed new water mains cannot be shut down or taken out of service, locations of proposed line stops will be identified by the Engineer. To ensure that the entire operation shall be accomplished without interruption of service or flow, the installation shall be accomplished by Contractor personnel skilled and experienced in the procedures specific to line stops of the required size(s).

The work shall include, but not be limited to; pavement saw-cutting; excavation and disposal of excavated material; the furnishing, installation, and removal of sheeting and/or shoring where needed; the furnishing, placement and compaction of approved bedding and backfill materials; furnishing and placing suitable, clean, gravel to create a stable working surface at the bottom of the excavation; de-watering; pipe cleaning, measuring, and performing all advance work necessary to prepare for the performance of the line stop; nighttime lighting as required; the removal of all materials and equipment associated with the work when no longer needed; and, any other items needed to complete the work as detailed on the plans and as specified herein.

MATERIALS

Bedding and backfill for areas contained within a segment of water main designated as Trench Detail I (under roadbed), Modified, shall be Granular Material, Class II, meeting the requirements of Section 902. For work within a segment of water main designated as Trench Detail V (outside of the 1:1 influence line of roadbed or curb and gutter), Modified, Granular Material, Class II and Engineer approved native material, placed in accordance with the trench details, shall be used.

The Contractor shall submit to the Engineer two (2) sets of drawings, furnished by manufacturers, fully and distinctly illustrated and describing the Line Stop fittings proposed to be furnished. Work shall not commence until such time as the drawings have been reviewed and accepted by the Engineer.

Line Stop Fittings shall be full encirclement, pressure retention type split tee. It shall consist of two steel weldments; an upper line stop flange saddle plate and a lower saddle plate. These two saddle plates shall be contiguous.

Line Stop Flange: The outlet of each fitting shall be machined from a 150 lb. forged steel flange (ASTM A181 or A105) or from pressure vessel quality steel plate (ASTM A285, Grade C); flat faced and drilled per ANSI B16.5). Suitable independently operated locking devices shall be provided in the periphery of the flange to secure the completion plug.

Line stop Nozzle: The nozzle, which lies between the saddle and the flange shall be fabricated from steel pipe (ASTM A234). After welding and stress relief, the nozzle shall be accurately bored as follows to accommodate the Line stop plugging head:

a) Machine an internal circular shoulder to seal against the circumferential gasket carried on the plugging head.

Completion Plug: The completion plug shall be machined from a stress relieved carbon steel weldment. It shall contain two (2) circumferential grooves: one to receive the locking devices from the Line stop flange, and the second to contain a compressible "O" ring to seal pressure tight against the bore of the flange.

Blind Flange: Each Line stop fitting shall be closed with a blind flange. Facing and drilling of the blind flange shall be compatible with that of the Line stop flange. Minimum blind flange thickness shall be that of AWWA Spec. 207, Class D.

Saddle Alignment Marking: Each saddle-half shall be matched and marked with serial numbers, to insure proper alignment in the field.

Fasteners: All bolts, studs, and nuts used on Line stop, drain/equalization fittings, blind flange, and other elements that shall remain upon completion of the work shall be stainless steel and meet the requirements of ASTM F 593.

General: Manufacturer will exercise extreme care to insure that weldments are of adequate strength, properly shaped, securely reinforced, and free from distortion that could stress the ductile iron main during installation, pressure tapping, or Line stopping operations. All steel shall meet the requirements of ASTM A36, as a minimum. All weldments shall be braced and stress relieved.

Gaskets: Shall be molded from elastomer compounds that resist compression setting and are compatible with water in the 32 to 140 deg. F temperature range.

Upper Line stop Flange Saddle: Shall consist of a saddle plate, a Line stop flange, and a Line Stop nozzle. The interior of the saddle plate, adjacent to and concentric with the O.D. of the nozzle, shall be grooved to retain a gasket which shall seal the saddle plate to the exterior of the ductile iron main. This gasket shall constitute the only seal between the main and the fitting. The flange saddle shall also meet the following requirements:

- a) Saddle plate shall be of a minimum of 0.375" in thickness. It shall be shaped to be concentric to the outside of the ductile iron main. The smallest I.D. of the saddle and its interior rings shall exceed the O.D. of the main by a minimum of 0.250" to allow for ovality of the main;
- b) Line stop nozzle of 0.375" min. wall thickness shall be securely welded to the saddle plate;
- c) The Line Stop flange shall be securely welded to the nozzle. After welding, the assembly shall be braced, stress relieved, and bored to receive the completion plug and the circumferential gasket of the Line Stop machine plugging head; and,
- d) Bolt, nut of stud, nut, and washer assemblies shall be furnished to draw the upper and lower saddles together for sealing. Bolting brackets shall be gusseted.

Lower Saddle Plate: Saddle plate shall be of a minimum 0.375" thickness and shall be shaped to be concentric to the outside brackets shall match upper half.

EQUIPMENT

The equipment shall consist of a cylindrical plugging head that contains a flat, expandable elastomer sealing element. The plugging head shall be advanced into and retracted from the main by means of a linear actuator. When retracted, the plugging head and carrier are housed in an adapter, bolted pressure tight between the tapping valve and the actuator.

Sealing Element: The element shall be monolithically molded from a suitable polyurethane compound. The element shall be flat in a plane perpendicular to the flow in the main. Minimum thickness of the element shall be 4". The bottom of the element shall be semi-circular to conform to the bore of the main.

Drilling equipment: Shall be in good working condition, equipped with power drive to insure smooth cutting, and to minimize shock and vibration. Cutting equipment shall be carbide tipped and capable of being replaced without removal from the jobsite.

Plugging Head: The diameter of the cylindrical plugging head shall be slightly smaller than the bore of the Line Stop nozzle. The plugging head shall have a suitable circumferential gasket to seal against the shoulder in the Line stop nozzle. This gasket shall also seal against the sealing element to prevent bypass flow around the Line stop.

Deposits in Bore of Main: The semi-cylindrical bottom of the plugging head shall be designed to break and dislodge tuberculation and other deposits in the bore of the main which might interfere with a satisfactory Line stop.

CONSTRUCTION METHODS

Installation of proposed line stops mains will require work in close proximity to existing utilities. This must be taken into consideration when the contractor determines the required trench safety requirements. All excavation shall conform to MIOSHA Standards; the Contractor is solely responsible for determining all excavation and trench safety requirements.

If necessary, The City will reduce the pressure to 100 psig or less for the duration of the installations. The entire operation of installing the line stop shall be accomplished without reduction of water pressure in the main(s) below 100 psig. It shall be the responsibility of the Contractor to verify pressure prior to commencing the installation.

Preliminary Field Inspection of Water Main:

Dimensional, specification, and other data regarding the existing mains have been taken from existing records. This information may be inaccurate, out of date, and/or inadequate. The data have not been verified by field inspections. Further, the water main consists of ductile iron pipe which may contain dimensional and structural flaws. In addition, the Contractor shall anticipate that exterior main conditions, bells, service connections, or presence of adjoining utilities may require relocation of proposed line stop. Prior to proceeding with the installation of any line stop, it is necessary to know the exact main outside diameter of the water main, if it has any ovality, and the internal diameter of the pipe before line stop fittings and plugging head sealing elements can be manufactured and/or ordered.

Prior to ordering material, Contractor shall excavate at each proposed location and carefully measure the outside diameter of the water main with calipers along at least four (4) locations to determine ovality and the critical outside diameter of the water main. The Contractor shall determine main wall thickness, uniformity, and structural integrity by means of ultrasonic testing. Data shall be taken to determine extent of internal deposits, tuberculation, etc..

If the Engineer determines that Contractor's data are not adequate, the Engineer may direct Contractor to make one or more pressure taps on main to obtain test pipe coupons for the Engineer's evaluation. The minimum size of the test coupon shall be 5" diameter, drilled through a nominal 6" valve. Pressure tapping saddles and other materials used for inspection taps shall conform to the requirements of this Detailed Specification. The Contractor shall

anticipate that heavy interior corrosion and/or tuberculation exists within the water main.

If, in Engineer's opinion, the proposed location is unsatisfactory based on measurements of the existing pipe at the locations of the proposed line stops, the Engineer will direct excavation at another site. Excavating, de-watering, inspections, backfill, and restoration will be paid for separately in accordance with the applicable contract unit prices or Section 109.05.C and 109.05.D whichever the Engineer deems most appropriate.

Because of possible internal corrosion and deposits in existing water mains, a "bottle-tight" shut down may not occur. A satisfactory shutdown which allows the work to be accomplished (i.e. valve replacement, water main tie-in, etc.) using drainage pumps to de-water excavations, with workmen wearing boots and raingear, if necessary, must be obtained. The Contractor will not be allowed to proceed with further work until an acceptable shutdown is achieved. The Contractor shall be aware that this may require the halting of work and re-scheduling of all work operations.

Contractor shall power wire brush and grind the exterior of the water main to remove any debris, corrosion deposits, or other surface irregularities that might interfere with proper seating and sealing of each line stop fitting against each main. Any structural defects in the water main, service connections, appurtenances, adjacent utilities, etc., that could interfere with the line stop installation shall be immediately reported to Engineer.

All line stop fittings and appurtenances shall be cleaned and disinfected in accordance with the current City of Ann Arbor Public Services Area Standard Specifications prior to bolting any of the line stop fittings in place or commencing any pipe cutting.

Contractor shall fit upper and lower saddle plate assemblies to main, thoroughly checking for proper fit to main. Under no circumstances shall Contractor attempt to force, reshape, or bend saddle plates by excessive tightening of saddle studs while the line stop fitting is assembled around the main. Any required retrofitting shall be accomplished with the fitting removed from the main. Any damage to fitting, accessories, or main shall be repaired at Contractor's expense to the satisfaction of Engineer.

Upper and Lower saddle halves shall be drawn together by bolt assemblies and the Saddle plates shall be bolted together in the horizontal position.

All line stop work shall be performed in accordance with the equipment manufacturers approved work procedures and installation guidelines.

Final closure of the water main shall be accomplished by insertion of a manufacturer-approved completion plug. The Contractor shall test the completion plug sealing through the use of a bleed off assembly in the machine housing.

The Contractor shall remove the temporary valve and the installation of a blind flange shall be completed.

The Contractor shall place polyethylene encasement meeting the requirements of the City of Ann Arbor Standard Specifications for Construction around the upper and lower saddle halves, the blind flange, and to a point at least 1 foot on either side of the saddle halves. All polyethylene encasement shall be securely taped to the water main such that water entry is minimized to the greatest extent possible.

MEASUREMENT AND PAYMENT

The unit prices for this item of work shall include all labor, material, and equipment costs to perform all the work specified in the Standard Specifications and as modified by this Detailed Specification.

PAY ITEM	PAY UNIT
6 inch Temporary Water Main Line Stop	Each
8 inch Temporary Water Main Line Stop	Each

DETAILED SPECIFICATION FOR ITEM #225 – 6 INCH WRAPPED UNDERDRAIN

DESCRIPTION

This work shall consist of furnishing and installing 6-inch diameter geotextile-wrapped, perforated or slotted underdrain pipe, using MDOT 2NS, as directed by the Engineer, for all backfill material.

MATERIALS

The materials shall meet the requirements referenced in Section 404 of the 2012 edition of the MDOT Standard Specifications, except as specified herein.

The Geotextile Filter Fabric for encasing the underdrain pipe shall be an approved material such as nylon, polypropylene, fiberglass, or polyester, and shall be either woven, heat bonded, knitted, or of continuous fibers. The geotextile shall completely cover and be secured to the pipe. In an un-stretched condition, knitted polyester fabrics shall weigh at least 3.0 ounces per square yard, and all other geotextiles shall weigh at least 3.5 ounces per square yard. The fabric shall be strong and tough and have a porosity such that the fabric will retain soil particles larger than 0.106 mm (no. 140 sieve) and shall pass aggregate particles finer than 0.025 mm. Geotextiles shall be stored and handled carefully and in accordance with the both the manufacturer's recommendations and the Engineer's direction, and shall not be exposed to heat or direct sunlight. Torn or punctured geotextiles shall not be used.

CONSTRUCTION METHODS

Geotextile wrapped underdrain shall be installed as shown on the Plans or as directed by the Engineer and in accordance with Section 404 of the 2012 edition of the MDOT Standard Specifications, except as specified herein.

The installation of underdrain shall precede all other construction activities including but not limited to pavement milling, pavement pulverization, pavement removal, pavement patching, and curb repair.

The Contractor shall excavate, cut, remove stumps, remove brush, remove pavement, grade, and trim as needed and as directed, and shall import, furnish, fill, place, grade, and compact MDOT 2NS fine aggregate to construct underdrain as specified on the Plans, and as directed by the Engineer.

The trench shall be constructed to have a minimum width of 18-inches, and shall be typically excavated to the depth specified in the Plans or directed by the Engineer.

The underdrain shall be installed at the line, grade, and depth specified on the Plans or as directed by the Engineer. The minimum percent grade shall be 0.5%, and the minimum cover from top-of-pipe to finished top-of-curb grade shall be 4-feet. The Contractor shall maintain line and grade by means of a laser. The Engineer will not provide line, grade or staking.

Upgrade ends of the pipe shall be closed with suitable plugs to prevent entrance of trench backfill material. All couplings, tees, plugs, and other fittings shall be manufactured and installed so as to prevent any infiltration of trench backfill material.

The Contractor shall tap at least one end of the underdrain into a storm sewer structure, as directed by the Engineer.

During the construction of underdrain runs, the Engineer may direct the Contractor to terminate or modify underdrain construction due to conflicts with buried obstructions or if the minimum 4-foot cover cannot be maintained. There will be no adjustment to the Contract Unit Price due to changes in quantity.

The first lift (bedding) of backfill shall be MDOT 2NS material to a maximum thickness of 3-inches. Subsequent lifts shall be MDOT 2NS material to a maximum thickness of 12 inches.

Removed or excavated materials which are not incorporated into the work shall become the property of the Contractor and shall be immediately removed and properly disposed of off-site. Removed or excavated materials may not be stockpiled overnight on, or adjacent to, the site.

All structures, inlets and manholes shall be maintained free of accumulations of silt, debris, and other foreign matter throughout construction, until the time of final acceptance.

MEASUREMENT AND PAYMENT

Connecting (tapping) underdrain(s) into drainage structure(s) will not be paid for separately, but shall be included in the bid price for this item of work.

Underdrain will be measured in-place by length in lineal feet.

The completed work as measured for this item of work will be paid for at the Contract Unit Price for the following Contract (Pay) Item:

PAY ITEM

PAY UNIT Lineal Foot

6 Inch Wrapped Underdrain

The unit price for this item of work shall include all labor, material, and equipment costs to perform all the work specified in the Standard Specifications and as modified by this Detailed Specification.

DETAILED SPECIFICATION FOR ITEM #226 – MACHINE GRADING, MODIFIED

DESCRIPTION

This work shall consist of constructing earth grades by excavating, cutting, filling, trimming, and grading; general restoration, and sign removals in accordance with the Detailed Specifications elsewhere herein; and maintaining the work in a finished condition until such time that it is accepted by the Engineer. This work shall be done as shown on the Plans, as detailed in the Specifications, and as directed by the Engineer, and in accordance with Section 205 of the 2012 edition of the MDOT Standard Specification for Construction, except as specified herein.

CONSTRUCTION METHOD

The Contractor shall construct earth grades as required to develop the typical and/or detailed crosssection(s) as shown on the Plans, as detailed in the Specifications, and as directed by the Engineer. This shall include, but not be limited to, the excavation of soil, rocks of any size, stumps, logs, and bricks; the removal and proper disposal off-site of surplus excavated material including guardrail; the removal and salvage to owner of landscaping features (dispose off-site if not desired); the scarifying, plowing, disking, moving and shaping of earth; the trimming, grading, compaction and proof-rolling of the prepared subgrade; the importing, furnishing, placement and compaction of embankment and/or fill materials; the full depth saw-cutting of pavement at the removal limits; the grading of sideslopes; general restoration in accordance with the Detailed Specifications elsewhere herein and the general items of the work as specified herein. HMA removal, road subbase and base materials shall be paid for separately.

The Contractor shall remove, add to, re-shape, re-grade, and re-compact the existing roadbed materials, and shall construct the roadway to the cross-section(s) as indicated on the Plans, as detailed in the Specifications, and as directed by the Engineer. The Contractor shall use blade graders, maintainers, vibratory rollers, and/or other equipment as necessary, and as detailed in the Specifications and as directed by the Engineer, for this work. Use of each specific piece of equipment is subject to the approval of the Engineer.

The Contractor shall remove, salvage, deliver to any location within the City limits, and neatly stack/stockpile all bricks, if present, as directed by the Engineer.

The Contractor shall remove other surface features, including signs, located within the grading limits and not otherwise identified, as directed by the Engineer. Signs shall be salvaged and provided to City as directed by the Engineer.

The Contractor shall move excavated and/or imported materials longitudinally and/or transversely where necessary, and as directed by Engineer.

The Contractor shall keep the work well graded and drained at all times.

The Contractor shall not use rubber-tired equipment on the subgrade, when its use causes or may cause, in the opinion of the Engineer, damage to the subgrade. The Contractor shall conduct its operation(s), and provide all necessary equipment, to insure the satisfactory completion of the work without damaging the subgrade. This includes the transporting, stockpiling, rehandling, and movement of materials over additional distances, in lieu of driving on an unprotected, or partially unprotected, subgrade.

The Contractor is solely responsible for the maintenance and protection of the subgrade. Further, any damage to the subgrade which, in the opinion of the Engineer, is caused as a result of the Contractor's operation(s), or its subcontractors' or suppliers' operation(s), shall be repaired by the Contractor at the Contractor's expense. This includes any additional earthwork and/or maintenance materials as directed by the Engineer, for the purposes of the Contractor's maintenance and protection of the subgrade. The Contractor shall not be entitled to any additional compensation for the implementation of these procedures.

The Contractor shall perform all rough and/or finish grading and compaction to the grades shown on the Plans, as detailed in the Specifications, and as directed by the Engineer.

The Contractor shall proofroll all graded and compacted surfaces in the presence of the Engineer as detailed in the Specifications. The Engineer will monitor the proofrolling operation to locate deleterious and/or uncompacted materials, and will direct undercuts as necessary to be paid for as "Subgrade Undercutting - Type II".

At various times throughout the work, the Engineer may direct the Contractor to use smaller and/or lighter equipment, and to defer certain work tasks, in order to protect the grade and/or adjacent areas. The Contractor shall not be entitled to any additional compensation for the use of smaller equipment, lighter equipment, or work task deferral.

Protection of Utilities.- Utility lines may become exposed at, above, or below, the foundation or subgrade elevation during machine grading or subgrade undercutting operations. If this occurs, the Contractor shall excavate around, above and/or below the utility lines, as directed, to complete the machine grading or subgrade undercutting operations. Payment, at contract unit prices, for "Machine Grading, Modified" or "Subgrade Undercutting, Type ___," whichever applies, will be considered as payment in full for this work.

Removal of Cable, Conduits and Pipe.- The Contractor shall remove, and properly dispose of off-site, all abandoned cables, conduit, and pipe encountered at, or above the bottom of any earthwork excavation or undercut. Where the inverts of abandoned, or to be abandoned or removed, conduits or pipe are less than 16 inches below the bottom of any earth excavation or undercut, the conduits and/or pipe shall be removed and the resulting void filled with an Engineer approved material. The fill material shall be compacted to 95% of its maximum unit weight in lifts not exceeding 12 inches. No separate payment will be made for removal of conduit or pipe, or any of the work, described in this section.

The Contractor shall coordinate with the City Forester prior to the removal of any tree roots 2 inches or larger in size.

Excavation for construction of sand filters shall be paid for as part of the item "Sand Filter".

Butt joints are included in the pay item "Remove HMA Pavement".

MEASUREMENT AND PAYMENT

Measurement for payment of the item "Machine Grading, Modified" shall be computed in stationing along Butternut Street and Nordman Road alignments within the project limits, without additional payment for intersecting roadway approaches.

The completed work as measured for this item of work will be paid for at the Contract Unit Price for the following Contract (Pay) Item:

PAY ITEM

PAY UNIT Station

Machine Grading, Modified

The unit price for this item of work shall include all labor, material, and equipment costs to perform all the work specified in the Standard Specifications and as modified by this Detailed Specification.

DETAILED SPECIFICATION FOR ITEM #227 - SUBGRADE UNDERCUTTING - TYPE II

DESCRIPTION

This work includes removal of unsuitable granular base, subbase or clay material(s) to depths as specified by the Engineer.

CONSTRUCTION METHOD

After the pavement has been removed, <u>and/or</u> after rough/finish grading, <u>and/or</u> at the time of proofrolling, the Engineer may inspect the grade to determine the need for, and the limits of, undercuts. After undercut areas are excavated to the depths as directed by the Engineer, the areas shall be trimmed, shaped, evenly graded and recompacted to not less than 95% of the soils maximum unit weight as determined by the AASHTO T-180 test. The Contractor shall properly dispose of all excess materials.

Subgrade Undercutting - Type II shall be backfilled with Class II Sand or other material(s), as directed by the Engineer. The backfill material shall be compacted to not less than 98% of its maximum unit weight as determined by the AASHTO T-180 test. The fill material(s) for Subgrade Undercutting Type II shall be paid at the Contract unit price for the corresponding items of work as used which is Sand Subbase Course, Class II - C.I.P.

The Contractor shall remove, salvage, deliver to any location within the City limits, and neatly stack/stockpile all bricks, if present, as directed by the Engineer.

The Contractor shall remove, add to, re-shape, re-grade, and re-compact the existing roadbed materials, and shall construct the roadway to the cross-section(s) as indicated on the Plans, as detailed in the Specifications, and as directed by the Engineer. The Contractor shall use blade graders, maintainers, vibratory rollers, and/or other equipment as necessary, and as directed by the Engineer, for this work. Use of each specific piece of equipment is subject to the approval of the Engineer.

At various times throughout the work, the Engineer may direct the Contractor to use smaller and/or lighter equipment, and to defer certain work tasks, in order to protect the grade and/or adjacent areas. The Contractor shall not be entitled to any additional compensation for the use of smaller equipment, lighter equipment, or work task deferral.

MEASUREMENT AND PAYMENT

These items of work shall be measured for payment by calculating the volume of the undercut excavation prior to the placement of backfill.

The completed work as measured for these items of work will be paid for at the Contract Unit Prices for the following Contract (Pay) Items:

PAY ITEM

PAY UNIT

Cubic Yard

Subgrade Undercutting - Type II

The unit prices for these items of work shall include all labor, material, and equipment costs to perform all the work specified in the Standard Specifications and as modified by this Detailed Specification.

DETAILED SPECIFICATION FOR ITEM #232 HMA PAVEMENT LEVELING/TOP – LVSP

DESCRIPTION

This work shall consist of constructing HMA pavement base and leveling/top courses in accordance with Division 5 and Section 904 of the 2012 edition of the MDOT Standard Specifications, current supplemental MDOT specifications, and the City of Ann Arbor Standard Specifications, except as modified herein, and as directed by the Engineer.

MATERIALS AND EQUIPMENT

<u>General</u>

The HMA mixtures to be used for this work shall be as follows:

WORK ITEM

MDOT HMA MIXTURE

HMA Pavement Leveling/Top Low Volume Superpave (LVSP)

Binders for Low Volume Superpave mixes shall be PG 58-28, or as directed by Engineer. These shall meet the requirements specified in Section 904 of the 2012 edition of the MDOT Standard Specifications, and any current supplemental MDOT specifications.

The Contractor shall have a 10-foot long straight-edge, backhoe, air-compressor and jackhammer available during all paving operations.

The Aggregate Wear Index (AWI) number for this project is 260 for 5E3 and 220 for 4E03. This AWI number applies to all aggregates used in all top course mixtures. Blending aggregates to achieve this AWI requirement is permitted in accordance with current MDOT Standards, and Supplemental Specifications.

Reclaimed Asphalt Pavement (RAP) in HMA Mixtures

The use of Reclaimed Asphalt Pavement (RAP) in HMA mixtures shall be in accordance with Section 501.02.A.2 of the 2012 edition of the MDOT Standard Specifications, and the City of Ann Arbor Standard Specifications.

CONSTRUCTION METHODS

All concrete work shall be completed prior to placing HMA mixtures.

The Contractor shall have a 10-foot long straight-edge, backhoe, air-compressor and jackhammer available during all paving operations.

Prior to placing the bond coat, the Contractor shall kill all vegetation (within the area to be paved) by applying an approved weed killer ("Round-Up" by Monsanto, or equal), shall thoroughly clean all joints & cracks in the existing pavement (and any gutter to be overlaid) with compressed air and/or vacuum-type street cleaning equipment to remove all dirt and debris to a depth of at least 1-inch, and shall thoroughly clean the entire surface to be paved, with a Vac-All or similar vacuum-type street cleaning equipment.

MDOT SS-1h bond coat shall be applied at a uniform rate of 0.1 gallons/square yard, on all exposed, existing HMA and concrete surfaces which will come in contact with the new HMA material. The Contractor shall take extra care to avoid covering surfaces which are not to be paved. After September 15, SS-1h bond coat shall not be diluted by more than 25%.

The Contractor shall place HMA wedges using the leveling or base mixture specified herein, as directed by the Engineer, prior to placing the top course. Such wedging shall be measured and paid for at the respective unit price of the appropriate HMA Pavement item.

Construction of butt joints, where directed by the Engineer, shall be measured and paid for as "Remove HMA Pavement".

The Contractor shall schedule the paving operation to avoid longitudinal cold joints.

HMA top and leveling courses shall be placed in a 2-inch lift; the base course shall be placed in a 3-inch lift.

All specified HMA thickness dimensions are compacted-in-place.

The Contractor shall construct the pavement courses to provide the final cross-slopes (crowns) specified by the Engineer.

The Contractor shall construct feather joints, and shall feather the top course at structures, in drive approaches, and at intersection joints, as directed by the Engineer. Feather joints shall vary the thickness of the asphalt from 0.0-inches to the required full paving thickness (approximately $1\frac{1}{2}$ -inches) over a 5-foot to 15-foot distance, or as directed by the Engineer. The Contractor shall rake all large aggregates out of the HMA mixture in feather joints, prior to compaction.

The Contractor shall provide a minimum of two rakers during the placement of all top courses. Further, the Contractor shall provide, when directed by the Engineer, a second "Break-Down" roller in order to achieve the specified asphalt densities.

The Contractor shall provide a minimum of 24-hour notice to the Engineer prior to paving, and shall obtain a "Permit To Pave" from the Engineer in advance of scheduling paving.

The Contractor and Engineer shall carefully observe the paving operation for signs of faulty mixtures. Points of weakness in the surface shall be removed or corrected by the Contractor, at his/her expense, prior to paving subsequent lifts of HMA material. Such corrective action may include the removal and replacement of thin or contaminated sections of pavement, including sections that are weak or unstable. Once the Contractor or his representative is notified by the Engineer that the material being placed is out of allowable tolerances, or there is a problem with the paving operation, the Contractor shall stop the paving operation at once, and shall not be permitted to continue placing HMA material until again authorized by the Engineer.

During the placement of all courses, the speed of the paving machine(s) shall not exceed 50-feet per minute.

The Contractor shall furnish and operate enough materials and equipment so as to keep the paving machine(s) moving continuously at all times. Failure to do so shall be cause for the suspension of the paving operation until the Contractor can demonstrate to the satisfaction of the Engineer, that sufficient resources have been dedicated to perform the work in accordance with the specifications.

Each layer of HMA mixture shall be compacted to between 92 to 96 percent (or as determined acceptable by the engineer) of the theoretical maximum density, as listed on the approved Job Mix Formula.

At various times throughout the work, the Engineer may direct the Contractor to use smaller and/or lighter equipment, and to defer certain work tasks, in order to protect the grade and/or adjacent areas. The Contractor shall not be entitled to any additional compensation for the use of smaller equipment, lighter equipment, or work task deferral.

MEASUREMENT AND PAYMENT

Measurement of these HMA paving items shall be by the ton, in place. Unused portions of material loads shall be returned to the plant and re-weighed, and the corrected weight slip shall be provided to the Engineer. All weight slips must include the type of mixture (codes are not acceptable), as well as vehicle number, gross weight, tare weight and net weight.

Corrective action shall be enforced as described at Division 5 of the 2012 MDOT Standard Specifications

and will be based on the City's testing reports.

All costs for furnishing and operating vacuum-type street cleaning equipment, backhoes, jackhammers, and air compressors shall be included in the bid prices for these items of work or in the item of work "General Conditions."

The completed work as measured for these items of work will be paid for at the Contract Unit Prices for the following Contract (Pay) Items:

PAY ITEM

PAY UNIT

Ton

HMA Pavement Leveling/Top - LVSP

The unit prices for these items of work shall include all labor, material, and equipment costs to perform all the work specified in the Standard Specifications and as modified by this Detailed Specification.

DETAILED SPECIFICATION FOR ITEM #240 CONCRETE CURB OR CURB AND GUTTER - ALL TYPES ITEM #241 CONCRETE CURB OR CURB AND GUTTER - ALL TYPES (HIGH EARLY) ITEM #242 4 INCH CONCRETE SIDEWALK ITEM #243 6 INCH CONCRETE SIDEWALK RAMP ITEM #244 6 INCH CONCRETE DRIVE - HIGH-EARLY

DESCRIPTION

This work shall consist of constructing concrete items including curb, gutter, curb and gutter, sidewalks, drive approaches, City of Ann Arbor Type M drive openings, all of any type and/or dimensions, all of either regular, fibermesh reinforced, and/or high-early concrete, in accordance with Sections 601, 602, 603, 801, 802, and 803 of the 2012 edition of the MDOT Standard Specifications for Construction, except as specified herein, as shown on the Plans, as shown in this Detailed Specification, and as directed by the Engineer.

The Contractor is responsible to construct all sidewalks, sidewalk ramps, curbs, and all other concrete items within ADAAG compliance. All sidewalks and curb ramps must be constructed in accordance with MDOT Standard Detail R-28 Series (version in place at time of the bid letting).

MATERIALS

Concrete mixtures shall be as follows (or as directed by the Engineer), and concrete materials shall meet the requirements specified in the referenced sections of the MDOT Standard Specifications:

<u>Concrete Item</u>	Concrete Mixture	MDOT Section
Curb or Curb & Gutter	P1, 6-sack	601
Curb or Curb & Gutter, High-Early	HE, 8.4-sack	601
4" or 6" Sidewalk or Ramp	P1, 6-sack	601
6" Drive - High-Early	HE, 8.4-sack	601

CONSTRUCTION METHODS

<u>General</u>

Concrete items, including sidewalk, non-integral curb/gutter, drives, and structure adjustments shall be completed prior to the placement of pavement.

All subgrade work shall be completed prior to placing concrete items, unless directed or approved by the Engineer.

The subbase shall be trimmed to final elevation before placing curb. Curb shall not be placed on a pedestal or mound.

The Contractor shall excavate, cut, remove stumps, remove brush, remove pavement, grade, and trim as needed and as directed, and shall import, furnish, fill, place, grade, and compact Class II granular material and 21AA Aggregate material as needed to: construct new concrete items; to repair or replace existing concrete items to their new specified/directed elevations/locations, including all necessary grading at elevation changes of curb and gutter, sidewalks and ramps; and at locations where existing concrete items are to be removed and turf is to be established in its place.

At locations where the constructed subbase becomes either disturbed, saturated or otherwise damaged, and where directed by the Engineer, the Contractor shall remove a minimum 6-inch thick layer of the

subbase and replace it with "Sand Subbase Course, CL II - C.I.P.". If additional subgrade requires removal as directed by the Engineer refer to specification for "Subgrade Undercutting – Type II".

The Contractor shall coordinate with the City Forester prior to the removal of any tree roots with diameters 2" or greater.

The Contractor is responsible for any damage to concrete items, including but not limited to vandalism; vehicular, pedestrian and/or miscellaneous structural damage; surface texture damage; and rain damage.

The Contractor shall maintain on-site at all times, a sufficient quantity of adequate materials to protect concrete items. The Engineer may suspend or defer concrete placement if rain protection is not available. The Contractor shall not be entitled to any additional compensation due to work suspension or deferral resulting from a lack of adequate rain protection.

The Contractor shall perform full-depth saw cutting at removal limits, including those necessary to construct 2-foot wide Type M drive openings, and including those necessary to provide for the partial removal of existing drive approaches, as shown on the Plans, as directed by the Engineer, and as marked for removal.

The subbase and adjacent concrete shall be sufficiently wet-down with water prior to placing concrete, to prevent water loss from the new concrete, and to form a better bond between old and new concrete. If a cold-joint becomes necessary, (the) existing concrete surface(s) shall be cleaned with compressed air to expose the aggregate in the concrete.

Where it is necessary to remove existing pavement to provide space for concrete formwork, a sufficient amount of the existing pavement shall be removed to allow for the use of a vibratory plate compactor in front of the curb.

Where concrete items are placed in areas adjacent to existing pavement that is beyond the general resurfacing (pavement removal and/or milling) limits, the adjacent pavement area shall be backfilled and permanently patched within 48-hours of the removal of concrete formwork. The backfill material shall be MDOT 21AA aggregate compacted in place to 95%, up to the elevation of the proposed bottom of pavement. The pavement patching material(s) shall be as specified and as directed by the Engineer.

Where concrete items are placed adjacent to existing pavement that is within areas scheduled for subsequent pavement removal and/or milling, the adjacent pavement area shall, within 48-hours of the removal of concrete formwork, be backfilled with MDOT 21AA aggregate compacted in place to 95% up to the elevation of the bottom of the adjacent pavement.

Prior to compacting backfill in front of curb and gutter, the back of curb shall be backfilled with approved material and compacted by mechanical means to 95%.

At various times throughout the work, the Engineer may direct the Contractor to use smaller and/or lighter equipment, and to defer certain work tasks, in order to protect the grade and/or adjacent areas. The Contractor shall not be entitled to any additional compensation for the use of smaller equipment, lighter equipment, or work task deferral.

Contraction Joints in Sidewalk

Contraction joints shall be placed at 5-foot intervals and may be tooled or sawed. The method of forming joints and spacing shall be approved by the Engineer prior to construction.

Expansion Joints in Sidewalks

³/₄-inch wide expansion joints shall be placed through concrete sidewalks in line with the extension of all property lines, at all expansion joints in the abutting curb, gutter, and combination curb and gutter, and as directed by the Engineer. Transverse expansion joints shall be placed through the sidewalks at uniform intervals of not more than 300-feet.

¹/₂-inch wide expansion joints shall be placed between the sidewalk and back of abutting curb or gutter, at the juncture of two sidewalks, between the sidewalk and buildings and other rigid structures, and as

directed by the Engineer.

Expansion Joints in Curb and Gutter

³/₄-inch wide expansion joints shall be placed at all street returns, at all expansion joints in an abutting pavement, at each side of all driveways (at radius points), elsewhere at 300-foot maximum intervals, and as directed by the Engineer.

Expansion joint material shall extend to the full depth of the joint. After installation, the top shall not be above the concrete nor be more than $\frac{1}{2}$ -inch below it. No reinforcing steel shall extend through expansion joints.

Plane of Weakness Joints in Curb and Gutter

Intermediate plane of weakness joints shall be placed to divide the structure into uniform sections, normally 10-feet in length, with a minimum being 8-feet in length, and shall be placed opposite all plane of weakness joints in the abutting concrete base course.

Plane of weakness joints shall be formed by narrow divider plates, which shall extend 3-inches into the exposed surfaces of the curb or curb and gutter. Plates shall be notched, if necessary, to permit the steel reinforcement to be continuous through the joint.

MEASUREMENT AND PAYMENT

No additional compensation will be paid for the construction of concrete items adjacent to existing concrete curb, gutter, pavement, or any other pavement or surface feature(s) which requires modified construction to smoothly blend the proposed to existing.

No additional compensation will be paid for the removal of existing subgrade, subbase or base necessary to construct item per City of Ann Arbor standards, and replacement with approved "Sand Subbase Course, CL II - C.I.P.". Removal of a greater depth, as directed by the Engineer, shall be paid for as "Subgrade Undercutting – Type II".

A deduction in length for catch basins and inlet castings will be made to measurements of Curb and Gutter.

Curb, gutter, curb and gutter, and City of Ann Arbor type M openings, shall be paid as "Concrete Curb and Gutter – All Type".

Payment for saw cutting for Type M openings and for partial removal of existing drives shall be included in the price for the item of work, "Remove Concrete Sidewalk and Drives - Any Thickness", and will not be paid for separately.

Payment for the removal of HMA pavement and aggregate base to provide space for concrete formwork and vibratory plate compactor shall be included in the price for the item of work, "Remove Concrete Curb and Gutter - Any Type", and will not be paid for separately.

The Item, "Detectable Warnings, Cast In Place" will be measured and paid for by the square foot of area stamped, typically 2' x 5'. This measurement/payment is in addition to the measurement/payment for the concrete ramp placement.

Completed work as measured for these items of work will be paid for at Contract Unit Price for the following Contract (Pay) Items:

PAY ITEMS	PAY UNIT
Concrete Curb or Curb and Gutter – All Types	Lineal Foot
Concrete Curb or Curb and Gutter – All Types (High Early)	Lineal Foot
4 Inch Concrete Sidewalk	Square Foot
6 Inch Concrete Sidewalk Ramp	Square Foot

6 Inch Concrete Drive - High Early

The unit prices for these items of work shall include all labor, material, and equipment costs to perform all the work specified in the Standard Specifications and as modified by this Detailed Specification.

DETAILED SPECIFICATION FOR ITEM #245 -DETECTABLE WARNING, CAST IN PLACE

DESCRIPTION

This work shall consist of furnishing and installing cast in place detectable warning units in compliance to the Americans with Disability Act (ADA). All work shall be in accordance with MDOT Standard Detail R-28 Series (version in place at time of the bid letting).

MATERIALS AND CONSTRUCTION METHODS

The detectable warning tiles shall be ceramic cement or composite polymer concrete (CRC), colored as Federal Number 22144 (frequently referred to as "Colonial Red" or "Brick Red"). The detectable warning tiles shall meet the following dimensions and tolerances:

1. Dimensions: Cast In Place Detectable/tactile Warning Surface Tiles shall be held within the following dimensions and tolerances:

Length: 24"

Width: The full width of the approaching walk (60" for typical sidewalk)

Depth: 1.375 (1-3/8") (+/-) 5% max.

Face Thickness: 0.1875 (3/16") (+/-) 5% max. Warpage of Edge: 0.5% max.

Embedment Flange Spacing: shall be no greater than 3.1"

- 2. Water Absorption of Tile when tested by ASTM D 570-98 not to exceed 0.05%.
- 3. Slip Resistance of Tile when tested by ASTM C 1028-96 the combined Wet and Dry Static Co-Efficient of Friction not to be less than 0.80 on top of domes and field area.
- 4. Compressive Strength of Tile when tested by ASTM D 695-02a not to be less than 28,000 psi.
- 5. Tensile Strength of Tile when tested by ASTM D 638-03 not to be less than 19,000 psi.
- 6. Flexural Strength of Tile when tested by ASTM D 790-03 not to be less than 25,000 psi.
- 7. Chemical Stain Resistance of Tile when tested by ASTM D 543-95 (re approved 2001) to withstand without discoloration or staining 10% hydrochloric acid, urine, saturated calcium chloride, black stamp pad ink, chewing gum, red aerosol paint, 10% ammonium hydroxide, 1% soap solution, turpentine, Urea 5%, diesel fuel and motor oil.
- 8. Abrasive Wear of Tile when tested by BYK Gardner Tester ASTM D 2486-00 with reciprocating linear motion of 37± cycles per minute over a 10" travel. The abrasive medium, a 40 grit Norton Metallite sand paper, to be fixed and leveled to a holder. The combined mass of the sled, weight and wood block is to be 3.2 lb. Average wear depth shall not exceed 0.060 after 1000 abrasion cycles when measured on the top surface of the dome representing the average of three measurement locations per sample.
- 9. Resistance to Wear of Unglazed Ceramic Tile by Taber Abrasion per ASTM C501-84 (re approved 2002) shall not be less than 500.
- 10. Fire Resistance of Tile when tested to ASTM E 84-05 flame spread shall be less than 15.
- 11. Gardner Impact to Geometry "GE" of the standard when tested by ASTM D 5420-04 to have a mean failure energy expressed as a function of specimen thickness of not less than 550 in. Ibf/in. A failure is noted when a crack is visible on either surface or when any brittle splitting is observed on the bottom plaque in the specimen.

- 12. Accelerated Weathering of Tile when tested by ASTM G 155-05a for 3000 hours shall exhibit the following result E < 4.5, as well as no deterioration, fading or chalking of surface.
- 13. Accelerated Aging and Freeze Thaw Test of Tile and Adhesive System when tested to ASTM D 1037-99 shall show no evidence of cracking, delamination, warpage, checking, blistering, color change, loosening of tiles or other detrimental defects.
- 14. Salt and Spray Performance of Tile when tested to ASTM B 117-03 not to show any deterioration or other defects after 200 hours of exposure.
- 15. AASHTO HB-17 single wheel HS20-44 loading "Standard Specifications for Highways and Bridges". The Cast In Place Tile shall be mounted on a concrete platform with a ¹/₂" airspace at the underside of the tile top plate then subjected to the specified maximum load of 10,400 lbs., corresponding to an 8000 lb individual wheel load and a 30% impact factor. The tile shall exhibit no visible damage at the maximum load of 10,400 lbs.
- 16. Embedment flange spacing shall be no greater than 3.1" center to center spacing as illustrated on the product Cast In Place drawing.

CONSTRUCTION METHODS

The contractor shall follow manufacturer specifications for installation, except where they conflict with MDOT Standard Detail R-28 Series (version in place at time of the bid letting).

MEASUREMENT AND PAYMENT

The completed work as measured for this item of work will be paid for at the Contract Unit Prices for the following Contract (Pay) Item:

PAY ITEM

PAY UNIT Square Foot

Detectable Warning, Cast In Place

The unit price for this item of work shall include all labor, material, and equipment costs to perform all the work specified in the Standard Specifications and as modified by this Detailed Specification.

DETAILED SPECIFICATION FOR ITEM #250 - SAND SUBBASE COURSE, CLASS II - C.I.P. ITEM #251 – AGGREGATE SURFACE COURSE, 22A, 8 INCH ITEM #252 - AGGREGATE BASE COURSE, 21AA - C.I.P.

DESCRIPTION

This work shall consist of constructing an aggregate subbase or base course on an existing aggregate surface, or on a prepared subgrade in accordance with Sections 301, 302 and 307 of the 2012 edition of the MDOT Standard Specifications for Construction, except as specified herein.

MATERIAL

The materials used for this work shall be MDOT 21AA, 22A and Class II granular material meeting the requirements of the City of Ann Arbor Standard Specifications.

CONSTRUCTION METHOD

Sand or aggregate courses shall not be placed if, in the opinion of the Engineer, there are any indications that they may become frozen before their specified densities are obtained.

Sand or aggregate courses shall not be placed on a frozen base, subbase or subgrade.

The Contractor shall not use rubber-tired equipment on the grade, when its use causes, or may cause, in the opinion of the Engineer, damage to the grade. The Contractor shall conduct his/her operation(s), and provide all necessary equipment, to insure the satisfactory completion of the work without damaging the grade. This includes the transporting, stockpiling, rehandling, and movement of materials over additional distances, in lieu of driving on an unprotected, or partially unprotected, grade.

The Contractor is solely responsible for the maintenance and protection of the grade. Further, any damage to the grade, which, in the opinion of the Engineer, is caused as a result of the Contractor's operation(s), or his/her subcontractors' or suppliers' operation(s), shall be repaired by the Contractor at the Contractor's expense. This includes any additional earthwork and/or maintenance materials as directed by the Engineer, for the purposes of the Contractor's maintenance and protection of the grade.

The Contractor shall shape the base, subbase and subgrade to the elevations, crowns, and grades as specified on the Plans and as directed by the Engineer. This may include regrading the subbase to provide different crown grades than those existing prior to the construction.

The Contractor shall remove, add to, re-shape, re-grade, and re-compact the existing roadbed materials, and shall construct the roadway to the cross-section(s) as indicated on the Plans, as detailed in the Specifications, and as directed by the Engineer. The Contractor shall use blade graders, maintainers, vibratory rollers, and/or other equipment as necessary, and as directed by the Engineer, for this work. Use of each specific piece of equipment is subject to the approval of the Engineer.

The Contractor shall maintain the base, subbase and subgrade in a smooth, well drained condition at all times.

Sand and aggregate courses shall be placed in uniform layers such that when compacted, they have the thicknesses shown on the Plans, or as directed by the Engineer. The loose measure of any layer shall not be more than 9-inches or less than 4-inches.

Sand subbase and aggregate base courses shall be compacted to not less than 98% of their respective maximum unit weights, as determined by the AASHTO T-180 test.

All granular materials shall be deposited from trucks or through a spreader in a manner that will minimize segregation of material.

Manholes, valve boxes, inlet structures and curbs shall be protected from damage. Manholes & inlet

structures shall be continuously cleaned of construction debris and properly covered at all times during the construction. Upon completion of each day's work, manholes, water valve boxes, inlets and catch basins shall be thoroughly cleaned of all extraneous material.

At various times throughout the work, the Engineer may direct the Contractor to use smaller and/or lighter equipment, and to defer certain work tasks, in order to protect the grade and/or adjacent areas. The Contractor shall not be entitled to any additional compensation for the use of smaller equipment, lighter equipment, or work task deferral.

MEASUREMENT AND PAYMENT

Where granular materials are used as base, as subbase, or as fill for excavations in Machine Grading areas, items of work "Aggregate Base Course, 21AA -C.I.P." and "Sand Subbase Course, CL II - C.I.P." shall be measured and paid accordingly.

Where granular materials are used as fill for undercuts at locations other than Machine Grading areas, item of work "Aggregate Surface Course, 22A, 8 inch.", "Aggregate Base Course, 21AA -C.I.P." and/or "Sand Subbase Course, CL II - C.I.P." shall be measured and paid accordingly.

The completed work as measured for these items of work will be paid for at the Contract Unit Prices for the following Contract (Pay) Items:

PAY ITEM	<u>PAY UNIT</u>
Sand Subbase Course, Class II - C.I.P.	Cubic Yard
Aggregate Surface Course, 22A, 8 inch	Square Yard
Aggregate Base Course, 21AA - C.I.P.	Cubic Yard

The unit prices for these items of work shall include all labor, material, and equipment costs to perform all the work specified in the Standard Specifications and as modified by this Detailed Specification.

DETAILED SPECIFICATION FOR ITEM #260 - REMOVE HMA PAVEMENT

DESCRIPTION

This work shall consist of removing HMA surface/base as described in the City of Ann Arbor Standard Specifications, except as modified herein, and as directed by the Engineer.

CONSTRUCTION METHOD

The Contractor shall remove HMA surfaces, HMA bases, and brick bases of any thickness from any aggregate and/or concrete base course, without the removal of the aggregate or concrete base, all as shown on the Plans, as marked in the field, and as directed by the Engineer.

The Contractor shall remove, salvage, deliver to any location within the City limits or City-owned property, and neatly stack/stockpile all bricks, if present, as directed by the Engineer.

The Contractor shall remove and properly dispose of all excavated material and debris, including all asphalt and concrete. The Contractor shall not stockpile excavated material overnight on, or adjacent to, the site.

In areas where HMA pavement removal is to be performed adjacent to existing HMA pavement that is to remain, the pavement shall be saw cut prior to removal. Backhoe teeth, jackhammers equipped with spike points, milling machines, and backhoe mounted wheel cutters shall not be used.

Damage to adjacent pavement, pavement base, subbase, curb, gutter, sidewalk, utility structures, or other site features, due to removal operations shall be repaired by the Contractor, at the Contractor's expense, as directed by the Engineer.

The Contractor shall construct butt-joints, and trim butt-joints just prior to HMA paving as shown on the Plans, and as directed by the Engineer.

At various times throughout the work, the Engineer may direct the Contractor to use smaller and/or lighter equipment, and to defer certain work tasks, in order to protect the grade and/or adjacent areas. The Contractor shall not be entitled to any additional compensation for the use of alternate equipment, or work task deferral.

MEASUREMENT AND PAYMENT

The areas to be removed shall be marked and measured prior to the removal of any material. Measurement shall take place with both the Engineer and the Contractor (or their agents) present. Both parties shall come to an agreement regarding removal quantities prior to the actual removal of HMA pavement.

The completed work as measured for these items of work will be paid at the Contract Unit Prices for the following Contract (Pay) Item:

PAY ITEM

PAY UNIT Square Yard

Remove HMA Pavement

The unit prices for these items of work shall include all labor, material, and equipment costs to perform all the work specified in the Standard Specifications and as modified by this Detailed Specification.

DETAILED SPECIFICATION FOR ITEM #261 - REMOVE CONCRETE CURB OR CURB & GUTTER - ANY TYPE ITEM #262 - REMOVE CONCRETE SIDEWALK AND DRIVE - ANY THICKNESS

DESCRIPTION

This work shall consist of removing concrete curb, gutter, curb and gutter, integral curb, sidewalk, sidewalk ramps, drive openings, and drives as shown on the Plans, as detailed in the Specifications, and as directed by the Engineer, in accordance with Section 204 of the 2012 edition of the MDOT Standard Specifications for Construction, except as specified herein, and as directed by the Engineer.

CONSTRUCTION METHOD

The Contractor shall remove concrete curb, gutter, curb & gutter, integral curb, sidewalk, sidewalk ramps, drive openings, and drives, all regardless of the type and thickness, and all as shown on the Plans, as detailed in the Specifications, and as directed by the Engineer.

Prior to the start of removals, the Engineer and Contractor together shall field measure all removals.

The Contractor shall perform full-depth saw cutting at removal limits, including those necessary to construct 2-foot wide City of Ann Arbor Type M drive openings, and including those necessary to provide for the partial removal of existing drive approaches as shown on the Plans, as directed by the Engineer, and as marked for removal. The Contractor shall cut steel reinforcement bars as directed by the Engineer at all areas of removal.

The Contractor shall remove, salvage, deliver to any location within the City limits, and neatly stack/stockpile all bricks, if present, as directed by the Engineer.

The Contractor shall excavate, cut, remove stumps, remove brush, grade, and trim as needed and as directed, and shall import, furnish, fill, place, grade, and compact granular material as needed to: construct new concrete items; to repair or replace existing concrete items; to relocate existing concrete items to their new specified/directed elevations/locations, including all necessary grading at elevation changes of curb and gutter, sidewalks and ramps; and at locations where existing concrete items are to be removed and turf is to be established in its place.

The Contractor shall coordinate with the City Forester prior to the removal of any tree roots.

At various times throughout the work, the Engineer may direct the Contractor to use smaller and/or lighter equipment, and to defer certain work tasks, in order to protect the grade and/or adjacent areas. The Contractor shall not be entitled to any additional compensation for the use of smaller equipment, lighter equipment, or work task deferral.

The Contractor shall re-shape, re-grade, and re-compact the existing roadbed materials to the crosssection(s) as indicated on the Plans, as detailed in the Specifications, and as directed by the Engineer. The Contractor shall use blade graders, maintainers, vibratory rollers, and/or other equipment as necessary, and as directed by the Engineer. The use of each specific piece of equipment is subject to the approval of the Engineer.

The Engineer may direct aggregate base materials to be either removed from or added to the job-site, to properly complete the work. Where the Engineer directs the addition of such materials, they shall be paid for as either the Item of Work: "21AA Limestone - C.I.P.", "Aggregate Base Course, 21AA - C.I.P." or "Sand Subbase Course, CL II - C.I.P.". Where the Engineer directs such materials to be removed, they will not be paid for separately, but shall be included in the appropriate concrete removal item.

Where existing concrete curb & gutter is to be replaced on a street with a concrete (or brick) base, the Engineer may direct the Contractor to remove a 1-to-2-foot wide, full-depth section of pavement and pavement base from immediately in front of the curb & gutter. As part of this pavement/base removal, the Contractor shall perform additional (double) full-depth saw-cutting along the entire removal limits,

and shall take sufficient care so as not to damage and/or disturb any adjacent pavement, pavement base, and/or any other site feature, all as directed by the Engineer. The removals shall be to a sufficient width and depth to allow for the placement and removal of the curb & gutter formwork. After the removal of the formwork, the Contractor shall replace the concrete base to its original thickness and elevation(s).

Excavated/removal areas shall be adequately protected with barricades or fencing at all times.

Removed or excavated materials which are not incorporated into the work shall become the property of the Contractor and shall be immediately removed and properly disposed of off-site. Removed or excavated materials may not be stockpiled overnight on, or adjacent to, the site.

Subbase or subgrade removed without authorization by the Engineer shall be replaced and compacted by the Contractor at the Contractor's expense, with materials specified by the Engineer.

The Contractor shall restore all disturbed areas to better than or equal to their original condition. This includes the placement and compaction of 2.5 inches of topsoil, followed by placement of grass seed, followed by the placement of 0.5 inches of topsoil at all turf restoration locations, and at locations where concrete items are removed and turf is to be established. All restoration work and materials shall be in accordance with the City Standard Specifications. Restoration work must be performed within one week of the placement of the wearing course for each street.

MEASUREMENT AND PAYMENT

Sidewalk ramp removal shall be measured and paid for as "Remove Concrete Sidewalk and Driveways - Any Thickness".

Payment for saw cutting to create or modify Type M openings, and to allow for the partial removal of existing drives shall be included in the price of the item of work, "Remove Concrete Sidewalk & Driveways - Any Thickness", and will not be paid for separately.

All sawcutting required for removals shall be included in the appropriate item of work, and will not be paid for separately.

Restoration work, including backfilling, compacting, HMA patching adjacent to concrete items, topsoiling and seeding will not be paid for separately, but shall be included in the appropriate associated items of work.

Concrete removal items shall be field measured and paid for at the Contract Unit Prices for their respective Contract (Pay) Items as follows:

PAY UNIT

Lineal Foot

Square Foot

PAY ITEM

Remove Concrete Curb or Curb and Gutter - Any Type Remove Concrete Sidewalk and Drive - Any Thickness

The unit prices for these items of work shall include all labor, material, and equipment costs to perform all the work specified in the Standard Specifications and as modified by this Detailed Specification.

DETAILED SPECIFICATION FOR ITEM #272 – PLASTIC DRUM – LIGHTED, ITEM #273 – TYPE III LIGHTED BARRICADE, FURNISH & OPERATE ITEM #274 – TEMPORARY TYPE B SIGNS ITEM #275 – SOLAR POWERED ARROW BOARD, FURNISH & OPERATE ITEM #276 – LIGHTED, HIGH INTENSITY, CHANNELIZING DEVICE, FURNISH & OPERATE

DESCRIPTION

This work shall consist of protecting and maintaining vehicular and pedestrian traffic, in accordance with Sections 103.05, 103.06, and 812, of the 2012 MDOT Standard Specifications for Construction; Part 6 of the Michigan Manual of Uniform Traffic Control Devices, Latest Revised Edition (MMUTCD); and the City of Ann Arbor Public Services Department Standard Specifications, except as modified herein.

MATERIALS, EQUIPMENT, AND CONSTRUCTION METHODS

Materials and equipment shall meet the requirements specified in the above-designated sections of the MDOT Standard Specifications.

The Contractor shall maintain two-way traffic on major streets, access for local traffic on local streets, and keep all intersections open to traffic at all times, unless specifically authorized in writing by the Engineer.

The Contractor shall maintain traffic such that no vehicle shall be required to drive into active work areas. Patch areas which extend more than halfway across the roadway shall be removed and replaced so as to provide a minimum of half the pavement width at all times for maintaining traffic.

The Contractor shall keep all driveways open at all times, unless specifically authorized in writing by the Engineer.

The Contractor shall maintain pedestrian traffic at all times. For maintaining normal pedestrian traffic while performing sidewalk and driveway repair, Type I barricades shall be placed by the Contractor, as directed by the Engineer. "Sidewalk Closed" and/or "Cross Here" signs shall be placed, by the Contractor, when directed by the Engineer.

A lane-closure permit shall be obtained by the Contractor from the City Transportation Division, at least 48 hours in advance of any proposed lane or street closing.

The hours of work on all Local streets are 7:00 a.m. to 8:00 p.m., Monday through Saturday, or as specified on the lane-closure permit. No equipment will be allowed in the street before or after these hours. Local streets may only be closed to through traffic (local access only) with written authorization of the Engineer. Work must be completed each day such that all streets are re-opened to through traffic by 8:00 p.m. unless otherwise specified, directed, or authorized in writing by the Engineer. All major changes in traffic control shall be made either between 9:30 a.m. and 3:30 p.m., or between 7:00 p.m. and 6:30 a.m. in order to minimize interference with rush-hour traffic. All traffic controls must be in-place and ready for traffic each day by 6:30 a.m. and 3:30 p.m.

Parking violation citations issued to the Contractor, subcontractor and material suppliers, including their

employees, shall be enforced under appropriate City Code.

Plastic Drums; Type III Barricades; Type B Temporary Signs and Channelizing Devices

The Contractor shall furnish and operate these items as directed by the Engineer.

Type III Barricades shall have standard orange-and-white stripes on both sides of the barricade.

Plastic Drums, Type III Barricades and Channelizing Devices shall be equipped with lights. Lights that are not functioning, shall be replaced by the Contractor at no additional cost. Sufficient signs shall be provided by the Contractor to insure the safety of the workers and the general public in accordance with the current MMUTCD.

MEASUREMENT AND PAYMENT

All temporary traffic/pedestrian control devices furnished by the Contractor shall remain the property of the Contractor. The City shall not be responsible for stolen or damaged signs, barricades, barricade lights or other traffic maintenance items. The Contractor shall replace missing traffic control devices immediately, at no additional cost to the City.

Costs for transporting barricades and other traffic control devices shall be included in the bid prices for the individual items of work.

Payment for furnishing and operating lighted Plastic Drums, Type III barricades and High Intensity, Channelizing Device shall be for the maximum quantity in-place at any one time during the work of the entire project.

Temporary Sign - Type B

Payment for Type B signs shall be for the maximum quantity used.

Solar Powered Arrow Board, Furnish & Operate

Measurement for furnishing and operating Solar Powered Arrow Board will be for the maximum quantity in-place at any one time during the work of the entire project.

The completed work as measured for these items of work will be paid for at the Contract Unit Price for the following Contract (Pay) Items:

PAY ITEM	PAY UNIT
Plastic Drum, Lighted, Furnish & Operate	Each
Type III Lighted Barricade, Furnish & Operate	Each
Temporary Sign, Type B	Square Foot
Solar Powered Arrow Board, Furnish & Operate	Each
Lighted, High Intensity, Channelizing Device, Furnish & Operate	Each

DETAILED SPECIFICATION FOR ITEM #280 – SAND FILTER (ADS SC-310 STORM CHAMBER) ITEM #281 – SAND FILTER CATCH BASIN STRUCTURE AND GRATE ITEM #282 – OVERFLOW STRUCTURE

DESCRIPTION OF WORK

Sand Filters are best management practices (BMPs), which are designed to enhance the filtration and capture of the first flush component of stormwater runoff. The removal of suspended solids from the runoff will improve the quality of the captured runoff. In addition the sand filter will store water over the underlying soils and provide the potential for improving the infiltration.

CONSTRUCTION METHOD

The Contractor shall provide all labor, materials, tools, equipment, and incidentals as shown, specified, and required to furnish and install all sand filters as specified on the Drawings. The sand filters shall include an underdrain system connecting each underground storage system to the stormwater conveyance system as specified in the Drawings as well as a stone base, amended soils, and native perennials or turf grass as specified.

Types of products required include the following:

- Perforated and non-perforated pipe
- Filter soil
- Storage aggregate
- Stormwater storage chambers
- Drainage geocomposite
- Catchbasin structure and grate
- Wall-mounted stop gate with control orifice
- Open cell paver blocks

The Contractor must notify the Engineer in advance when specific items are ready for observation. The construction shall not proceed without the approval of the Engineer at the specific points indicated below, unless the express consent of the Engineer is given to proceed. The Engineer may stop construction and/or have materials removed at the Contractor's expense if no notification or approval to proceed is given. Contractor responsibilities include:

- Start of construction Locate utilities and layout sand filters, relocate utilities as required while providing the required separation of at least 2', locate and install appropriate temporary erosion control measures.
- Completion of excavation Excavate material and verify contours and that the base of the entire sand filter is level.
- Placement of underdrain structures and gravel Place geofabric, 6" underdrain in 6" foundation layer of soil connected to stormwater control structures, install stormwater storage chambers, make internal connections between stormwater control structures, place storage aggregate in compacted lifts to 6" over the top of the stormwater storage chambers, install middle geofabric layer, and place at least an additional 6" of storage aggregate above the middle geofabric. A top geofabric layers shall be installed on top of the final aggregate grade.

- Install open cell pavers Place open cell pavers onto aggregate material for both curb cut spillways and sand filter terraces. Install pavers according to manufacturer instructions.
- Placement of filter soil Verify that material is approved prior to placement, install the filter soil and perform final grading to the needed contours. This work includes preparing the earth bed, furnishing, and placing the filter soil.
- Planting Engineer will determine the locations that will include Sand Filter Turf Hydroseeding or Native Seeding Mixtures or Sand Filter Rain Garden plantings according to detailed specifications for items #285, #286 and #287.
- Completion of construction Seeding of other restoration areas and installation of permanent erosion control measures, removal of excess or excavated materials, and general cleanliness and completeness of work areas.

PRODUCTS

Geofabric

Geofabric shall be constructed of a non-woven geotextile that meets AASHTO M288 Class 2. The geofabric shall be placed on the bottom, sides, and ends of the excavated sand filter with a minimum overlap of 2' at all joints. Geofabric will also be placed above the stormwater storage chambers as shown on the drawings.

Perforated Pipe

Underdrain piping will consist of perforated single wall HDPE highway pipe with geofabric sock unless otherwise noted on Drawings. The perforations shall be slits in the corrugations spaced every 4 inches or an equivalent approved by the Engineer.

A perforated pipe shall be installed on the geofabric within the base of the storage aggregate and shall originate 1 foot short of the sand filter wall and terminate in the specified catchbasin structure.

Stormwater Storage Chambers

The chambers shall meet the ASTM F 2922-12 standard specification for polyethylene (PE) corrugated wall stormwater storage chambers. The installed chamber system shall provide the load factors specified in the ASSHTO LRFD bridge design specifications section 12.12 for earth and live loads with consideration for impact and multiple vehicle presence. The chambers to be used shall have an open bottom and be 16" high with a width of 34" and a unit length of 85.4". End caps shall be used on each open end of unit. Chambers shall be StormTech SC-310 or equal.

Storage Aggregate

Storage aggregate shall consist of $\frac{3}{4}$ " – 2" crushed angular stone. The material shall be washed and contain no more than 1% fines, including silt, clay or organic material. No PreCenozoic limestone, dolomite, or stone containing phosphate shall be used.

Filter Soil

Filter soil shall be composed of 75% by weight of sand and 25% compost. Sand shall be clean construction sand, free of deleterious materials including but not limited to clay, silt, organics, woody debris, construction debris or other materials that may negatively affect infiltration. Clean construction sand or clean river-run sand is acceptable. A sample of the sand shall be made available to the Engineer prior to mixing the amended soils. Any deleterious materials in the sand will be screened at the expense of the Contractor.

Compost shall be aged yard-leaf compost and shall be free of deleterious materials including but not limited to clay, silt, manure solids, woody debris, plastics, construction debris or other materials that may negatively affect infiltration. The pH shall be between 5.5 and 8.5. Particles shall be able to pass through a 1-inch screen or smaller. Compost that smells putrid, has an ammonia odor, or shows visible signs of

mold is unacceptable. A sample of the compost shall be made available to the Engineer prior to mixing the amended soils.

Catch Basin Structure and Grate

The catch basin (structure) shall consist of a 3' x 3' precast structure with a depth and grate size as indicated on the drawings, cast as a single unit consisting of the base and side walls and fit with a top slab frame and grate. Structure, frames and covers shall support an H20 loading.

Structure shall have a 6" inlet cast into the catch basin chamber that extends 6" from the exterior of the structure, and shall include a break out panel for installation of the catchbasin lead to the stormwater drainage system. Pipe connection to storm sewer shall be sealed with a rubber boot to limit infiltration, or approved equal.

Specific requirements for the catch basin are as follows:

- A. Structural design calculations and Drawings shall be prepared and stamped by a professional engineer registered in the State of Michigan.
- B. All precast concrete shall have a minimum compressive strength of 5000 psi at 28 days. Water shall be kept to a minimum to obtain concrete which is as dense and watertight as possible. The maximum water-to-cement ratio shall be 0.40 by weight and the minimum cement content shall be 600 lbs of cement per cubic yard of concrete. The above ratios shall be revised for sacks of cement weighing different from 94 pounds per sack.
- C. Design Criteria
 - 1. All precast concrete members shall conform to ACI 318.
 - 2. When the design yield strength "fy" for tension reinforcement exceeds 40,000 psi, the "z" values referred to in ACI 318 shall not exceed 95 kips/in. The flexural stress in reinforcement under service loads "fs" shall be calculated and shall not be greater than 50 percent of the specified yield strength fy.
 - 3. The precast concrete structure's elements shall be designed to support their own weight, the weight of soil above at 120 pcf and shall be capable of withstanding a live load equal to an AASHTO HS-20 highway loading applied to the top slab.
 - 4. The base slab and walls shall be cast together to form a monolithic base section.
 - 5. All exterior walls shall be designed for an equivalent fluid pressure of 90 lbs/sq ft. The top of the pressure diagram shall be assumed to originate at finished ground level. Additional lateral pressure from approaching truck wheels shall be considered in accordance with AASHTO.
 - 6. The structural design shall take into account discontinuities in the structure produced by openings and joints in the structure.
 - 7. The structures shall be designed to prevent flotation without the benefit of skin friction when the ground water level is at finished ground surface. Flotation forces shall be resisted by the dead load of the structure and soil directly above the structure. Weight of equipment and piping within the structure and soil frictional forces shall not be considered as being effective in resisting flotation forces.
 - 8. If the design of the box structure requires a concrete pad to prevent flotation, the cost of designing, furnishing and installing a reinforced concrete pad shall be included in the price for the structure. Details of the design of the concrete pad (if required) shall be submitted to the Engineer for review.
 - 9. All walls and slabs shall be analyzed by accepted engineering principles. Openings shall be completely framed as required to carry the full design loads to support walls. All slabs and

walls shall be fully reinforced on both faces and the minimum reinforcing shall be No. 5 at 12-in E.F.E.W. Additional reinforcing shall be provided around all openings.

- 10. The horizontal wall joints shall not be located within 18-in of the horizontal centerline of wall penetrations.
- D. The structure shall be built by the manufacturer in no more than two major sections including the top slab.
- E. Where top slabs are used or required, lifting hooks shall be provided.
- F. As required, access openings and pipe penetrations shall be formed openings and wall sleeves/pipes shall be integrally cast; all openings shall be located as shown on the Drawings.
- G. Tongue and groove joints of precast structure sections shall be sealed with either a round rubber O-ring gasket or a preformed flexible joint sealant. The O-ring shall conform to ASTM C443. The preformed flexible joint sealant shall be Kent Seal No. 2 by Hamilton-Kent; Ram-Nek by K.T. Snyder Company or equal.
- H. Joints shall be designed and manufactured so that the completed joint will withstand an internal water pressure of 15 psi without leakage or displacement of the gasket or sealant.
- I. Structure Installation
 - 1. Structure shall be constructed to the dimensions shown on the Drawings and as specified herein. All work shall be protected against flooding and flotation.
 - 2. The structure base shall be placed on a bed of 12-in screened gravel as shown on the Drawings. The bases shall be set at a grade to assure that a maximum of 8-in thickness of brickwork will bring the manhole frame and cover to final grade. Cast-in-place bases shall be constructed in accordance with applicable requirements and the details shown on the Drawings.
 - 3. Structure shall be set plumb and with sections in true alignment with a 1/4-in maximum tolerance to be allowed. The joints of precast barrel sections shall be sealed with either a rubber O-ring set in a recess or the preformed flexible joint sealant used in sufficient quantity to fill 75 percent of the joint cavity. The outside and inside joint shall be filled with non-shrink mortar and finished flush with the adjoining surfaces. Allow joints to set for 24-hours before backfilling. Backfilling shall be done in a careful manner, bringing the fill up evenly on all sides. If any leaks appear in the manholes, the inside joints shall be caulked with lead wool to the satisfaction of the Engineer. Install the precast sections in a manner that will result in a watertight joint.
 - 4. Holes in the concrete barrel sections required for handling or other purposes shall be plugged with a non-shrinking grout or non-shrinking grout in combination with concrete plugs and finished flush on the inside.
 - 5. Penetrations must be precast sections to accommodate pipes, and all holes shall be equipped with rubber boots to provide a watertight seal around any discharge piping.
 - 6. Manhole pipe connections shall be accomplished in the ways specified herein. Pipe stubs for future extensions shall also be connected and the stub end closed by a suitable watertight plug.

Overflow Structure

The inlet control gate shall be a wall mounted stop gate and frame with an orifice cut into the stop gate of the size and at the location identified in the table on the Drawings.

Specific requirements for the stop gate are as follows:

- A. The gate frame shall be surface mounted guides compatible with the stop gate material as specified by the manufacturer.
 - 1. Allowable leakage is 0.01 gallons/minute per wetted foot.
 - 2. Manufacture shall identify in writing compliance with this requirement.
 - 3. A watertight seal/gasket shall be provided between the frame and inside wall to prevent leakage around the frame.
- B. The frame shall be wide enough such that no portion of the frame encroaches on the wall pipe of which the stop gate is mounted over. The wall pipe opening shall be fully exposed when the stop gate is lifted vertically.
- C. Manufacturer shall specify the anchor bolt size, pattern, and embedment depth for each gate.
- D. Stop gate material shall be a minimum of ¹/₄" thick FRP with internal steel reinforcing to deflect no more than 1/360 of the gate span under maximum head condition. Max head condition shall be taken as the elevation of the top of the gate.
- E. A handle that rises above the top of gate shall be provided. A handle cut into the stop gate shall not be permitted.
- F. The stop gate must be able to be removed entirely from the structure with only the stormwater grate removed. The stop gate removal must not require that the structure top slab be moved or removed.

Spillway Pavers

Spillway pavers for sand filter terraces shall be GEOLINK permeable grass pavers. Pavers shall incorporate open cells within the block support to promote vegetative growth. Options for paver color shall be provided to Engineer for selection prior to delivery to site.

INSTALLATION

The work to be performed under this contract includes, but is not limited to, constructing the work described below and all appurtenances related to the work. The work shall be as follows:

Submittals

The Contractor shall submit to the Engineer sources for aggregate, filter sand, and compost.

The Contractor shall submit to the Engineer material cut sheets for geocomposite filter fabric, erosion control fabric, drain basins, grates, storage chambers, and pipe.

Sand Filter Construction

Establish an access point to each sand filter as shown on the Drawings. Install erosion control measures around the perimeter of the work area as deemed necessary by the Engineer. After initial site grading, the Contractor shall provide temporary protection from curb cuts and other potential inflow entrances so that runoff drainage does not enter the sand filters during construction and installation.

The Contractor shall excavate sand filters to the elevations specified in the Drawings and specifications. Note that the base of the entire sand filter shall be excavated to the same elevation with no slope introduced. In-situ soils shall not be further compacted. Geofabric shall be installed along the base of the excavation and held in place along the excavation walls, with suitable overlaps between different sections of geofabric as required by the manufacturer.

The perforated drainage pipe shall be installed directly on the geofabric and connected to the stormwater control structure. The foundation layer of stone shall be placed to a depth of 6" and compacted. The stormwater storage chambers shall be placed on the foundation gravel, properly interconnected with other segments according to the manufacturer details, and end caps installed. The stormwater storage chamber spacing of at least 6" between units and 1' to the excavation wall shall be maintained and gravel added in

6" lifts. Gravel shall be added to 6" above the stormwater storage chambers, and another layer of geofabric shall be added. The remaining 6" storage aggregate shall be placed around and over the underdrain system.

For sand filters that require terracing or for sand filters shown with non-standard depths on the plans, additional storage aggregate shall be added and used to form the terrace elevations and open cell pavers shall be placed along slopes exceeding a 1:3 grade at all of the curb cut stormwater openings, and as specified on the Drawings. Once this work is complete, the amended filter soils as described earlier shall be placed over the storage aggregate and open cell pavers to the final grading as shown on the drawings. Any deleterious materials in the filter soils sand will be screened at the expense of the Contractor. Soils should be pre-soaked prior to vegetation installation to aid in settling and to increase probability of vegetative success. Complete final grading of soils by hand or manually operated walk-behind equipment to achieve proposed design elevations.

For locations that call for native seeding, install native seed mix or other plant materials at the direction of the Engineer.

For locations with turf hydroseeding, the appropriate turf seed blend shall be installed in all areas containing filter soil.

For locations that call for rain garden plantings, the appropriate site preparation and plantings shall be placed at the direction of the Engineer.

All curb cuts, overland flow or other hydrologic inputs shall not be brought online and allowed to enter sand filters for at least 14 days following seeding, or until turf establishment is verified and approved by Engineer.

MAINTENANCE AND GUARANTEE

The Contractor shall assume responsibility for maintaining work to the end of the guarantee period. During this period, the Contractor shall make a minimum of one maintenance trip every 4 weeks during the growing season and as many more as necessary to keep the plantings and turf in a thriving condition.

Maintenance activities generally include but are not limited to: prescribed burns, herbicide applications of invasive species, spot-spraying or hand-pulling undesirable weeds, irrigation, debris removal, and supplemental plantings as determined to be appropriate by the Engineer.

- Watering shall be the responsibility of the Contractor. Plugs and seed shall be kept moist for optimum plant growth (1 inch of water each week, including rainfall) for the first growing season. Any erosion resulting from watering shall be repaired by the Contractor.
- Weeding will be the responsibility of the Contractor. The sand filters will be kept free of species other than those specified in the planting plan.
- Trash removal and maintenance of the drainage structures will be the responsibility of the Contractor. The drainage structures and inlets will be kept free of debris that may block storm flows and cause an overflow of the sand filters. Protection from foot traffic, mowing, or herbicide application is the responsibility of the Contractor. Appropriate signage and/or fencing may be used following approval by the Engineer to protect the plantings until they are fully established.

The Contractor shall replace, at no cost to the Owner, all dead vegetation during the maintenance period, and will maintain the sand filters to ensure uniform healthy plant growth, in order for the site to be released by the Engineer so that the Contractor may be paid the final retainage.

MAINTENANCE PLAN

During the period of the contract, the contractor shall perform the elements of the Maintenance Plan, as described below. This plan requires the following bi-annual inspection (Fall and Spring) to be performed:

• <u>Inspect and maintain the sand filter catchbasins</u> – Vegetation, grass, bark, mulch, and accumulated leaves from the fall season, and grit from the winter season will accumulate in the

sand filters. Perform inspections in the fall and spring and clear and remove these materials from the catchbasin and catchbasin sumps using a Vactor or alternative methods.

- <u>Inspect and maintain the curb cut energy dissipation pads</u> Solids and grit may accumulate on the energy dissipation pads downstream from the curb cuts that enter each sand filter. Areas with accumulation should be swept or vactored to remove deposited solids.
- <u>Inspect and maintain the sand filter surfaces</u> The sand filter surface should be inspected, and if necessary, any leaves, trash, or other material removed. A motorized vacuum methods used for leaf collection shall be employed.
- <u>Inspect the terraces for erosion</u> Some sand filters may have terraces to make sure that surface water is evenly distributed. These terraces shall be inspected to verify that they have not eroded and that the spillway pavers have adequate soil to support vegetation. Any eroded areas shall be repaired to make sure that the terraces are continuous and vegetated.
- <u>Standing water and sediment inspection</u> Should standing water be observed, or if the base of the sand filter is less than 4" below the catchbasin grate elevation, the surface of the sand filter may need to be removed and replaced with appropriate filter soils and replanted. The use of 75% sand and 25% compost shall be used, and a low maintenance turf blend used to minimize the amount of mowing or watering needed in the sand filter areas. If the discharge orifice is plugged, this should be unblocked and material removed so that it will discharge flow at the required rate.
- <u>Native planting inspection</u> If the sand filter has had native plantings provided, the condition of the native plantings shall be reviewed each fall to determine if the native plantings need to be burned to remove invasive plants, or if weeding is needed the following spring. Perform this maintenance as needed.

GUARANTEE

By May 31st of the year following seeding, the sand filter and surrounding disturbed areas shall show a uniform density of healthy specimens of turf or native cover. The sand filters shall also be free of weeds and trash, and covered in a uniform layer of mulch, as determined by the Engineer.

Establishment of a dense stand of native perennial flowering species or turf in the sand filters and uniform lawn in the disturbed areas around the sand filters within the first year following planting is the responsibility of the Contractor.

Uniform density is deemed as 85% coverage of all sand filter areas, with no bare patches greater than 4 square feet within the sand filters, or bare patches greater than I square foot within the areas of turf grass.

Any area in the sand filters that fails to show a uniform density of plants shall be replanted with appropriate native seed mix, temporary stabilization seed mix, or turf. Any bare patches around the borders will be reseeded with fescue until a uniform density of turf grass is established.

MEASUREMENT AND PAYMENT

The completed work as measured will be paid for at the Contract Unit Price for the following contract items (pay items):

PAY ITEM	PAY UNIT
Sand Filter (ADS SC-310 storm chamber)	Square Foot
Sand Filter Catch Basin Structure and Grate	Each
Sand Filter Overflow Structure	Each

The unit price includes all labor, equipment, materials, and documents necessary to install the sand filter, catchbasin, stop gate and control orifice as detailed in the plans.

DETAILED SPECIFICATION FOR ITEM #285 – SAND FILTER TURF HYDROSEEDING

DESCRIPTION

This work shall consist of furnishing and placing 4" of Engineer-approved topsoil, hydroseeding lawn areas, and placing erosion control matting as indicated on the plans, as detailed in the specifications, or as directed by the Engineer.

The related work of preparing the earth bed, furnishing, and placing the topsoil, furnishing the seed mixtures, furnishing the fertilizer, sowing the seed, furnishing and installing the erosion control matting and watering shall conform to the requirements of this Detailed Specification and Section 816, Turf Establishment, of the Michigan Department of Transportation (MDOT) 2012 Standard Specifications for Construction.

MATERIALS

The materials shall meet the requirements specified in the 2012 MDOT Standard Specifications for Construction except as specified herein:

• Seed shall be fresh, clean, dry, new-crop seed complying with the AOSA's "Rules for Testing Seed", tested for purity and germination tolerances.

Variety	Proportion By	Purity	Germination
	Weight		
Baron Kentucky Bluegrass	25%	90	80
Kentucky Bluegrass 98/80	15%	98	80
Park Kentucky Bluegrass	15%	90	80
Omega III Perennial	20%	98	90
Ryegrass			
Creeping Red Fescue	25%	95	90

Maximum weed content shall be 0.30%.

- Fertilizers shall be a Class A. The percentages by weight shall be at a minimum 10N-10P-10K or as required and approved by the Engineer.
- The seed, fertilizer, and adhesive (mulch binder) shall be mixed together and applied at one time.
- Water used shall be obtained from fresh water sources and shall be free from injurious chemicals and other toxic substances.

This work shall consist of, hydroseeding sand filter areas, terracing slopes and transition slopes surrounding the sand filters. It shall also consist of placing erosion control matting as indicated on the plans, as detailed in the specifications, or as directed by the Engineer.

The related work of furnishing the seed mixtures, furnishing the fertilizer, sowing the seed, furnishing and installing the erosion control matting and watering shall conform to the requirements of this Detailed Specification and Section 816, Turf Establishment, of the Michigan Department of Transportation (MDOT) 2012 Standard Specifications for Construction.

Erosion Control Blanket:

Straw/jute blanket shall be constructed with a 100% agricultural straw matrix with jute and cotton netting on top and bottom, be 100% biodegradable, and have a typical functional longevity of 12 months. Use 6

inch long biodegradable stakes 24 inch O.C. or as directed by the Engineer. Plastic weaving will not be permitted.

MAINTENANCE AND ACCEPTANCE

It is the responsibility of the Contractor to establish a dense, vigorous, weed free lawn of permanent grasses, free from mounds and depressions prior to final acceptance and payment of this project. Any portion of a seeded area that fails to show a uniform germination, shall be re-seeded. Such re-seeding shall be at the Contractor's expense and shall continue until a dense, vigorous and weed free lawn is established.

The Contractor shall maintain all lawn areas until they have been accepted by the Engineer. Lawn maintenance shall begin immediately after the grass seed is in place, and shall continue until final acceptance with the following requirements:

- Lawns shall be protected and maintained by watering, mowing, and reseeding as necessary, until the period of time when the final acceptance and payment is made. The Contractor shall establish a uniform, dense, vigorous, and weed-free stand of the specified grasses. Maintenance includes, but is not limited to; deposition of additional topsoil; re-seeding; watering; fertilizing; mowing, and any other work as required to correct all settlement, erosion, germination, and establishment issues until the date of final acceptance by the Engineer.
- Damage to seeded areas resulting from erosion shall be repaired by the Contractor at the Contractor's expense. Scattered bare spots in seeded areas will not be allowed over three (3) percent of the area nor greater than 6"x 6" in size.

When the above requirements have been fulfilled, the Engineer will accept the lawn.

MEASUREMENT AND PAYMENT

The completed work shall be paid for at the contract unit price for the following contract items (pay items):

Pay Item

Sand Filter Turf Hydroseeding

"Sand Filter Turf Hydroseeding" will be measured by area in square yards and will be paid for at the contract unit prices which shall be payment in full for all labor, materials, and equipment needed to accomplish this work.

The hydroseeding shall be placed on all sand filter areas as called for on the plans, and shall include furnishing and installing seed, fertilizer, mulch, mulch adhesive, erosion control matting and all required watering necessary for the establishment of the turf. Watering will not be paid for separately.

After initial placement of the Sand Filter Turf Hydroseed mixture(s), fifty (50) percent of the total quantity placed will be certified for payment. The remaining fifty (50) percent of the total quantity will be held by the Engineer until such time as all sand filter areas have been established and accepted by the Engineer.

Final acceptance shall occur no sooner than June 15th of the year after the year in which the sand filter areas were initially planted during the previous spring planting season; or, final acceptance will occur no sooner than November 1st of the year after the year in which the sand filters were initially planted during the previous summer planting season.

In no case shall lawn areas be accepted in the same year in which they were planted.

Pay Unit

Square Yard

DETAILED SPECIFICATION FOR ITEM #286: NATIVE SEEDING MIXTURE, COMPLETE ITEM #287 – TEMPORARY EROSION CONTROL SEEDING MIXTURE AR, COMPLETE

DESCRIPTION

This work shall consist of furnishing and applying Engineer- approved weed control and herbicide materials; fine grading, grooming, and preparing areas for temporary and permanent seeding; furnishing and placing seed where Temporary Erosion Control and Native Seed is called for on the plans or required to be placed to stabilize prepared areas; and, furnishing and placing mulch or mulch blankets. All work shall be performed in accordance with Sections 205 and 816 of the 2012 Michigan Department of Transportation Standard Specifications for Construction except as provided herein.

MATERIALS

Native seed shall be fresh, clean, new seed of native plant material of genotypes from the north central states only (IL, IN, MI, OH) and from a recognized nursery of this region. Seed mix shall be composed of seed with the purity, germination, and proportions by acre, as indicated on the drawings.

Seed weights listed for native seed mixes are shown as pure live seed (PLS) and indicate the total amount of fresh, new crop seed per acre for all species listed.

The native seed mixture shall be by weight and proportions as shown on the plans.

Seed sources for all the native seed are available through The Michigan Wildflower Farm, Portland, Michigan, (517) 647-6010; JFNew, Walkerton, IN (574) 586-2412; or LaFayette Home Nursery, LaFayette IL, (309) 995-3311, or approved substitution.

Mulch for native seed shall be clean chopped straw from oats to protect seeded areas from invasive species frequently found in common straw. No other type of mulch is acceptable. It shall be natural and suited for horticultural use and not contain lumps, roots or other foreign matter over one inch in diameter. It shall be free of seeds and noxious weeds. Mulch shall not contain more than 35% moisture by weight. Mulch is not necessary under straw mulch blanket.

Seed for Temporary Erosion Control shall be Annual Rye, Lolium multiflorum.

Mulch for Temporary Erosion Control Seed shall be Straw Mulch Blanket.

SUBMITTALS

The Contractor shall notify the Engineer of the native seed source no later than thirty days after the contract award. The Contractor shall review native seed sources with Engineer prior to ordering and shall submit an invoice following purchase and delivery of the seed. The Contractor shall submit to the Engineer a plan and schedule for seeding at least four weeks prior to the scheduled commencement of work.

METHODES OF CONSTRUCTION

Seeding shall be performed in accordance with the requirements of Section 816 of the 2012 MDOT Standard Specifications for Construction except as modified herein.

1. Delivery, Storage and Handling

Seed shall be delivered in original sealed containers, labeled in accordance with State Regulations and the US Department of Agriculture Rules and Regulations under the Federal Seed Act. Seed shall be stored in such a manner that it will be protected from damage by heat, moisture, rodents, or other causes.

2. Seeding Time

Native Seed areas shall be seeded after October 1st, but before November 30th, or prior to the ground freezing (as determined by the Engineer) "Fall Seeding Time"; or, after frost has left the ground in the spring until June 1 "Spring Seeding Time."

If final grading and seed bed preparation is completed between Spring and Fall Seeding Time, Temporary Erosion Control Seeding shall be placed immediately following completion of final grades.

Temporary Erosion Control Seed shall be placed immediately after final grading and seed bed preparation is completed in areas shown on the plans.

3. Sowing Temporary Erosion Control Seed

Temporary Erosion Control Seed shall be placed immediately after final grading at a rate of 200 pounds per acre in areas shown on the plans, even in areas with a slope of 1:3 or greater.

Place Straw Mulch Blanket on top of Temporary Erosion Control Seed immediately after sowing.

4. Preparation of Earth Bed and Sowing Native Seed

Prepare Native Areas for seeding in accordance with Section 816.03.A.1 of the MDOT 2012 Standard Specifications for Construction.

Place topsoil in accordance with Section 816.03.A.2 except that the seed bed shall be graded and groomed to the contours as shown on the plans and all rocks and stones of 1" diameter or greater, roots, brush, litter, and any other deleterious matter shall be removed and properly disposed of off-site.

All slopes and graded areas shall be considered to be Class A Slopes and shall be prepared in accordance with the requirements of Section 205.03.N.

The Contractor shall not fertilize any native seed bed or planting area.

Do not sow seed in planting areas where standing water is present. Remove excess water.

Sow native seed at the rate in pounds per acre indicated on the drawings. Sow seed into soil in several directions to avoid uniform rows. Seed shall be sown with mason sand as a carrier. The mixture of seed to carrier shall consist of equal parts seed to sand. Lightly rake seeded areas to incorporate seed into soil and to cover the seed within twelve hours, if conditions permit, or as soon thereafter as practicable.

a. Methods of seeding

For small areas and on slopes 1:3 or steeper seeding shall be by hand or broadcast seeder on a

calm day (winds between 0 and 5 mph). Sow seed evenly. Firm soil with a roller or other methods as approved by the Engineer in order to provide consistent soil and seed contact. For large areas, and on slopes flatter than 1:3, seed shall be drilled into the soil with a native seed drill moving in several directions, perpendicular and parallel to the contours, making two or three passes over each area to avoid uniform rows of grass and forbs. Rolling of the seedbed shall not be required with if a native seed drill is used.

The Engineer may approve the use of hydroseeding equipment on large areas. Should the Contractor elect to propose hydroseeding as an alternative method of seeding, they shall submit their request and description of all equipment and materials to be used to the Engineer for evaluation a minimum of 30 days prior to the scheduled start date.

If the use of hydroseeding equipment is approved by the Engineer, the equipment shall meet the following requirements:

- 1. The hydraulic seeding equipment shall include a pump rated and operated at no less than 100 gallons per minute and no less than 100 pounds per square inch pressure.
- 2. A minimum of 1,000 gallons of seed-mulch slurry mixture shall be used. The tank shall have a mechanical agitator powerful enough to keep all material in a uniform suspension in the water.
- 3. Calibration of the hydraulic seeding equipment shall be accurate and to the satisfaction of the Engineer. When hydroseeding, the nozzle must be no closer than 15 ft. but no further than 30 ft. from the soil surface and shall be maintained at a 45-degree angle to the ground during seeding.
- 4. Paper as a mulch shall not be used.
- 5. Mulch made from clean chopped straw from oats shall be placed over all native seeded areas at a rate of 2 tons per acre. Straw Mulch blankets shall be placed over all temporary erosion control seeded areas.

If final grading was completed prior to Native Seed Seeding Time and erosion control seed has germinated and is growing, mow erosion control grasses to a height of 3 inches, remove mulch blanket, and prepare seed bed in accordance with Section 816.03.A.1 and the requirements of this Detailed Specification, and furnish and sow native seed as specified herein. The Contractor shall then re-mulch the areas in accordance with the requirements of this specification.

MEASUREMENT AND PAYMENT

The completed work as described will be measured and paid for at the contract unit prices using the following contract items (pay items).

<u>PAY ITEM</u>	<u>PAY UNIT</u>
Native Seeding Mixture, Complete	Square Yard
Temporary Erosion Control Seeding Mixture, AR, Complete	Square Yard

Native Seeding Mixture, Complete will be measured at the contract unit price per square yard, which price shall be payment in full for all labor, materials, seed, mulch, and equipment needed to complete the work as detailed herein.

Temporary Erosion Control Seeding Mixture, AR, Complete will be measured at the contract unit price per square yard, which price shall be payment in full for all labor, materials, seed, mulch blankets, and equipment needed to complete the work as detailed herein.

DETAILED SPECIFICATION FOR ITEM #287: SAND FILTER RAIN GARDEN PLANTING, SITE PREPARATION, MAXIMIUM \$3,000.00

DESCRIPTION

Provide all labor and materials to prepare sand filters, constructed in accordance with the Detailed Specifications for "Sand Filters (ADS SC-310 storm chambers)," for plantings as detailed in the Plans or directed by the Engineer and specified herein, and as needed for complete and proper installation. Extent of work shall include but not be limited to: placement of growing media, placement of riprap at overflow structure, landscape fabric, or river rock mulch.

MATERIALS

A. RIVER ROCK MULCH

The river rock must be 1.5 inch to 2 inch native Michigan brown/gray river rock. The material must be clean and round in shape. Submit a sample of the rock to the Engineer for approval prior to delivery.

B. LANDSCAPE FABRIC

Landscape fabric must be black, woven polypropylene, 5 ounce, needle punched and UV stabilized. Fabric must be 98.7 percent opaque to light and have a flow rate minimum of 6 gpm/sqft. Submit manufacturer's material specifications and a 12 inch \times 12 inch fabric sample to the Engineer for approval prior to delivery.

C. SITE PREPARATION

Provide all labor and materials for site preparation according to the Section 205, 815, 816 and 917 of the Michigan Department of Transportation (MDOT) 2012 Standard Specifications for Construction, and as per Detailed Specification for "Sand Filters (ADS SC-310 storm chambers)."

D. TOPSOIL

Use Filter soil as per Detailed Specification for "Sand Filters (ADS SC-310 storm chambers)."

1. A manufacturer's certification must be provided with each PVC liner material shipment and must include a certified report of quality control test results obtained from the lot(s) of material in the shipment. Each unit of material must be labeled to provide product identification sufficient for field identification and correlation to certified test results. The specified physical properties must be certified as Minimum Average Roll Values (MARV).

SUBMITTALS

- A. CONTRACTOR to provide manufacturer product data, certifying that each material item complies with specified requirements.
- B. The CONTRACTOR shall provide full scale samples of each stone type indicated, representative of all variations to be expected in the finished installation.

CONSTRUCTION

EARTHWORK

Complete this work according to the Section 205 of the Michigan Department of Transportation (MDOT) 2012 Standard Specifications for Construction, and the Detailed Specification for "Sand Filters (ADS SC-310 storm chambers)."

RIVER ROCK MULCH & LANDSCAPE FABRIC

Grade to required depth, install landscape fabric and place river rock conforming to the bed outlines shown on the plans and as directed by the Engineer. River rock must be placed over the landscape fabric at a minimum depth of 4 inches with finish grade being level with the top of the steel landscape edging.

SITE PREPARATION

Complete this work according to the Section 205, 815, 816 and 917 of the Michigan Department of Transportation (MDOT) 2012 Standard Specifications for Construction, and the Detailed Specification for "Sand Filters (ADS SC-310 storm chambers)."

TOPSOIL

Place according to the details on the plans, and the Section 205, 815, and 816 of the MDOT 2012 Standard Specifications for Construction.

MEASUREMENT AND PAYMENT

The pay item "Sand Filter Rain Garden Planting, Site Preparation, Max. \$3,000" includes all of the work as described above to provide all labor and materials to construct rain gardens. The following items will be paid for separately:

- Plantings
- Sand Filter (ADS SC-310 storm chamber)
- Sand Filter Turf Hydroseeding
- Native Seeding Mixture, Complete

The completed work as measured will be paid for at the Contract Unit Price for the following pay items:

PAY ITEM

PAY UNIT

Each

Sand Filter Rain Garden Planting, Site Preparation, Max. \$3,000

The unit price of "Sand Filter Rain Garden Planting, Site Preparation, Max. \$3,000," will be paid per the unit price for each sand filter identified to be planted with rain garden plantings and includes all labor, equipment, materials, and documents necessary to install the Rain Gardens as detailed in the plans per this Detailed Specification.

DETAILED SPECIFICATION FOR ITEM #289: EROSION CONTROL, SAND BAG

DESCRIPTION

This work shall include complete installation of sand bags, as shown on the Plans, and as directed by the Engineer. Complete this work according to the Section 208 of the Michigan Department of Transportation (MDOT) 2012 Standard Specifications for Construction except as described herein.

MEASUREMENT AND PAYMENT

The "Erosion Control, Sand Bag," as specified will be paid for at the Contract unit price each. Payment includes furnishing the labor, equipment and materials necessary for the placement and maintenance of sand bags in accordance with the Plans and as directed by the Engineer.

PAY ITEM

Erosion Control, Sand Bag

PAY UNIT

Each

DETAILED SPECIFICATION

FOR

ITEM #290: LANDSCAPE MAINTENANCE AND WARRANTY, 1ST YEAR

DESCRIPTION

The landscape maintenance and warranty work shall cover all planting work included all trees and planting work in the Detailed Specifications for "Native Seeding, Mixture, Complete." Watering, removing weeds, and completing all necessary tasks to maintain a healthy stand of plants within the Sand filters and adjacent planting areas, Balled and Burlapped (B&B) Tree zones, and Native Seeding Areas as shown on the plans and/or as specified herein is also included in these items of work. Complete this work according to the Section 815, 816 & 917 of the Michigan Department of Transportation (MDOT) 2012 Standard Specifications for Construction except as described herein. Extent of work shall include, but not be limited to:

- 1. Watering
- 2. Weed Control
- 3. Mulching
- 4. Disease and insect control
- 5. Pruning
- 6. Fertilizer Application
- 7. Removal of tree support and tags

MATERIALS

Mulch

Mulch shall be composted, double processed, shredded hardwood bark, free from foreign material and fragments, and shall not contain pieces that are in excess of 2 inches in any dimension. Bark will not be accepted. Colored or dyed mulch will not be accepted.

Pesticides & Herbicides

Materials shall comply with Local, State and Federal regulations.

The Contractor shall post signs with public notice prior to any application of pesticide. The signs shall read: "Notice of Pesticide Application", and will include the following information: the name of the pesticide; the date of application; and the appropriate warning term for the EPA toxicity category. These terms are, for toxicity category I: DANGER-POISON. For category II: WARNING. For category III & IV: CAUTION. A website containing more information with regard to the chemicals applied will be printed on them.

Herbicide Types:

Herbicide A - Glyphosate, a non-selective herbicide shall be used to eradicate existing vegetation. It shall be used according to the manufacturer's label.

Herbicide B - Sethoxydim, a selective herbicide shall be used to selectively remove invasive grass from prairie planting and wet meadow planting (if not adjacent to water). It shall be used according to the manufacturer's label.

Herbicide C - Glyphosate, a non-selective herbicide shall be used to eradicate existing vegetation in areas adjacent to, and over, open water. It shall be used according to the manufacturer's label.

Common IPM (Integrative Pest Management) practices shall be followed. Pesticides and

herbicides shall be used as a last resort.

Fertilizer

Materials shall conform to the standards of the Association of Agricultural Chemists and shall comply with State and Federal regulations.

Fertilizer for B&B trees shall be an organic, slow release with a ratio of 3-1-2 or 3-1-1 or approved substitution.

Maintenance fertilizer for lawn shall contain no phosphorus, shall be derived from an organic product, and slow release with a ratio of 27-0-12 or approved substitution.

There shall be no fertilizer applied to Sand Filters or Native Seed planting areas.

Delivery, Storage and Handling

Packaged materials shall be delivered in original containers showing weight, analysis and name of manufacturer. Protect materials from deterioration during delivery and storage.

Submittals

The Contractor shall submit to the Engineer copies of all field reports prepared by the maintenance supervisor identifying the date of each visit and work items completed during each visit. The receipt of the written field report by the Engineer must occur within one week of the actual site visit. Payment for the work of this Detailed Specification shall not be made without the timely receipt of the field reports by the Engineer. The Contractor shall not be allowed to neglect the maintenance, or perform it in a manner that is non-compliant in the opinion of the Engineer, with this Detailed Specification of any planted material in lieu of not being paid for the work.

MAINTENANCES

The Contractor, prior to requesting a letter of Provisional Acceptance from the Engineer, shall submit two copies of a maintenance schedule detailing the work items identified under this Detailed Specification. This schedule shall include a 52 week table covering the one-year warranty period, identifying all weekly site visits and the tasks to be performed during each visit. The schedule shall show that no maintenance will occur between the periods of October 15th and April 1st, unless otherwise required by related detailed specifications.

Provisional Acceptance: After planting zone/type is finished, the Engineer and Contractor shall perform a site evaluation to determine if planting is complete. After any additional changes have been performed by the Contractor, the Engineer will issue a written Provisional Acceptance letter, after which the Maintenance and Warranty Periods will commence for 1 full year.

Maintenance of plantings shall begin immediately after Provisional Acceptance is granted and shall continue as required until final acceptance at the end of the warranty period. Maintenance required prior to Provisional Acceptance shall be included in the contract unit price for each plant. Provisional Acceptance may be granted for different planting zones/types (e.g. B&B trees, Ditch Planting, etc.) within the project based on project schedule constraints.

The Contractor shall submit to the Engineer copies of all field reports prepared by the maintenance supervisor identifying the date of each visit and work items completed during each visit. This will be required prior to each payment.

Maintenance shall include all measures necessary to establish and maintain plants in a vigorous and healthy growing condition.

The Contractor shall inspect the plantings at least once per week during the warranty period and promptly perform needed maintenance. Weekly maintenance shall be conducted for 1 full year after Provisional Acceptance is granted.

Watering

Water shall come from a source approved by the Engineer.

Monitor all plants during site visits for signs of stress due to lack a adequate moisture in the root zone.

Water as required to keep all plants in optimum condition (1 inch of total water per week, including rainfall) and maintain an optimum supply of moisture within the root zone. Recurring overly dry or wet conditions shall be grounds for rejection of plant material. Watering of all deciduous plants and trees shall be performed using the probe method and by the use of water reservoir bags. Each balled and burlapped tree shall receive its own individual water reservoir bag. Water shall not be applied with a force that will displace mulch or cause soil erosion, and shall not be applied so quickly that the mulch and plants cannot absorb it. Apply water in such a manner that it is allowed to penetrate down into root zone of plant.

Herbaceous plugs in the deepest ponding area may require more watering than other planting areas.

If newly planted sand filters (within first 3 months of planting) have 3 inches of standing water or more for over 12 hours, , the Contractor shall pump the affected area(s) out to ensure the survival of the planting. The pumping activities shall occur within 24 hours of the overwhelming rain event.

Any supplemental watering visits necessary will be paid for in accordance with Section 815.04.C.3, and must be approved by the Engineer prior to visit.

Weeding/Cultivating Frequency shall be every visit.

Methods: Weeds shall be removed by hand and include removing the entire root mass of the weed. Before application of any herbicide the Contractor shall receive approval of the Engineer. A selective herbicide shall be applied according to manufacturer's directions.

Herbicides shall only be used when and where necessary as approved by the Engineer. Manufacturer's directions and precautions must be followed rigorously. Excess herbicides shall be properly removed from the site.

The posting of signs as a public notification of herbicide application will be required 24 hours before and maintained for 48 hours following application.

Weed Control: All Planting Areas (including Native Seed)

Weeding of all planting areas shall occur with each maintenance visit and in no instance shall they be allowed to propagate such that invasive weed species (Sweet Clover, Burdock, Wild Carrot, Purple Knapweed, Canada Thistle, Queen Anne's Lace, Purple Loosestrife, Phragmites, Bindweed, Crab Grass, Lamb's Quarters, non-native honeysuckle, buckthorn, autumn olive, Norway maple, bindweed, barnyard grass, etc.) may set their seed. Additional weeding activities may need to be performed as determined by Engineer.

Post planting management procedures for sand filters and Adjacent Planting Areas, and Native Seed planting areas may consist of, but are not limited to, the following:

1. Pull invasive weed species to remove the entire root mass;

- 2. Spring or fall dormant seasons application of a non-selective herbicide to control invasive weeds as directed by the Engineer ;
- 3. Summer application of a selective herbicide to control invasive weeds as directed by the Engineer. Follow City of Ann Arbor signage requirements for herbicide application; and
- 4. Initial mowing of the Native Seed Areas (using flail mower) may occur after one season of growth when the weeds are ten (10) inches high or prior to invasive weeds setting seed. Mowed height shall be 5 inches. Weeds on slopes 1:3 or greater shall be mowed with a hand-held flail mower or common weed whacker.

Herbicide applications for aggressive weeds shall conform to the following guidelines:

- 1. Invasive forbs such as purple knapweed, purple loosestrife, garlic mustard, Queen Anne's Lace, Canada thistle, bindweed, lambs quarters, phragmites or other invasive forbs shall be spot controlled on an on-going basis beginning in June with Herbicide A through the end of the second growing season and/or before the plants set seed.
- 2. Invasive grasses such as crabgrass, smooth brome, reed canary, barnyard or other invasive grass shall be spot controlled beginning in May on an on-going basis with Herbicide B through the end of the second growing season and/or before the plants set seed.
- 3. Invasive woody plants such as non-native honeysuckle, buckthorn, autumn olive, Norway maple, shall be spot controlled beginning in June on an on-going basis with Herbicide A through the end of the second growing season and/or before the plants set seed.
- 4. Planting Areas adjacent to open water that contain invasive weeds shall be spot controlled beginning in June with Herbicide C until the end of the first full growing season and/or before the plants set seed.

Mulching

Monitoring: All mulch beds shall be reviewed in June and September for each Maintenance and Warranty Period. Any beds that do not meet the following conditions shall be replenished:

- 1. Depth shall be three (3) inches throughout the mulch saucer for individual trees.
- 2. Depth shall be two (2) inches throughout the sand filter areas.
- 3. Do not allow mulch to be deeper than four (4) inches for individual trees.
- 4. Keep mulch away from root collar of trees.

Disease and Insect Control

Monitoring for diseases and insects shall be the responsibility of the Contractor. The Contractor shall monitor all plants at all times for disease and insect problems.

Treatment shall take place in accordance with common IPM practices.

Pesticides shall only be used when and where necessary as approved by the Engineer. Manufacturer's directions and precautions must be followed rigorously. Excess pesticides shall be properly removed from the site.

The posting of signs as a public notification of pesticide application will be required 24 hours before and maintained for 48 hours following application.

Pruning

Prune all dead wood at first live lateral bud in accordance with standard horticulture practices using sharp instruments cleaned frequently. Pruning shall enhance plant development and ornamental qualities. Do not prune terminal leader or branch tips. A plant's natural form shall not be compromised by any pruning activities.

Additional pruning may be required at the request of the Engineer in order to decrease public liability

factors.

Remove all standing dead material from perennials and grasses at earliest Spring maintenance visit.

Remove immediately after pruning all dead, broken and diseased growth and other pruning debris from the site and dispose of in an environmentally sensitive manner.

Plant material that is "topped" by the Contractor shall be replaced at the Contractor's expense.

Maintenance Fertilizer Application

Application shall be according to manufacturer's directions.

Woody Plants

- 1. Maintenance Fertilizer application for woody plants shall occur in November of the Second Maintenance and Guarantee Period
- 2. Topdress at a rate of 1 pound of nitrogen per 1,000 square feet.

Lawn

- 1. Maintenance Fertilizer application for lawn shall occur during the period of May through October as needed to establish and maintain healthy, vigorous, turf during the First and Second Maintenance and Warranty Periods. For Spring seeding, commencement of maintenance fertilizer shall begin during the first growing season. For Fall seeding, commencement of maintenance fertilizer shall begin the subsequent spring.
- 2. Fertilize by spreading fertilizer at a rate of one (1.0) pounds of nitrogen per 1,000 square feet.

Removal of Tree Support and Tags

Repair all damaged guys and stakes during the First Maintenance Period.

Remove all stakes, guys, labels and support material at the end of the First Maintenance Period and remove from site.

Establishment and Acceptance

Planting Areas (Sand Filters and Adjacent Planting Areas, Native Seed Areas)

Establishment of a dense stand of wet meadow perennial grasses and/or flowers as specified is the responsibility of the Contractor. Any part of the area that fails to thrive shall be re-planted until a dense planting in these areas is established.

The Contractor shall remove and replace dead and unacceptable trees and plants as their condition becomes apparent at his/her sole expense.

Watering

- 1. The Contractor shall keep plants moist for optimum plant growth (1" of total water per week, including rainfall) through the duration of the Establishment Period.
- 2. The Contractor shall keep seeded areas moist for optimum plant growth (1" of total water per week, including rainfall) until the native seeded areas are four (4) inches high typical.

Protect planted area from traffic and erosion. Safety fences and/or silt fence with appropriate signage may be used at the Contractor's expense until the grasses and flowers are fully established.

Erosion shall be repaired by the Contractor.

Initial mowing of the Native Seed areas (using flail mower) shall occur after one season of growth when the weeds are ten (10) inches high or prior to invasive weeds setting seed. Mowed height shall be 5". Weeds on slopes 1:3 or greater shall be mowed with a hand-held flail mower or common weed whacker.

Provisional Acceptance Native Seeded Areas

Provisional Acceptance shall be granted when 20% of the native species and 80% total cover with no bare areas as large as 4 square feet exist as determined by the Engineer. The Engineer will utilize a meander/search method for reviewing the area(s).

Final Acceptance for Native Seeded Areas

Final Acceptance shall be granted when 40% of the native species and 90% total cover with no bare areas as large as 1 square foot exist as determined by the Engineer. The Engineer will utilize a meander/search method for reviewing the area(s).

Provisional Acceptance Sand Filters and Adjacent Planting Areas

Provisional Acceptance shall be granted when 90% total cover with no bare areas as large as 4 square feet exist as determined by the Engineer. The Engineer will utilize a meander/search method for reviewing the area(s). Bare areas as large as 4 square feet shall be "re-plugged" by the Contractor without additional compensation. (Ditch/Creekside Re-Vegetation areas only planted in riprap with no plugs will not allow bare areas as large as 16 square feet to exist as determined by the Engineer).

Final Acceptance for Sand Filters and Adjacent Planting Areas

Final Acceptance shall be granted when no bare areas as large as 1.5 square feet exist as determined by the Engineer. Bare areas as large as 1.5 square feet shall be "re-plugged" by the Contractor without additional compensation.

Final Acceptance will be granted when the above requirements have been met, but in no case sooner than 1 full year after the initial installation of plant material.

Should the Contractor fail to meet the requirements for Final Acceptance, maintenance and warranty work shall continue, without additional compensation, until such time as Final Acceptance can be granted.

Warranty

The Contractor shall warrant all plants to be true to botanical name and specified size.

After receiving a Notice of Provisional Acceptance, the Contractor shall maintain all plantings as specified, and warrant against unsatisfactory growth and improper maintenance for a period of one year.

The Contractor shall not be responsible for defects resulting from City of Ann Arbor negligence, damage by others or unusual phenomena, including predation, lightning, storms, freezing rains, winds over 60 miles per hour, or fires or vandalism that are beyond the Contractor's control.

Replacements

During the warranty period, the Contractor shall replace at his/her sole expense plant materials that are dead or that are, in the opinion of the Engineer, in an unhealthy or unsightly condition. Rejected plant materials shall be removed from the site and legally disposed of by the Contractor at his/her sole expense. The Contractor shall be aware that plants may need to be replaced more than once during the warranty period should the plants be deemed to be in an unhealthy or unsightly condition by the Engineer. The Contractor shall provide the necessary resources in the unit price bid for the work to cover the cost of any needed replacements.

All plant replacement work shall be performed in accordance with Section 815 of the 2012 MDOT

Standard Specifications for Construction and this project's detailed specifications.

Plants shall be replaced no later than the next succeeding planting season. Areas damaged by replacement operations shall be fully restored by the Contractor at his/her sole expense.

Final Acceptance Inspection

The final inspection of all planting work, or phase of planting work, will be made by the Engineer and the Contractor just before the final warranty period expires. All plant replacements shall be completed and the site shall be cleaned-up, prior to the inspection.

The final acceptance inspection of plantings or material planted during recognized planting seasons will be made during September for fall planting and by June for spring planting.

Planted areas which do not meet the contract requirements, shall be replanted to the original project specifications and within acceptable planting dates as directed by the Engineer.

MEASUREMENT AND PAYMENT

The completed work as measured will be paid for at the unit price for the following pay items:

<u>PAY ITEM</u>	<u>PAY UNIT</u>
Landscape Maintenance and Warranty, 1st Year	Lump Sum

The lump sum contract price shall include all materials, labor, and equipment required to maintain plant materials in a healthy, thriving, condition; remove weeds throughout the warranty period; and, meet all other performance requirements outlined in this Detailed Specification.

Payment for maintenance during the warranty period shall be based on the lump sum contract amount divided by the number of maintenance visits identified in the maintenance schedule supplied by the Contractor prior to issuance of provisional acceptance. Payments will only be made for maintenance performed and verified through field reports submitted by the Contractor with each pay request. Also included in these items of work are restoration of any area damaged by the Contractor during their maintenance or during replacement planting operations.

DETAILED SPECIFICATION FOR ITEM #292 – TOPSOIL SURFACE, 4 INCH ITEM #293 – HYDROSEEDING

DESCRIPTION

This work shall consist of furnishing and placing 4" of Engineer-approved topsoil, hydroseeding lawn areas, and placing erosion control matting as indicated on the plans, as detailed in the specifications, or as directed by the Engineer.

The related work of preparing the earth bed, furnishing, and placing the topsoil, furnishing the seed mixtures, furnishing the fertilizer, sowing the seed, furnishing and installing the erosion control matting and watering shall conform to the requirements of this Detailed Specification and Section 816, Turf Establishment, of the Michigan Department of Transportation (MDOT) 2012 Standard Specifications for Construction.

MATERIALS

The materials shall meet the requirements specified in the 2012 MDOT Standard Specifications for Construction except as specified herein:

• Seed shall be fresh, clean, dry, new-crop seed complying with the AOSA's "Rules for Testing Seed", tested for purity and germination tolerances.

Variety	Proportion By Weight	Purity	Germination
Baron Kentucky Bluegrass	25%	90	80
Kentucky Bluegrass 98/80	15%	98	80
Park Kentucky Bluegrass	15%	90	80
Omega III Perennial	20%	98	90
Ryegrass Creeping Red Fescue	25%	95	90

Maximum weed content shall be 0.30%.

- Fertilizers shall be a Class A. The percentages by weight shall be at a minimum 10N-10P-10K or as required and approved by the Engineer.
- The seed, fertilizer, and adhesive (mulch binder) shall be mixed together and applied at one time.
- Water used shall be obtained from fresh water sources and shall be free from injurious chemicals and other toxic substances.

MAINTENANCE AND ACCEPTANCE

It is the responsibility of the Contractor to establish a dense, vigorous, weed free lawn of permanent grasses, free from mounds and depressions prior to final acceptance and payment of this project. Any portion of a seeded area that fails to show a uniform germination, shall be re-seeded. Such re-seeding shall be at the Contractor's expense and shall continue until a dense, vigorous and weed free lawn is established.

The Contractor shall maintain all lawn areas until they have been accepted by the Engineer. Lawn maintenance shall begin immediately after the grass seed is in place, and shall continue until final acceptance with the following requirements:

- Lawns shall be protected and maintained by watering, mowing, and reseeding as necessary, until the period of time when the final acceptance and payment is made. The Contractor shall establish a uniform, dense, vigorous, and weed-free stand of the specified grasses. Maintenance includes, but is not limited to; deposition of additional topsoil; re-seeding; watering; fertilizing; mowing, and any other work as required to correct all settlement, erosion, germination, and establishment issues until the date of final acceptance by the Engineer.
- Damage to seeded areas resulting from erosion shall be repaired by the Contractor at the Contractor's expense. Scattered bare spots in seeded areas will not be allowed over three (3) percent of the area nor greater than 6"x 6" in size.

When the above requirements have been fulfilled, the Engineer will accept the lawn.

MEASUREMENT AND PAYMENT

The completed work shall be paid for at the contract unit price for the following contract items (pay items):

<u>PAY ITEM</u>	<u>PAY UNIT</u>
Topsoil Surface, 4 inch Hydroseeding	Square Yard Square Yard

"Topsoil Surface, 4 inch" and "Hydroseeding" will be measured by area in square yards and will be paid for at the contract unit prices which shall be payment in full for all labor, materials, and equipment needed to accomplish this work.

Topsoil placement shall occur at the locations called for on the plans or, as directed by the Engineer. The unit price "Topsoil Surface, 4 inch" shall include the grading of the area to receive the topsoil, preparing the earth bed, spreading and raking the topsoil to provide a uniform surface free of large clods, lumps, rocks, brush, roots, or other deleterious materials, as determined by the Engineer.

The hydroseeding shall be placed on all lawn areas as called for on the plans, and shall include furnishing and installing seed, fertilizer, mulch, mulch adhesive, erosion control matting and all required watering necessary for the establishment of the turf. Watering will not be paid for separately.

Any damage or soiling to signs, fences, trees, pavements, or structures shall be repaired and/or cleaned by the Contractor at the Contractor's sole expense.

After initial placement of the topsoil and hydroseed mixture(s), fifty (50) percent of the total quantity placed for each item will be certified for payment. The remaining fifty (50) percent of the total quantities will be held by the Engineer until such time as all lawn areas have been established and accepted by the Engineer.

Final acceptance shall occur no sooner than June 15th of the year after the year in which the lawn areas were initially planted during the previous spring planting season; or, final acceptance will occur no sooner than November 1st of the year after the year in which the lawn areas were initially planted during the previous summer planting season.

In no case shall lawn areas be accepted in the same year in which they were planted.

Appendix A

Standard Contract Language for Clean Water and Drinking Water State Revolving Fund

REQUIRED STANDARD CONTRACT LANGUAGE: CLEAN WATER STATE REVOLVING FUND AND DRINKING WATER REVOLVING FUND

- Davis-Bacon/Prevailing Federal Wages, Including Labor Standards Provisions
- Disadvantaged Business Enterprise (DBE) Requirements*
- Debarment/Suspension Certification*

* Bidders should note these sections contain instructions regarding forms/information that must be completed/included with any submitted bid.

Davis-Bacon/Prevailing Federal Wage Rates

P.L. 111-88 requires compliance with the Davis Bacon Act and adherence to the current U.S. Department of Labor Wage Decision. Attention is called to the fact that not less than the minimum salaries and wages as set forth in the Contract Documents (see Wage Decision included herein) must be paid on this project. The Wage Decision, including modifications, must be posted by the Contractor on the job site. A copy of the Federal Labor Standards Provisions is included and is hereby a part of this contract.

Replace this page with the appropriate Wage Decision and Modifications.

NOTE: The required/appropriate Wage Decision must be obtained from the United States Department of Labor (DOL) at: <u>http://www.access.gpo.gov/davisbacon/index.html</u>

The Wage Decision that appears in the contract specifications must be that which was in effect on the date 10 days before bid opening.

The "Contracting Agency" or "Contracting Officer" for Davis-Bacon Wage Decision posters on jobsites is the loan applicant/bond issuer.

Questions regarding prevailing wage and labor standards provisions should be directed to the DOL.

General Decision Number: MI160001 02/26/2016 MI1

Superseded General Decision Number: MI20150001

State: Michigan

Construction Types: Highway (Highway, Airport & Bridge xxxxx and Sewer/Incid. to Hwy.)

Counties: Michigan Statewide.

Note: Under Executive Order (EO) 13658, an hourly minimum wage of \$10.15 for calendar year 2016 applies to all contracts subject to the Davis-Bacon Act for which the solicitation was issued on or after January 1, 2015. If this contract is covered by the EO, the contractor must pay all workers in any classification listed on this wage determination at least \$10.15 (or the applicable wage rate listed on this wage determination, if it is higher) for all hours spent performing on the contract in calendar year 2016. The EO minimum wage rate will be adjusted annually. Additional information on contractor requirements and worker protections under the EO is available at www.dol.gov/whd/govcontracts.

er Publication Date
01/08/2016
01/15/2016
02/26/2016

CARP0004-004 06/01/2013

REMAINDER OF STATE

	Rates	Fringes	
CARPENTER (Piledriver)	\$ 25.34	17.37	
CARP0004-005 06/01/2013			

LIVINGSTON (Townships of Brighton, Deerfield, Genoa, Hartland, Oceola & Tyrone), MACOMB, MONROE, OAKLAND, SANILAC, ST. CLAIR AND WAYNE COUNTIES

	Rates	Fringes	
CARPENTER (Piledriver)	\$ 28.09	24.31	

ELEC0017-005 06/01/2015

STATEWIDE

]	Rates	Fringes
Line Cons	struction		
Grou	undman/Driver\$	27.24	12.70
Jour	rneyman Signal Tech,		
Com	nunications Tech, Tower		
Tecl	1 & Fiber Optic Splicers.\$	36.97	15.37
Jour	rneyman Specialist\$	42.52	16.89
Oper	rator A\$	31.32	13.82

Classifications

Journeyman Specialist: Refers to a crew of only one person working alone. Operator A: Shall be proficient in operating all power equipment including: Backhoe, Excavator, Directional Bore and Boom/Digger truck. Operator B: Shall be proficient in operating any 2 of the above mentioned pieces of equipment listed under Operator A.

ENGI0324-003 06/01/2015

ALCONA, ALPENA, ARENAC, BAY, CHEBOYGAN, CLARE, CLINTON, CRAWFORD, GENESEE, GLADWIN, GRATIOT, HURON, INGHAM, IOSCO, ISABELLA, JACKSON, LAPEER, LENAWEE, LIVINGSTON, MACOMB, MIDLAND, MONROE, MONTMORENCY, OAKLAND, OGEMAW, OSCODA, OTSEGO, PRESQUE ISLE, ROSCOMMON, SAGINAW, ST. CLAIR, SANILAC, SHIAWASSEE, TUSCOLA, WASHTENAW AND WAYNE COUNTIES:

		Rates	Fringes
PERATOR: Steel Erec GROUP	Power Equipment tion) 1	. \$ 43.82	22.05
GROUP	2	.\$ 44.82	22.05
GROUP GROUP	3 4		22.05 22.05
GROUP GROUP	5		22.05 22.05
GROUP	7	.\$ 40.55	22.05
GROUP GROUP	8 9		22.05 22.05
GROUP GROUP	10		22.05 22.05
GROUP	12	.\$ 40.37	22.05
GROUP GROUP	13 14		22.05 22.05
GROUP GROUP	15		22.05 22.05
GROUP GROUP	17 18		22.05 22.05

FOOTNOTE:

0P (S

Paid Holidays: New Year's Day, Memorial Day, Fourth of July, Labor Day, Thanksgiving Day and Christmas Day.

POWER EQUIPMENT OPERATOR CLASSIFICATIONS

GROUP 1: Engineer when operating combination of boom and jib 400' or longer

GROUP 2: Engineer when operating combination of boom and jib 400' or longer on a crane that requires an oiler

GROUP 3: Engineer when operating combination of boom and jib 300' or longer

GROUP 4: Engineer when operating combination of boom and jib 300' or longer on a crane that requires an oiler GROUP 5: Engineer when operating combination of boom and jib 220' or longer GROUP 6: Engineer when operating combination of boom and jib 220' or longer on a crane that requires an oiler GROUP 7: Engineer when operating combination of boom and jib 140' or longer GROUP 8: Engineer when operating combination of boom and jib 140' or longer on a crane that requires an oiler GROUP 9: Tower crane & derrick operator (where operator's work station is 50 ft. or more above first sub-level) GROUP 10: Tower crane & derrick operator (where operator's work station is 50 ft. or more above first sub-level) on a crane that requires an oiler GROUP 11: Engineer when operating combination of boom and jib 120' or longer GROUP 12: Engineer when operating combination of boom and jib 120' or longer on a crane that requires an oiler GROUP 13: Crane operator; job mechanic and 3 drum hoist and excavator GROUP 14: Crane operator on a crane that requires an oiler GROUP 15: Hoisting operator; 2 drum hoist and rubber tired backhoe GROUP 16: Forklift and 1 drum hoist GROUP 17: Compressor or welder operator GROUP 18: Oiler ENGI0324-004 06/01/2014 AREA 1: ALLEGAN, BARRY, BERRIEN, BRANCH, CALHOUN, CASS, EATON, HILLSDALE, IONIA, KALAMAZOO, KENT, LAKE, MANISTEE, MASON, MECOSTA, MONTCALM, MUSKEGON, NEWAYGO, OCEANA, OSCEOLA, OTTAWA, ST. JOSEPH, VAN BUREN AREA 2: ANTRIM, BENZIE, CHARLEVOIX, EMMET, GRAND TRAVERSE, KALKASKA, LEELANAU, MISSAUKEE AND WEXFORD COUNTIES: Rates Fringes OPERATOR: Power Equipment (Steel Erection) AREA 1 GROUP 1.....\$ 29.44 21.70 GROUP 2.....\$ 29.19 21.70 GROUP 3.....\$ 28.69 21.70

GROUP 4.....\$ 23.59

21.70

GROUP	5\$	21.94	21.70
GROUP	6\$	19.34	21.70
AREA 2			
GROUP	1\$	29.44	21.70
GROUP	2\$	29.19	21.70
GROUP	3\$	28.19	21.70
GROUP	4\$	23.29	21.70
GROUP	5\$	21.64	21.70
GROUP	6\$	18.84	21.70

FOOTNOTES:

Crane operator with main boom and jib 300' or longer: \$1.50 additional to the group 1 rate. Crane operator with main boom and jib 400' or longer: \$3.00 additional to the group 1 rate. PAID HOLIDAYS: New Year's Day, Memorial Day, Fourth of July, Labor Day, Thanksgiving Day and Christmas Day.

POWER EQUIPMENT OPERATOR CLASSIFICATIONS:

GROUP 1: Crane Operator with main boom & jib 400', 300', or 220' or longer.

GROUP 2: Crane Operator with main boom & jib 140' or longer, Tower Crane; Gantry Crane; Whirley Derrick.

GROUP 3: Regular Equipment Operator, Crane, Dozer, Loader, Hoist, Straddle Wagon, Mechanic, Grader and Hydro Excavator.

GROUP 4: Air Tugger (single drum), Material Hoist Pump 6" or over, Elevators, Brokk Concrete Breaker.

GROUP 5: Air Compressor, Welder, Generators, Conveyors

GROUP 6: Oiler and fire tender

ENGI0324-005 09/01/2015

AREA 1: GENESEE, LAPEER, LIVINGSTON, MACOMB, MONROE, OAKLAND, ST. CLAIR, WASHTENAW AND WAYNE COUNTIES

AREA 2: ALCONA, ALLEGAN, ALGER, ALPENA, ANTRIM, ARENAC, BARAGA, BARRY, BAY, BENZIE, BERRIEN, BRANCH, CALHOUN, CASS, CHARLEVOIX, CHEBOYGAN, CHIPPEWA, CLARE, CLINTON, CRAWFORD, DELTA, DICKINSON, EATON, EMMET, GLADWIN, GOGEBIC, GRAND TRAVERSE, GRATIOT, HILLSDALE, HOUGHTON, HURON, INGHAM, IONIA, IOSCO, IRON, ISABELLA, JACKSON, KALAMAZOO, KALKASKA, KENT, KWEENAW, LAKE, LEELANAU, LENAWEE, LUCE, MACKINAC, MANISTEE, MARQUETTE, MASON, MECOSTA, MENOMINEE, MIDLAND, MISSAUKEE, MONTCALM, MONTMORENCY, MUSKEGON, NEWAYGO, OCEANA, OGEMAW, ONTONAGON, OSCEOLA, OSCODA, OTSEGO, OTTAWA, PRESQUE ISLE, ROSCOMMON, SAGINAW, SANILAC, SCHOOLCRAFT, SHIAWASSEE, ST. JOSEPH, TUSCOLA, VAN BUREN AND WEXFORD COUNTIES

Rates

Fringes

OPERATOR: Power Equipment (Underground construction (including sewer)) AREA 1:

GROUP	1\$	31.43	21.85
GROUP	2\$	26.45	21.85
GROUP	3\$	25.72	21.85
GROUP	4\$	25.15	21.85
AREA 2:	:		
GROUP	1\$	29.47	21.85
GROUP	2\$	24.58	21.85
GROUP	3\$	24.08	21.85
GROUP	4\$	23.80	21.85

POWER EQUIPMENT OPERATOR CLASSIFICATIONS

GROUP 1: Backfiller tamper; Backhoe; Batch plant operator (concrete); Clamshell; Concrete paver (2 drums or larger); Conveyor loader (Euclid type); Crane (crawler, truck type or pile driving); Dozer; Dragline; Elevating grader; Endloader; Gradall (and similar type machine); Grader; Mechanic; Power shovel; Roller (asphalt); Scraper (self-propelled or tractor drawn); Side boom tractor (type D-4 or equivalent and larger); Slip form paver; Slope paver; Trencher (over 8 ft. digging capacity); Well drilling rig; Concrete pump with boom operator; Hydro Excavator

GROUP 2: Boom truck (power swing type boom); Crusher; Hoist; Pump (1 or more - 6-in. discharge or larger - gas or diesel- powered or powered by generator of 300 amperes or more - inclusive of generator); Side boom tractor (smaller than type D-4 or equivalent); Tractor (pneu-tired, other than backhoe or front end loader); Trencher (8-ft. digging capacity and smaller);Vac Truck

GROUP 3: Air compressors (600 cfm or larger); Air compressors (2 or more-less than 600 cfm); Boom truck (non-swinging, non- powered type boom); Concrete breaker (self-propelled or truck mounted - includes compressor); Concrete paver (1 drum-1/2 yd. or larger); Elevator (other than passenger); Maintenance person; Pump (2 or more-4-in. up to 6-in. discharge-gas or diesel powered - excluding submersible pumps); Pumpcrete machine (and similar equipment); Wagon drill (multiple); Welding machine or generator (2 or more-300 amp. or larger - gas or diesel powered)

GROUP 4: Boiler; Concrete saw (40 hp or over); Curing machine (self-propelled); Farm tractor (with attachment); Finishing machine (concrete); Fire person; Hydraulic pipe pushing machine; Mulching equipment; Oiler; Pumps (2 or more up to 4-in. discharge, if used 3 hours or more a day, gas or diesel powered - excluding submersible pumps); Roller (other than asphalt); Stump remover; Trencher (service); Vibrating compaction equipment, self-propelled (6 ft. wide or over); End dump operator; Sweeper (Wayne type); Water wagon and Extend-a boom forklift

ENGI0324-006 06/01/2015

AREA 1: GENESEE, MACOMB, MONROE, OAKLAND, WASHTENAW AND WAYNE COUNTIES AREA 2: ALCONA, ALGER, ALLEGAN, ALPENA, ANTRIM, ARENAC, BARAGA, BARRY, BAY, BENZIE, BERRIEN, BRANCH, CALHOUN, CASS, CHARLEVOIX, CHEBOYGAN, CHIPPEWA, CLARE, CLINTON, CRAWFORD, DELTA, DICKINSON, EATON, EMMET, GLADWIN, GOGEBIC, GRAND TRAVERSE, GRATIOT, HILLSDALE, HOUGHTON, HURON, INGHAM, IONIA, IOSCO, IRON, ISABELLA, JACKSON, KALAMAZOO, KALKASKA, KENT, KEWEENAW, LAKE, LAPEER, LEELANAU, LENAWEE, LIVINGSTON, LUCE, MACKINAC, MANISTEE, MARQUETTE, MASON, MECOSTA, MENOMINEE, MIDLAND, MISSAUKEE, MONTCALM, MONTMORENCY, MUSKEGON, NEWAYGO, OCEANA, OGEMAW, ONTONAGON, OSCEOLA, OSCODA, OTSEGO, OTTAWA, PRESQUE ISLE, ROSCOMMON, SAGINAW, ST. CLARE, ST. JOSEPH, SANILAC, SCHOOLCRAFT, SHIAWASSEE, TUSCOLA, VAN BUREN AND WEXFORD COUNTIES

	Rates	Fringes
Power equipment operators: (AIRPORT, BRIDGE & HIGHWAY CONSTRUCTION) AREA 1		
GROUP 1	\$ 31.16	22.35
GROUP 2	\$ 24.43	22.35
GROUP 3	\$ 25.73	22.35
GROUP 4	\$ 23.87	22.35
GROUP 5	\$ 23.70	22.35
AREA 2		
GROUP 1	\$ 31.16	22.35
GROUP 2	\$ 24.28	22.35
GROUP 3	\$ 25.58	22.35
GROUP 4	\$ 23.72	22.35
GROUP 5	\$ 23.40	22.35

POWER EQUIPMENT OPERATOR CLASSIFICATIONS

GROUP 1: Asphalt plant operator; Crane operator (does not include work on bridge construction projects when the crane operator is erecting structural components); Dragline operator; Shovel operator; Locomotive operator; Paver operator (5 bags or more); Elevating grader operator; Pile driving operator; Roller operator (asphalt); Blade grader operator; Trenching machine operator (ladder or wheel type); Auto-grader; Slip form paver; Self-propelled or tractor-drawn scraper; Conveyor loader operator (Euclid type); Endloader operator (1 yd. capacity and over); Bulldozer; Hoisting engineer; Tractor operator; Finishing machine operator (asphalt); Mechanic; Pump operator (6-in. discharge or over, gas, diesel powered or generator of 300 amp. or larger); Shouldering or gravel distributing machine operator (self- propelled); Backhoe (with over 3/8 yd. bucket); Side boom tractor (type D-4 or equivalent or larger); Tube finisher (slip form paving); Gradall (and similar type machine); Asphalt paver (self- propelled); Asphalt planer (self-propelled); Batch plant (concrete-central mix); Slurry machine (asphalt); Concrete pump (3 in. and over); Roto-mill; Swinging boom truck (over 12 ton capacity); Hydro demolisher (water blaster); Farm-type tractor with attached pan

GROUP 2: Screening plant operator; Washing plant operator; Crusher operator; Backhoe (with 3/8 yd. bucket or less); Side boom tractor (smaller than D-4 type or equivalent); Sweeper (Wayne type and similar equipment); Vacuum truck operator; Batch plant (concrete dry batch)

GROUP 3: Grease Truck

GROUP 4: Air compressor operator (600 cu. ft. per min or

more); Air compressor operator (two or more, less than 600 cfm); Wagon drill operator; Concrete breaker; Tractor operator (farm type with attachment)

GROUP 5: Boiler fire tender; Oiler; Fire tender; Trencher (service); Flexplane operator; Cleftplane operator; Grader operator (self-propelled fine-grade or form (concrete)); Finishing machine operator (concrete); Boom or winch hoist truck operator; Endloader operator (under 1 yd. capacity); Roller operator (other than asphalt); Curing equipment operator (self-propelled); Concrete saw operator (40 h.p. or over); Power bin operator; Plant drier operator (asphalt); Vibratory compaction equipment operator (6 ft. wide or over); Guard post driver operator (power driven); All mulching equipment; Stump remover; Concrete pump (under 3-in.); Mesh installer (self- propelled); Tractor operator (farm type); End dump; Skid steer

ENGI0324-007 05/01/2015

ALGER, BARAGA, CHIPPEWA, DELTA, DICKINSON, GOGEBIC, HOUGHTON, IRON, KEWEENAW, LUCE, MACKINAC MARQUETTE, MENOMINEE, ONTONAGON AND SCHOOLCRAFT COUNTIES:

	Rates	Fringes
OPERATOR: Power Equipment (Steel Erection)		
Compressor, welder and		
forklift	\$ 25.21	22.05
& jib 120' or longer	\$ 29.96	22.05
Crane operator, main boom & jib 140' or longer Crane operator, main boom	\$ 29.21	22.05
& jib 220' or longer Mechanic with truck and	\$ 29.46	22.05
tools	\$ 29.96	22.05
Oiler and fireman	•	22.05
Regular operator		22.05

ENGI0324-008 10/01/2015

ALCONA, ALGER, ALLEGAN, ALPENA, ANTRIM, ARENAC, BARAGA, BARRY, BAY, BENZIE, BERRIEN, BRANCH, CALHOUN, CASS, CHARLEVOIX, CHEBOYGAN, CHIPPEWA, CLARE, CLINTON, CRAWFORD, DELTA, DICKINSON, EATON, EMMET, GENESEE, GLADWIN, GOGEBIC, GRAND TRAVERSE, GRATIOT, HILLSDALE, HOUGHTON, HURON, INGHAM, IONIA, IOSCO, IRON, ISABELLA, JACKSON, KALAMAZOO, KALKASKA, KENT, KEWEENAW, LAKE, LAPEER, LEELANAU, LENAWEE, LIVINGSTON, LUCE, MACKINAC, MACOMB, MANISTEE, MARQUETTE, MASON, MECOSTA, MENOMINEE, MIDLAND, MISSAUKEE, MONTCALM, MONTMORENCY, MONROE, MUSKEGON, NEWAYGO, OAKLAND, OCEANA, OGEMAW, ONTONAGON, OSCEOLA, OSCODA, OTSEGO, OTTAWA, PRESQUE ISLE, ROSCOMMON, SAGINAW, ST. CLARE, ST. JOSEPH, SANILAC, SCHOOLCRAFT, SHIAWASSEE, TUSCOLA, VAN BUREN, WASHTENAW, WAYNE AND WEXFORD COUNTIES

Fringes

(Sewer Relining)		
GROUP 1\$	30.70	12.93
GROUP 2\$	29.17	12.93

SEWER RELINING CLASSIFICATIONS

GROUP 1: Operation of audio-visual closed circuit TV system, including remote in-ground cutter and other equipment used in connection with the CCTV system

GROUP 2: Operation of hot water heaters and circulation systems, water jetters and vacuum and mechanical debris removal systems

ENGI0325-012 05/01/2015

AREA 1: MACOMB, MONROE, OAKLAND, ST. CLAIR, WASHTENAW AND WAYNE COUNTIES

AREA 2: ALCONA, ALGER, ALLEGAN, ALPENA, ANTRIM, ARENAC, BARAGA, BARRY, BAY, BENZIE, BERRIEN, BRANCH, CALHOUN, CASS, CHARLEVOIX, CHEBOYGAN, CHIPPEWA, CLARE, CLINTON, CRAWFORD, DELTA, DICKINSON, EATON, EMMET, GENESEE, GLADWIN, GOGEBIC, GRAND TRAVERSE, GRATIOT, HILLSDALE, HOUGHTON, HURON, INGHAM, IONIA, IOSCO, IRON, ISABELLA, JACKSON, KALAMAZOO, KALKASKA, KENT, KEWEENAW, LAKE, LAPEER, LEELANAU, LENAWEE, LIVINGSTON LUCE, MACKINAC, MANISTEE, MARQUETTE, MASON, MECOSTA, MENOMINEE, MIDLAND, MISSAUKEE, MONTCALM, MONTMORENCY, MUSKEGON, NEWAYGO, OCEANA, OGEMAW, ONTONAGON, OSCEOLA, OSCODA, OTSEGO, OTTAWA, PRESQUE ISLE, ROSCOMMON, SAGINAW, ST. JOSEPH, SANILAC, SCHOOLCRAFT, SHIAWASSEE, TUSCOLA, VAN BUREN AND WEXFORD COUNTIES

	I	Rates	Fringes
	ment operators - ntion and duct n work:		
GROUP	1\$		22.30
GROUP	2\$ 3\$	27.48	22.30 22.30
GROUP AREA 2	4\$	26.90	22.30
	1\$		22.30
	2-A\$		22.30
	2-В\$		22.30
	3\$		22.30
GROUP	4\$	26.22	22.30

SCOPE OF WORK: The construction, installation, treating and reconditioning of pipelines transporting gas vapors within cities, towns, subdivisions, suburban areas, or within private property boundaries, up to and including private meter settings of private industrial, governmental or other premises, more commonly referred to as "distribution work," starting from the first metering station, connection, similar or related facility, of the main or cross country pipeline and including duct installation.

GROUP 1: Backhoe, crane, grader, mechanic, dozer (D-6 equivalent or larger), side boom (D-4 equivalent or larger), trencher(except service), endloader (2 yd. capacity or greater). GROUP 2: Dozer (less than D-6 equivalent), endloader (under 2 yd. capacity), side boom (under D-4 capacity), backfiller, pumps (1 or 2 of 6-inch discharge or greater), boom truck (with powered boom), tractor (wheel type other than backhoe or front endloader). GROUP 3: Tamper (self-propelled), boom truck (with non-powered boom), concrete saw (20 hp or larger), pumps (2 to 4 under 6-inch discharge), compressor (2 or more or when one is used continuously into the second day) and trencher(service). GROUP 4: Oiler, hydraulic pipe pushing machine, grease person and hydrostatic testing operator. AREA 2: GROUP 1: Mechanic, crane (over 1/2 yd. capacity), backhoe (over 1/2 yd. capacity), grader (Caterpillar 12 equivalent or larger) GROUP 2-A: Trencher(except service), backhoe (1/2 yd. capacity or less) GROUP 2-B: Crane (1/2 yd. capacity or less), compressor (2 or more), dozer (D-4 equivalent or larger), endloader (1 yd. capacity or larger), pump (1 or 2 six-inch or larger), side boom (D-4 equivalent or larger) GROUP 3: Backfiller, boom truck (powered), concrete saw (20 hp or larger), dozer (less than D-4 equivalent), endloader (under 1 yd. capacity), farm tractor (with attachments), pump (2 - 4 under six-inch capacity), side boom tractor(less than D-4 equivalent), tamper (self-propelled), trencher service and grader maintenance GROUP 4: Oiler, grease person and hydrostatic testing operator IRON0008-007 05/01/2015 ALGER, BARAGA, CHIPPEWA, DELTA, DICKINSON, GOGEBIC, HOUGHTON, IRON, KEWEENAW, LUCE, MACKINAC MARQUETTE, MENOMINEE, ONTONAGON AND SCHOOLCRAFT COUNTIES: Rates Fringes Ironworker - pre-engineered metal building erector.....\$ 23.70 6.95 IRONWORKER General contracts \$10,000,000 or greater.....\$ 26.52 24.35 General contracts less than \$10,000,000....\$ 23.11 24.35

Paid Holidays: New Year's Day, Memorial Day, July 4th, Labor Day, Thanksgiving Day & Christmas Day.

IRON0025-002 06/01/2015

ALCONA, ALPENA, ARENAC, BAY, CHEBOYGAN, CLARE, CLINTON, CRAWFORD, GENESEE, GLADWIN, GRATIOT, HURON, INGHAM, IOSCO, ISABELLA, JACKSON, LAPEER, LIVINGSTON, MACOMB, MIDLAND, MONTMORENCY, OAKLAND, OGEMAW, OSCODA, OTSEGO, PRESQUE ISLE, ROSCOMMON, SAGINAW, SANILAC, SHIAWASSEE, ST. CLAIR, TUSCOLA, WASHTENAW AND WAYNE COUNTIES:

Rates

Fringes

Ironworker - pre-engineered metal building erector	
Alcona, Alpena, Arenac,	
Cheboygan, Clare, Clinton,	
Crawford, Gladwin, Cratiat Huran Ingham	
Gratiot, Huron, Ingham, Iosco, Isabella, Jackson,	
Lapeer, Livingston (west	
of Burkhardt Road),	
Montmorency, Ogemaw,	
Oscoda, Otsego, Presque	
Isle, Roscommon, Sanilac,	
Shiawassee, Tuscola & Washtenaw (west of U.S. 23).\$ 22.17	20.13
Bay, Genesee, Lapeer,	20.15
Livingston (east of	
Burkhardt Road), Macomb,	
Midland, Oakland, Saginaw,	
St. Clair, The University	
of Michigan, Washtenaw (east of U.S. 23) & Wayne\$ 23.39	21.13
IRONWORKER	21.13
Ornamental and Structural\$ 33.78	27.84
Reinforcing\$ 28.30	24.60
IRON0055-005 07/01/2013	
LENAWEE AND MONROE COUNTIES:	
Rates Fr	inges
	5
IRONWORKER	
Pre-engineered metal	10.05
buildings\$ 23.59 All other work\$ 28.32	19.35 19.35
AII OUNEI WOIK	
IRON0292-003 06/01/2015	
BERRIEN AND CASS COUNTIES:	
Rates Fr	inges
IRONWORKER (Including	
pre-engineered metal building	
erector)\$ 28.31	20.00

ALLEGAN, ANTRIM, BARRY, BENZIE, BRANCH, CALHOUN, CHARLEVOIX,

EATON, EMMET, GRAND TRAVERSE, HILLSDALE, IONIA, KALAMAZOO, KALKASKA, KENT, LAKE, LEELANAU, MANISTEE, MASON, MECOSTA, MISSAUKEE, MONTCALM, MUSKEGON, NEWAYGO, OCEANA, OSCEOLA, OTTAWA, ST. JOSEPH, VAN BUREN AND WEXFORD COUNTIES:

	Rates	Fringes
IRONWORKER (Including pre-engineered metal building erector)	\$ 21.68	24.37
LABO0005-006 10/01/2014		
	Deter	
	Rates	Fringes
Laborers - hazardous waste abatement: (ALCONA, ALPENA, ANTRIM, BENZIE, CHARLEVOIX, CHEBOYGAN, CRAWFORD, EMMET, GRAND TRAVERSE, IOSCO, KALKASKA, LEELANAU, MISSAUKEE, MONTMORENCY, OSCODA, OTSEGO, PRESQUE ISLE AND WEXFORD COUNTIES - Zone		
<pre>10) Levels A, B or C Work performed in conjunction with site preparation not requiring the use of personal protective equipment;</pre>	\$ 17.45	12.75
Also, Level D Laborers - hazardous waste abatement: (ALGER, BARAGA, CHIPPEWA, DELTA, DICKINSON, GOGEBIC, HOUGHTON, IRON, KEWEENAW, LUCE, MACKINAC, MARQUETTE, MENOMINEE, ONTONAGON AND SCHOOLCRAFT COUNTIES - Zone 11)	\$ 16.45	12.75
Levels A, B or C Work performed in conjunction with site preparation not requiring the use of personal protective equipment;	\$ 20.91	12.78
Also, Level D Laborers - hazardous waste abatement: (ALLEGAN, BARRY, BERRIEN, BRANCH, CALHOUN, CASS, IONIA COUNTY (except the city of Portland); KALAMAZOO, KENT, LAKE, MANISTEE, MASON, MECOSTA, MONTCALM, MUSKEGON, NEWAYGO, OCEANA, OSCEOLA, OTTAWA, ST. JOSEPH AND VAN BUREN COUNTIES - Zone 9)	\$ 19.91	12.78
Levels A, B or C Work performed in conjunction with site preparation not requiring	\$ 19.99	12.75

the use of personal protective equipment; Also, Level D.....\$ 18.99 12.75 Laborers - hazardous waste abatement: (ARENAC, BAY, CLARE, GLADWIN, GRATIOT, HURON, ISABELLA, MIDLAND, OGEMAW, ROSCOMMON, SAGINAW AND TUSCOLA COUNTIES - Zone 8) Levels A, B or C.....\$ 20.02 12.75 Work performed in conjunction with site preparation not requiring the use of personal protective equipment; Also, Level D.....\$ 19.02 12.75 Laborers - hazardous waste abatement: (CLINTON, EATON AND INGHAM COUNTIES; IONIA COUNTY (City of Portland); LIVINGSTON COUNTY (west of Oak Grove Rd., including the City of Howell) - Zone 6) Levels A, B or C.....\$ 23.29 12.75 Work performed in conjunction with site preparation not requiring the use of personal protective equipment; Also, Level D.....\$ 22.29 12.75 Laborers - hazardous waste abatement: (GENESEE, LAPEER AND SHIAWASSEE COUNTIES -Zone 7) Levels A, B or C.....\$ 23.40 12.79 Work performed in conjunction with site preparation not requiring the use of personal protective equipment; Also, Level D.....\$ 22.40 12.79 Laborers - hazardous waste abatement: (HILLSDALE, JACKSON AND LENAWEE COUNTIES - Zone 4) Levels A, B or C.....\$ 30.00 14.09 Work performed in conjunction with site preparation not requiring the use of personal protective equipment; Also, Level D.....\$ 29.00 14.09 Laborers - hazardous waste abatement: (LIVINGSTON COUNTY (east of Oak Grove Rd. and south of M-59, excluding the city of Howell); AND WASHTENAW COUNTY - Zone 3) Levels A, B or C.....\$ 29.32 13.85 Work performed in conjunction with site preparation not requiring the use of personal

COUNTIES - Zone 1) Levels A, B or C\$ 27.94 Work performed in conjunction with site preparation not requiring the use of personal protective equipment; Also, Level D\$ 26.94 Laborers - hazardous waste abatement: (MONROE COUNTY - Zone 4) Levels A, B or C\$ 30.00 Work performed in conjunction with site preparation not requiring
Also, Level D\$ 26.94 Laborers - hazardous waste abatement: (MONROE COUNTY - Zone 4) Levels A, B or C\$ 30.00 Work performed in conjunction with site
Work performed in conjunction with site
the use of personal protective equipment;
Also, Level D\$ 29.00 14.09 Laborers - hazardous waste abatement: (OAKLAND COUNTY and the Northeast portion of LIVINGSTON COUNTY bordered by Oak Grove Road on the West and M-59 on the South - Zone 2)
Level A, B, C\$ 27.94 16.55 Work performed in conjunction with site preparation not requiring the use of personal protective equipment;
Also, Level D\$ 26.94 16.55 Laborers - hazardous waste abatement: (SANILAC AND ST. CLAIR COUNTIES - Zone 5)
Levels A, B or C\$ 24.97 Work performed in conjunction with site preparation not requiring the use of personal protective equipment;
Also, Level D\$ 23.97 15.19

LABO0259-001 09/01/2015

AREA 1: MACOMB, OAKLAND AND WAYNE COUNTIES AREA 2: ALCONA, ALGER, ALLEGAN, ALPENA, ANTRIM, ARENAC, BARAGA, BARRY, BAY, BENZIE, BERRIEN, BRANCH, CALHOUN, CASS, CHARLEVOIX, CHEBOYGAN, CHIPPEWA, CLARE, CLINTON, CRAWFORD, DELTA, DICKINSON, EATON, EMMET, GENESEE, GLADWIN, GOGEBIC, GRAND TRAVERSE, GRATIOT, HILLSDALE, HOUGHTON, HURON, INGHAM, IONIA, IOSCO, IRON, ISABELLA, JACKSON, KALAMAZOO, KALKASKA, KENT, KEWEENAW, LAKE, LAPEER, LEELANAU, LENAWEE, LIVINGSTON, LUCE, MACKINAC, MANISTEE, MARQUETTE, MASON, MECOSTA, MENOMINEE, MIDLAND, MISSAUKEE, MONROE, MONTCALM, MONTMORENCY, MUSKEGON, NEWAYGO, OCEANA, OGEMAW, ONTONAGON, OSCEOLA, OSCODA, OTSEGO, OTTAWA, PRESQUE ISLE, ROSCOMMON, SAGINAW, ST. CLARE, ST. JOSEPH, SANILAC, SCHOOLCRAFT, SHIAWASSEE, TUSCOLA, VAN BUREN, WASHTENAW AND WEXFORD COUNTIES

	Ι	Rates	Fringes
Laborers – t caisson: AREA 1	unnel, shaft and		
GROUP	1\$	21.57	16.68
GROUP	2\$		16.68
GROUP	3\$	21.74	16.68
GROUP	4\$	21.92	16.68
GROUP	5\$	22.17	16.68
GROUP	6\$	22.50	16.68
GROUP	7\$	15.78	16.68
AREA 2			
GROUP	1\$	23.10	12.75
GROUP	2\$	23.19	12.75
GROUP	3\$	23.29	12.75
GROUP	4\$	23.45	12.75
GROUP	5\$	23.71	12.75
GROUP	6\$	24.02	12.75
GROUP	7\$	16.29	12.75

SCOPE OF WORK: Tunnel, shaft and caisson work of every type and description and all operations incidental thereto, including, but not limited to, shafts and tunnels for sewers, water, subways, transportation, diversion, sewerage, caverns, shelters, aquafers, reservoirs, missile silos and steel sheeting for underground construction.

TUNNEL LABORER CLASSIFICATIONS

GROUP 1: Tunnel, shaft and caisson laborer, dump, shanty, hog house tender, testing (on gas) and watchman

GROUP 2: Manhole, headwall, catch basin builder, bricklayer tender, mortar machine and material mixer

GROUP 3: Air tool operator (jackhammer, bush hammer and grinder), first bottom, second bottom, cage tender, car pusher, carrier, concrete, concrete form, concrete repair, cement invert laborer, cement finisher, concrete shoveler, conveyor, floor, gasoline and electric tool operator, gunite, grout operator, welder, heading dinky person, inside lock tender, pea gravel operator, pump, outside lock tender, scaffold, top signal person, switch person, track, tugger, utility person, vibrator, winch operator, pipe jacking, wagon drill and air track operator and concrete saw operator (under 40 h.p.)

GROUP 4: Tunnel, shaft and caisson mucker, bracer, liner plate, long haul dinky driver and well point

GROUP 5: Tunnel, shaft and caisson miner, drill runner, key board operator, power knife operator, reinforced steel or mesh (e.g. wire mesh, steel mats, dowel bars, etc.)

GROUP 6: Dynamite and powder

GROUP 7: Restoration laborer, seeding, sodding, planting, cutting, mulching and top soil grading; and the restoration of property such as replacing mailboxes, wood chips, planter boxes, flagstones, etc.

LABO0334-001 09/01/2015

	Rates	Fringes
Laborers - open cut:		
ZONE 1 - MACOMB, OAKLAND		
AND WAYNE COUNTIES:		
GROUP 1		16.68
GROUP 2		16.68
GROUP 3		16.68
GROUP 4		16.68
GROUP 5		16.68
GROUP 6	•	16.68
GROUP 7	.\$ 15.79	16.68
ZONE 2 - LIVINGSTON COUNTY		
(east of M-151 (Oak Grove Rd.)); MONROE AND		
WASHTENAW COUNTIES:		
GROUP 1	¢ 00 75	12.75
GROUP 1		12.75
GROUP 2	•	12.75
GROUP 4	•	12.75
GROUP 5	•	12.75
GROUP 6	•	12.75
GROUP 7		12.75
ZONE 3 - CLINTON, EATON,	•• • • • • • •	12.75
GENESEE, HILLSDALE AND		
INGHAM COUNTIES; IONIA		
COUNTY (City of Portland);		
JACKSON, LAPEER AND		
LENAWEE COUNTIES;		
LIVINGSTON COUNTY (west of		
M-151 Oak Grove Rd.);		
SANILAC, ST. CLAIR AND		
SHIAWASSEE COUNTIES:		
GROUP 1	.\$ 20.94	12.75
GROUP 2	.\$ 21.08	12.75
GROUP 3		12.75
GROUP 4	•	12.75
GROUP 5	•	12.75
GROUP 6	•	12.75
GROUP 7	.\$ 15.84	12.75
ZONE 4 - ALCONA, ALLEGAN,		
ALPENA, ANTRIM, ARENAC,		
BARRY, BAY, BENZIE,		
BERRIEN, BRANCH,		
CALHOUN, CASS, CHARLEVOIX,		
CHEBOYGAN, CLARE, CRAWFORD, EMMET,		
GLADWIN, GRAND TRAVERSE,		
GRATIOT AND HURON		
COUNTIES; IONIA COUNTY		
(EXCEPT THE CITY OF		
PORTLAND); IOSCO,		
ISABELLA, KALAMAZOO,		
KALKASKA, KENT,		
LAKE, LEELANAU, MANISTEE,		
MASON, MECOSTA, MIDLAND,		
MISSAUKEE, MONTCALM,		
MONTMORENCY, MUSKEGON,		
NEWAYGO, OCEANA, OGEMAW,		

OSCEOLA, OSCODA, OTSEGO, OTTAWA, PRESQUE ISLE, ROSCOMMON, SAGINAW, ST. JOSEPH, TUSCOLA, VAN BUREN AND WEXFORD COUNTIES: GROUP 1.....\$ 19.95 12.75 GROUP 2.....\$ 20.08 12.75 GROUP 3.....\$ 20.19 12.75 GROUP 4.....\$ 20.26 12.75 GROUP 5.....\$ 20.38 12.75 GROUP 6....\$ 17.60 12.75 GROUP 7....\$ 15.94 12.75 ZONE 5 - ALGER, BARAGA, CHIPPEWA, DELTA, DICKINSON, GOGEBIC, HOUGHTON, IRON, KEWEENAW, LUCE, MACKINAC, MARQUETTE, MENOMINEE, ONTONAGON AND SCHOOLCRAFT COUNTIES: GROUP 1.....\$ 20.26 12.75 GROUP 2.....\$ 20.40 12.75 GROUP 3.....\$ 20.53 12.75 GROUP 4.....\$ 20.58 12.75 GROUP 5.....\$ 20.63 12.75 GROUP 6.....\$ 18.01 12.75 GROUP 7.....\$ 16.12 12.75

SCOPE OF WORK:

Open cut construction work shall be construed to mean work which requires the excavation of earth including industrial, commercial and residential building site excavation and preparation, land balancing, demolition and removal of concrete and underground appurtenances, grading, paving, sewers, utilities and improvements; retention, oxidation, flocculation and irrigation facilities, and also including but not limited to underground piping, conduits, steel sheeting for underground construction, and all work incidental thereto, and general excavation. For all areas except the Upper Peninsula, open cut construction work shall also be construed to mean waterfront work, piers, docks, seawalls, breakwalls, marinas and all incidental Open cut construction work shall not include any work. structural modifications, alterations, additions and repairs to buildings, or highway work, including roads, streets, bridge construction and parking lots or steel erection work and excavation for the building itself and back filling inside of and within 5 ft. of the building and foundations, footings and piers for the building. Open cut construction work shall not include any work covered under Tunnel, Shaft and Caisson work.

OPEN CUT LABORER CLASSIFICATIONS

GROUP 1: Construction laborer

GROUP 2: Mortar and material mixer, concrete form person, signal person, well point person, manhole, headwall and catch basin builder, headwall, seawall, breakwall and dock builder

GROUP 3: Air, gasoline and electric tool operator, vibrator

operator, driller, pump person, tar kettle operator, bracer, rodder, reinforced steel or mesh person (e.g., wire mesh, steel mats, dowel bars, etc.), welder, pipe jacking and boring person, wagon drill and air track operator and concrete saw operator (under 40 h.p.), windlass and tugger person and directional boring person

GROUP 4: Trench or excavating grade person

GROUP 5: Pipe layer (including crock, metal pipe, multi-plate or other conduits)

GROUP 6: Grouting man, audio-visual television operations and all other operations in connection with closed circuit television inspection, pipe cleaning and pipe relining work and the installation and repair of water service pipe and appurtenances

GROUP 7: Restoration laborer, seeding, sodding, planting, cutting, mulching and top soil grading; and the restoration of property such as replacing mailboxes, wood chips, planter boxes, flagstones, etc.

LABO0465-001 06/01/2015

LABORER: Highway, Bridge and Airport Construction

AREA 1: GENESEE, MACOMB, MONROE, OAKLAND, WASHTENAW AND WAYNE COUNTIES

AREA 2: ALLEGAN, BARRY, BAY, BERRIEN, BRANCH, CALHOUN, CASS, CLINTON, EATON, GRATIOT, HILLSDALE, HURON, INGHAM, JACKSON, KALAMAZOO, LAPEER, LENAWEE, LIVINGSTON, MIDLAND, MUSKEGON, SAGINAW, SANILAC, SHIAWASSEE, ST. CLAIR, ST. JOSEPH, TUSCOLA AND VAN BUREN COUNTIES

AREA 3: ALCONA, ALPENA, ANTRIM, ARENAC, BENZIE, CHARLEVOIX, CHEBOYGAN, CLARE, CRAWFORD, EMMET, GLADWIN, GRAND TRAVERSE, IONIA, IOSCO, ISABELLA, KALKASKA, KENT, LAKE, LEELANAU, MANISTEE, MASON, MECOSTA, MISSAUKEE, MONTCALM, MONTMORENCY, NEWAYGO, OCEANA, OGEMAW, OSCEOLA, OSCODA, OTSEGO, OTTAWA, PRESQUE ISLE, ROSCOMMON AND WEXFORD COUNTIES

AREA 4: ALGER, BARAGA, CHIPPEWA, DELTA, DICKINSON, GOGEBIC, HOUGHTON, IRON, KEWEENAW, LUCE, MACKINAC, MARQUETTE, MENOMINEE, ONTONAGON AND SCHOOLCRAFT COUNTIES

	Rates	Fringes
LABORER (AREA 1)		
GROUP 1\$	3 25.06	13.00
GROUP 2\$	\$ 25.19	13.00
GROUP 3\$	\$ 25.37	13.00
GROUP 4\$	\$ 25.45	13.00
GROUP 5\$	3 25.66	13.00
GROUP 6\$	3 25.96	13.00
LABORER (AREA 2)		
GROUP 1\$	3 23.06	12.95
GROUP 2\$	3 23.26	12.95
GROUP 3\$	3 23.50	12.95
GROUP 4\$	3 23.85	12.95

GROUP 5\$		12.95
GROUP 6\$ LABORER (AREA 3)	24.06	12.95
GROUP 1\$	22 21	12.95
GROUP 2\$	22.52	12.95
GROUP 3\$	22.81	12.95
GROUP 4\$	23.25	12.95
GROUP 5\$	22.87	12.95
GROUP 6\$	23.30	12.95
LABORER (AREA 4)		
GROUP 1\$	22.31	12.95
GROUP 2\$	22.52	12.95
GROUP 3\$	22.81	12.95
GROUP 4\$	23.25	12.95
GROUP 5\$	22.87	12.95
GROUP 6\$	23.30	12.95

LABORER CLASSIFICATIONS

GROUP 1: Asphalt shoveler or loader; asphalt plant misc.; burlap person; yard person; dumper (wagon, truck, etc.); joint filling laborer; miscellaneous laborer; unskilled laborer; sprinkler laborer; form setting laborer; form stripper; pavement reinforcing; handling and placing (e.g., wire mesh, steel mats, dowel bars); mason's tender or bricklayer's tender on manholes; manhole builder; headwalls, etc.; waterproofing, (other than buildings) seal coating and slurry mix, shoring, underpinning; pressure grouting; bridge pin and hanger removal; material recycling laborer; horizontal paver laborer (brick, concrete, clay, stone and asphalt); ground stabilization and modification laborer; grouting; waterblasting; top person; railroad track and trestle laborer; carpenters' tender; quard rail builders' tender; earth retention barrier and wall and M.S.E. wall installer's tender; highway and median installer's tender(including sound, retaining, and crash barriers); fence erector's tender; asphalt raker tender; sign installer; remote control operated equipment.

GROUP 2: Mixer operator (less than 5 sacks); air or electric tool operator (jackhammer, etc.); spreader; boxperson (asphalt, stone, gravel); concrete paddler; power chain saw operator; paving batch truck dumper; tunnel mucker (highway work only); concrete saw (under 40 h.p.) and dry pack machine; roto-mill grounds person.

GROUP 3: Tunnel miner (highway work only); finishers tenders; guard rail builders; highway and median barrier installer; earth retention barrier and wall and M.S.E. wall installer's (including sound, retaining and crash barriers); fence erector; bottom person; powder person; wagon drill and air track operator; diamond and core drills; grade checker; certified welders; curb and side rail setter's tender.

GROUP 4: Asphalt raker

GROUP 5: Pipe layers, oxy-gun

GROUP 6: Line-form setter for curb or pavement; asphalt screed checker/screw man on asphalt paving machines.

LABO1076-005 04/01/2015

MICHIGAN STATEWIDE

	Rates	Fringes
LABORER (DISTRIBUTION WORK)	+ 10 ==	
Zone 1	•	12.75
Zone 2		12.75
Zone 3	•	12.75
Zone 4		12.75
Zone 5	\$ 15.75	12.75

DISTRIBUTION WORK - The construction, installation, treating and reconditioning of distribution pipelines transporting coal, oil, gas or other similar materials, vapors or liquids, including pipelines within private property boundaries, up to and including the meter settings on residential, commercial, industrial, institutional, private and public structures. All work covering pumping stations and tank farms not covered by the Building Trades Agreement. Other distribution lines with the exception of sewer, water and cable television are included.

Underground Duct Layer Pay: \$.40 per hour above the base pay rate.

Zone 1 - Macomb, Oakland and Wayne
Zone 2 - Monroe and Washtenaw
Zone 3 - Bay, Genesee, Lapeer, Midland, Saginaw, Sanilac,
Shiawassee and St. Clair
Zone 4 - Alger, Baraga, Chippewa, Delta, Dickinson, Gogebic,
Houghton, Iron, Keweenaw, Luce, Mackinac, Marquette,
Menominee, Ontonagon and Schoolcraft
Zone 5 - Remaining Counties in Michigan

PAIN0022-002 07/01/2008

HILLSDALE, JACKSON AND LENAWEE COUNTIES; LIVINGSTON COUNTY (east of the eastern city limits of Howell, not including the city of Howell, north to the Genesee County line and south to the Washtenaw County line); MACOMB, MONROE, OAKLAND, WASHTENAW AND WAYNE COUNTIES:

	Rates	Fringes
PAINTER\$	25.06	14.75

FOOTNOTES: For all spray work and journeyman rigging for spray work, also blowing off, \$0.80 per hour additional (applies only to workers doing rigging for spray work on off the floor work. Does not include setting up or moving rigging on floor surfaces, nor does it apply to workers engaged in covering up or tending spray equipment. For all sandblasting and spray work performed on highway bridges, overpasses, tanks or steel, \$0.80 per hour additional. For all brushing, cleaning and other preparatory work (other than spraying or steeplejack work) at scaffold heights of fifty (50) feet from the ground or higher, \$0.50 per hour additional. For all preparatorial work and painting performed on open steel under forty (40) feet when no scaffolding is involved, \$0.50 per hour additional. For all swing stage work-window jacks and window belts-exterior and interior, \$0.50 per hour additional. For all spray work and sandblaster work to a scaffold height of forty (40) feet above the floor level, \$0.80 per hour additional. For all preparatorial work and painting on all highway bridges or overpasses up to forty (40) feet in height, \$0.50 per hour additional. For all steeplejack work performed where the elevation is forty (40) feet or more, \$1.25 per hour additional.

PAIN0312-001 06/12/2014

EXCLUDES: ALLEGAN COUNTY (Townships of Dorr, Fillmore, Heath, Hopkins, Laketown, Leighton, Manlius, Monterey, Overisel, Salem, Saugatuck and Wayland); INCLUDES: Barry, Berrien, Branch, Calhoun, Cass, Hillsdale, Kalamazoo, St. Joseph, Van Buren

	Rates	Fringes
PAINTER		
Brush and roller Spray, Sandblast, Sign	\$ 21.75	11.94
Painting	\$ 22.75	11.94
PAIN0845-003 05/21/2014		

CLINTON COUNTY; EATON COUNTY (does not include the townships of Bellevue and Olivet); INGHAM COUNTY; IONIA COUNTY (east of Hwy. M 66); LIVINGSTON COUNTY (west of the eastern city limits of Howell, including the city of Howell, north to the Genesee County line and south to the Washtenaw County line); AND SHIAWASSEE COUNTY (Townships of Bennington, Laingsbury and Perry):

	Rates	Fringes
PAINTER	.\$ 21.89	11.85
PAIN0845-015 05/21/2014		

MUSKEGON COUNTY; NEWAYGO COUNTY (except the Townships of Barton, Big Prairie, Brooks, Croton, Ensley, Everett, Goodwell, Grant, Home, Monroe, Norwich and Wilcox); OCEANA COUNTY; OTTAWA COUNTY (except the townships of Allendale, Blendone, Chester, Georgetown, Holland, Jamestown, Olive, Park, Polkton, Port Sheldon, Tallmadge, Wright and Zeeland):

	Rates	Fringes
PAINTER	\$ 21.89	11.85
PAIN0845-018 05/21/2014		

ALLEGAN COUNTY (Townships of Dorr, Fillmore, Heath, Hopkins, Laketown, Leighton, Manlius, Monterey, Overisel, Salem, Saugatuck and Wayland); IONIA COUNTY (west of Hwy. M-66); KENT, MECOSTA AND MONTCALM COUNTIES; NEWAYGO COUNTY (Townships of Barton, Big Prairie, Brooks, Croton, Ensley, Everett, Goodwell, Grant, Home, Monroe, Norwich and Wilcox); OSCEOLA COUNTY (south of Hwy. #10); OTTAWA COUNTY (Townships of Allendale, Blendone, Chester, Georgetown, Holland, Jamestown, Olive, Park, Polkton, Port Sheldon, Tallmadge, Wright and Zeeland):

	Rates	Fringes
PAINTER	\$ 21.89	11.85
FOOTNOTES: Lead abatement work:	\$1.00 per hour a	dditional.
PAIN1011-003 06/05/2014		
ALGER, BARAGA, CHIPPEWA, DELTA, IRON, KEWEENAW, LUCE, MACKINAC, AND SCHOOLCRAFT COUNTIES:	•	
	Rates	Fringes
PAINTER	\$ 24.15	10.52

FOOTNOTES: High pay (bridges, overpasses, watertower): 30 to 80 ft.: \$.65 per hour additional. 80 ft. and over: \$1.30 per hour additional.

PAIN1474-002 06/01/2010

HURON COUNTY; LAPEER COUNTY (east of Hwy. M-53); ST. CLAIR, SANILAC AND TUSCOLA COUNTIES:

	Rates	Fringes
PAINTER	\$ 23.79	12.02

FOOTNOTES: Lead abatement work: \$1.00 per hour additional. Work with any hazardous material: \$1.00 per hour additional. Sandblasting, steam cleaning and acid cleaning: \$1.00 per hour additional. Ladder work at or above 40 ft., scaffold work at or above 40 ft., swing stage, boatswain chair, window jacks and all work performed over a falling height of 40 ft.: \$1.00 per hour additional. Spray gun work, pick pullers and those handling needles, blowing off by air pressure, and any person rigging (setting up and moving off the ground): \$1.00 per hour additional. Steeplejack, tanks, gas holders, stacks, flag poles, radio towers and beacons, power line towers, bridges, etc.: \$1.00 per hour additional, paid from the ground up.

PAIN1803-003 12/01/2015

ALCONA, ALPENA, ANTRIM, ARENAC, BAY, BENZIE, CHARLEVOIX, CHEBOYGAN, CLARE, CRAWFORD, EMMET, GLADWIN, GRAND TRAVERSE, GRATIOT, IOSCO, ISABELLA, KALKASKA, LAKE, LEELANAU, MANISTEE, MASON, MIDLAND, MISSAUKEE, MONTMORENCY AND OGEMAW COUNTIES; OSCEOLA COUNTY (north of Hwy. #10); OSCODA, OTSEGO, PRESQUE ISLE, ROSCOMMON, SAGINAW AND WEXFORD COUNTIES:

PAINTER	
Work performed on water,	
bridges over water or	
moving traffic, radio and	
powerline towers, elevated	
tanks, steeples, smoke	
stacks over 40 ft. of	
falling heights, recovery	
of lead-based paints and	
any work associated with	
industrial plants, except	
maintenance of industrial	
plants\$ 24.50 13 All other work, including	.25
maintenance of industrial	
plant\$ 23.08	.25

FOOTNOTES: Spray painting, sandblasting, blowdown associated with spraying and blasting, water blasting and work involving a swing stage, boatswain chair or spider: \$1.00 per hour additional. All work performed inside tanks, vessels, tank trailers, railroad cars, sewers, smoke stacks, boilers or other spaces having limited egress not including buildings, opentop tanks, pits, etc.: \$1.25 per hour additional.

PLAS0514-001 06/01/2014

ZONE 1: GENESEE, LIVINGSTON, MACOMB, MONROE, OAKLAND, SAGINAW, WASHTENAW AND WAYNE COUNTIES

ZONE 2: ALCONA, ALGER, ALLEGAN, ALPENA, ANTRIM, ARENAC, BARAGA, BARRY, BAY, BENZIE, BERRIEN, BRANCH, CALHOUN, CASS, CHARLEVOIX, CHEBOYGAN, CHIPPEWA, CLARE, CLINTON, CRAWFORD, DELTA, DICKINSON, EATON, EMMET, GLADWIN, GOGEBIC, GRAND TRAVERSE, GRATIOT, HILLSDALE, HOUGHTON, HURON, INGHAM, IONIA, IOSCO, IRON, ISABELLA, JACKSON, KALAMAZOO, KALKASKA, KENT, KEWEENAW, LAKE, LAPEER, LEELANAU, LENAWEE, LUCE, MACKINAC, MANISTEE, MARQUETTE, MASON, MECOSTA, MENOMINEE, MIDLAND, MISSAUKEE, MONTCALM, MONTMORENCY, MUSKEGON, NEWAYGO, OCEANA, OGEMAW, ONTONAGON, OSCEOLA, OSCODA, OTSEGO, OTTAWA, PRESQUE ISLE, ROSCOMMON, SANILAC, SCHOOLCRAFT, SHIAWASSEE, ST. CLAIR, ST. JOSEPH, TUSCOLA, VAN BUREN AND WEXFORD COUNTIES

	Rates	Fringes
CEMENT MASON/CONCRETE FINISHER		
ZONE 1	\$ 29.59	12.59
ZONE 2	\$ 28.29	12.59

* PLUM0190-003 05/01/2015

ALCONA, ALGER, ALLEGAN, ALPENA, ANTRIM, ARENAC, BARAGA, BARRY, BAY, BENZIE, BERRIEN, BRANCH, CALHOUN, CASS, CHARLEVOIX, CHEBOYGAN, CHIPPEWA, CLARE, CLINTON, CRAWFORD, DELTA, DICKINSON, EATON, EMMET, GENESEE, GLADWIN, GOGEBIC, GRAND TRAVERSE, GRATIOT, HILLSDALE, HOUGHTON, HURON, INGHAM, IONIA, IOSCO, IRON, ISABELLA, JACKSON, KALAMAZOO, KALKASKA, KENT, KEWEENAW, LAKE, LAPEER, LEELANAU, LENAWEE, LIVINGSTON, LUCE, MACKINAC, MACOMB, MANISTEE, MARQUETTE, MASON, MECOSTA, MENOMINEE, MIDLAND, MISSAUKEE, MONTCALM, MONTMORENCY, MONROE, MUSKEGON, NEWAYGO, OAKLAND, OCEANA, OGEMAW, ONTONAGON, OSCEOLA, OSCODA, OTSEGO, OTTAWA, PRESQUE ISLE, ROSCOMMON, SAGINAW, ST. CLARE, ST. JOSEPH, SANILAC, SCHOOLCRAFT, SHIAWASSEE, TUSCOLA, VAN BUREN, WASHTENAW, WAYNE AND WEXFORD COUNTIES

RatesFringesPlumber/Pipefitter - gas
distribution pipeline:
Welding in conjunction
with gas distribution
pipeline work.....\$ 33.0320.19
12.28

TEAM0007-004 06/01/2015

AREA 1: ALCONA, ALGER, ALLEGAN, ALPENA, ANTRIM, ARENAC, BARAGA, BARRY, BAY, BENZIE, BERRIEN, BRANCH, CALHOUN, CASS, CHARLEVOIX, CHEBOYGAN, CHIPPEWA, CLARE, CLINTON, CRAWFORD, DELTA, DICKINSON, EATON, EMMET, GLADWIN, GOGEBIC, GRAND TRAVERSE, GRATIOT, HILLSDALE, HOUGHTON, HURON, INGHAM, IONIA, IOSCO, IRON, ISABELLA, JACKSON, KALAMAZOO, KALKASKA, KENT, KEWEENAW, LAKE, LAPEER, LEELANAU, LENAWEE, LUCE, MACKINAC, MANISTEE, MARQUETTE, MASON, MECOSTA, MENOMINEE, MIDLAND, MISSAUKEE, MONTCALM, MONTMORENCY, MUSKEGON, NEWAYGO, OCEANA, OGEMAW, ONTONAGON, OSCEOLA, OSCODA, OTSEGO, OTTAWA, PRESQUE ISLE, ROSCOMMON, SAGINAW, SANILAC, SCHOOLCRAFT, SHIAWASSEE, ST. CLAIR, ST. JOSEPH, TUSCOLA, VAN BUREN AND WEXFORD COUNTIES

AREA 2: GENESEE, LIVINGSTON, MACOMB, MONROE, OAKLAND, WASHTENAW AND WAYNE COUNTIES

Rates Fringes TRUCK DRIVER AREA 1 Euclids, double bottoms .50 + a+b and lowboys.....\$ 25.05 Trucks under 8 cu. yds....\$ 24.80 .50 + a+b Trucks, 8 cu. yds. and over....\$ 24.90 .50 + a+b AREA 2 Euclids, double bottomms and lowboys.....\$ 24.895 .50 + a+b Euclids, double bottoms and lowboys.....\$ 25.15 .50 + a+b Trucks under 8 cu. yds....\$ 24.90 .50 + a+b Trucks, 8 cu. yds. and over.....\$ 25.00 .50 + a+b Footnote: a. \$419.45 per week b. \$59.50 daily _____ _____ TEAM0247-004 06/01/2004

AREA 1: ALCONA, ALGER, ALLEGAN, ALPENA, ANTRIM, ARENAC, BARAGA,

BARRY, BAY, BENZIE, BERRIEN, BRANCH, CALHOUN, CASS, CHARLEVOIX, CHEBOYGAN, CHIPPEWA, CLARE, CLINTON, CRAWFORD, DELTA, DICKINSON, EATON, EMMET, GLADWIN, GOGEBIC, GRAND TRAVERSE, GRATIOT, HILLSDALE, HOUGHTON, HURON, INGHAM, IONIA, IOSCO, IRON, ISABELLA, JACKSON, KALAMAZOO, KALKASKA, KENT, KEWEENAW, LAKE, LAPEER, LEELANAU, LENAWEE, LUCE, MACKINAC, MANISTEE, MARQUETTE, MASON, MECOSTA, MENOMINEE, MIDLAND, MISSAUKEE, MONTCALM, MONTMORENCY, MUSKEGON, NEWAYGO, OCEANA, OGEMAW, ONTONAGON, OSCEOLA, OSCODA, OTSEGO, OTTAWA, PRESQUE ISLE, ROSCOMMON, SANILAC, SCHOOLCRAFT, SHIAWASSEE, SAGINAW, ST. CLAIR, ST. JOSEPH, TUSCOLA, VAN BUREN AND WEXFORD COUNTIES

AREA 2: GENESEE, LIVINGSTON, MACOMB, MONROE, OAKLAND, WASHTENAW AND WAYNE COUNTIES

Sign Installer AREA 1 GROUP 1	.15 + a .15 + a .15 + a .15 + a

FOOTNOTE:

a. \$132.70 per week, plus \$17.80 per day.

SIGN INSTALLER CLASSIFICATIONS:

GROUP 1: performs all necessary labor and uses all tools required to construct and set concrete forms required in the installation of highway and street signs

GROUP 2: performs all miscellaneous labor, uses all hand and power tools, and operates all other equipment, mobile or otherwise, required for the installation of highway and street signs

TEAM0247-010 04/01/2015

AREA 1: LAPEER AND SHIAWASSEE COUNTIES

AREA 2: GENESEE, MACOMB, MONROE, OAKLAND, ST. CLAIR, WASHTENAW AND WAYNE COUNTIES

 PAID HOLIDAYS: New Year's Day, Memorial Day, Fourth of July, Labor Day, Thanksgiving Day and Christmas Day.

SCOPE OF WORK: Excavation, site preparation, land balancing, grading, sewers, utilities and improvements; also including but not limited to, tunnels, underground piping, retention, oxidation, flocculation facilities, conduits, general excavation and steel sheeting for underground construction. Underground construction work shall not include any structural modifications, alterations, additions and repairs to buildings or highway work, including roads, streets, bridge construction and parking lots or steel erection.

TRUCK DRIVER CLASSIFICATIONS

GROUP 1: Truck driver on all trucks (EXCEPT dump trucks of 8 cubic yards capacity or over, pole trailers, semis, low boys, Euclid, double bottom and fuel trucks)

GROUP 2: Truck driver on dump trucks of 8 cubic yards capacity or over, pole trailers, semis and fuel trucks

GROUP 3: Truck driver on low boy, Euclid and double bottom

SUMI2002-001 05/01/2002

1	Rates	Fringes
Flag Person\$	10.10	0.00
LINE PROTECTOR (ZONE 1: GENESEE, MACOMB, MONROE, OAKLAND, WASHTENAW AND WAYNE)\$	18.98	12.17
LINE PROTECTOR (ZONE 2: STATEWIDE (EXCLUDING GENESEE, MACOMB, MONROE, OAKLAND, WASHTENAW AND WAYNE)\$	17.14	12.17
Pavement Marking Machine (ZONE 1: GENESEE, MACOMB, MONROE, OAKLAND, WASHTENAW AND WAYNE COUNTIES) Group 1\$	24.89	12.17
Pavement Marking Machine (ZONE 1: GENESEE, MACOMB, MONROE, OAKLAND, WASHTENAW AND WAYNE) Group 2\$	22.40	12.17
Pavement Marking Machine (ZONE 2: STATEWIDE (EXCLUDING GENESEE, MACOMB, MONROE, OAKLAND, WASHTENAW AND WAYNE COUNTIES) Group 1\$	22.89	12.17
Pavement Marking Machine (ZONE 2: STATEWIDE (EXCLUDING		

GENESEE, MACOMB, MONROE, OAKLAND, WASHTENAW AND WAYNE) Group 2.....\$ 20.60

12.17

WORK CLASSIFICATIONS:

PAVEMENT MARKER GROUP 1: Drives or operates a truck mounted striper, grinder, blaster, groover, or thermoplastic melter for the placement or removal of temporary or permanent pavement markings or markers.

PAVEMENT MARKER GROUP 2: Performs all functions involved for the placement or removal of temporary or permanent pavement markings or markers not covered by the classification of Pavement Marker Group 1 or Line Protector.

LINE PROTECTOR: Performs all operations for the protection or removal of temporary or permanent pavement markings or markers in a moving convoy operation not performed by the classification of Pavement Marker Group 1. A moving convoy operation is comprised of only Pavement Markers Group 1 and Line Protectors.

WELDERS - Receive rate prescribed for craft performing operation to which welding is incidental.

Unlisted classifications needed for work not included within the scope of the classifications listed may be added after award only as provided in the labor standards contract clauses (29CFR 5.5 (a) (1) (ii)).

The body of each wage determination lists the classification and wage rates that have been found to be prevailing for the cited type(s) of construction in the area covered by the wage determination. The classifications are listed in alphabetical order of "identifiers" that indicate whether the particular rate is a union rate (current union negotiated rate for local), a survey rate (weighted average rate) or a union average rate (weighted union average rate).

Union Rate Identifiers

A four letter classification abbreviation identifier enclosed in dotted lines beginning with characters other than "SU" or "UAVG" denotes that the union classification and rate were prevailing for that classification in the survey. Example: PLUM0198-005 07/01/2014. PLUM is an abbreviation identifier of the union which prevailed in the survey for this classification, which in this example would be Plumbers. 0198 indicates the local union number or district council number where applicable, i.e., Plumbers Local 0198. The next number, 005 in the example, is an internal number used in processing the wage determination. 07/01/2014 is the effective date of the most current negotiated rate, which in this example is July 1, Union prevailing wage rates are updated to reflect all rate changes in the collective bargaining agreement (CBA) governing this classification and rate.

Survey Rate Identifiers

Classifications listed under the "SU" identifier indicate that no one rate prevailed for this classification in the survey and the published rate is derived by computing a weighted average rate based on all the rates reported in the survey for that classification. As this weighted average rate includes all rates reported in the survey, it may include both union and non-union rates. Example: SULA2012-007 5/13/2014. SU indicates the rates are survey rates based on a weighted average calculation of rates and are not majority rates. LA indicates the State of Louisiana. 2012 is the year of survey on which these classifications and rates are based. The next number, 007 in the example, is an internal number used in producing the wage determination. 5/13/2014 indicates the survey completion date for the classifications and rates under that identifier.

Survey wage rates are not updated and remain in effect until a new survey is conducted.

Union Average Rate Identifiers

Classification(s) listed under the UAVG identifier indicate that no single majority rate prevailed for those classifications; however, 100% of the data reported for the classifications was union data. EXAMPLE: UAVG-OH-0010 08/29/2014. UAVG indicates that the rate is a weighted union average rate. OH indicates the state. The next number, 0010 in the example, is an internal number used in producing the wage determination. 08/29/2014 indicates the survey completion date for the classifications and rates under that identifier.

A UAVG rate will be updated once a year, usually in January of each year, to reflect a weighted average of the current negotiated/CBA rate of the union locals from which the rate is based.

WAGE DETERMINATION APPEALS PROCESS

1.) Has there been an initial decision in the matter? This can be:

- * an existing published wage determination
- * a survey underlying a wage determination
- * a Wage and Hour Division letter setting forth a position on a wage determination matter
- * a conformance (additional classification and rate) ruling

On survey related matters, initial contact, including requests for summaries of surveys, should be with the Wage and Hour Regional Office for the area in which the survey was conducted because those Regional Offices have responsibility for the Davis-Bacon survey program. If the response from this initial

2014.

contact is not satisfactory, then the process described in 2.) and 3.) should be followed.

With regard to any other matter not yet ripe for the formal process described here, initial contact should be with the Branch of Construction Wage Determinations. Write to:

Branch of Construction Wage Determinations Wage and Hour Division U.S. Department of Labor 200 Constitution Avenue, N.W. Washington, DC 20210

2.) If the answer to the question in 1.) is yes, then an interested party (those affected by the action) can request review and reconsideration from the Wage and Hour Administrator (See 29 CFR Part 1.8 and 29 CFR Part 7). Write to:

Wage and Hour Administrator U.S. Department of Labor 200 Constitution Avenue, N.W. Washington, DC 20210

The request should be accompanied by a full statement of the interested party's position and by any information (wage payment data, project description, area practice material, etc.) that the requestor considers relevant to the issue.

3.) If the decision of the Administrator is not favorable, an interested party may appeal directly to the Administrative Review Board (formerly the Wage Appeals Board). Write to:

Administrative Review Board U.S. Department of Labor 200 Constitution Avenue, N.W. Washington, DC 20210

4.) All decisions by the Administrative Review Board are final.

END OF GENERAL DECISION

29 CFR Part 5 – Labor Standards Provisions for Federally Assisted Projects

§ 5.5 Contract provisions and related matters.

(a) The Agency head shall cause or require the contracting officer to insert in full in any contract in excess of \$2,000 which is entered into for the actual construction, alteration and/or repair, including painting and decorating, of a public building or public work, or building or work financed in whole or in part from Federal funds or in accordance with guarantees of a Federal agency or financed from funds obtained by pledge of any contract of a Federal agency to make a loan, grant or annual contribution (except where a different meaning is expressly indicated), and which is subject to the labor standards provisions of any of the acts listed in Sec. 5.1, the following clauses (or any modifications thereof to meet the particular needs of the agency, *Provided*, That such modifications are first approved by the Department of Labor):

(1) *Minimum wages.* (i) All laborers and mechanics employed or working upon the site of the work (or under the United States Housing Act of 1937 or under the Housing Act of 1949 in the construction or development of the project), will be paid unconditionally and not less often than once a week, and without subsequent deduction or rebate on any account (except such payroll deductions as are permitted by regulations issued by the Secretary of Labor under the Copeland Act (29 CFR part 3)), the full amount of wages and bona fide fringe benefits (or cash equivalents thereof) due at time of payment computed at rates not less than those contained in the wage determination of the Secretary of Labor which is attached hereto and made a part hereof, regardless of any contractual relationship which may be alleged to exist between the contractor and such laborers and mechanics.

Contributions made or costs reasonably anticipated for bona fide fringe benefits under section 1(b)(2) of the Davis-Bacon Act on behalf of laborers or mechanics are considered wages paid to such laborers or mechanics, subject to the provisions of paragraph (a)(1)(iv) of this section; also, regular contributions made or costs incurred for more than a weekly period (but not less often than quarterly) under plans, funds, or programs which cover the particular weekly period, are deemed to be constructively made or incurred during such weekly period. Such laborers and mechanics shall be paid the appropriate wage rate and fringe benefits on the wage determination for the classification of work actually performed, without regard to skill, except as provided in Sec. 5.5(a)(4). Laborers or mechanics performing work in more than one classification may be compensated at the rate specified for each classification for the time actually worked therein: Provided, That the employer's payroll records accurately set forth the time spent in each classification in which work is performed. The wage determination (including any additional classification and wage rates conformed under paragraph (a)(1)(ii) of this section) and the Davis-Bacon poster (WH-1321) shall be posted at all times by the contractor and its subcontractors at the site of the work in a prominent and accessible place where it can be easily seen by the workers.

(ii)(A) The contracting officer shall require that any class of laborers or mechanics, including helpers, which is not listed in the wage determination and which is to be employed under the contract shall be classified in conformance with the wage determination. The contracting officer shall approve an additional classification and wage rate and fringe benefits therefore only when the following criteria have been met:

(1) The work to be performed by the classification requested is not performed by a classification in the wage determination; and

(2) The classification is utilized in the area by the construction industry; and

(3) The proposed wage rate, including any bona fide fringe benefits, bears a reasonable relationship to the wage rates contained in the wage determination.

(B) If the contractor and the laborers and mechanics to be employed in the classification (if known), or their representatives, and the contracting officer agree on the classification and wage rate (including the amount designated for fringe benefits where appropriate), a report of the action taken shall be sent by the contracting officer to the Administrator of the Wage and Hour Division, Employment Standards Administration, U.S. Department of Labor, Washington, DC 20210. The Administrator, or an authorized representative, will approve, modify, or disapprove every additional classification action within 30 days of receipt and so advise the contracting officer or will notify the contracting officer within the 30-day period that additional time is necessary.

(C) In the event the contractor, the laborers or mechanics to be employed in the classification or their representatives, and the contracting officer do not agree on the proposed classification and wage rate (including the amount designated for fringe benefits, where appropriate), the contracting officer shall refer the questions, including the views of all interested parties and the recommendation of the contracting officer, to the Administrator for determination. The Administrator, or an authorized representative, will issue a determination within 30 days of receipt and so advise the contracting officer or will notify the contracting officer within the 30-day period that additional time is necessary.

(D) The wage rate (including fringe benefits where appropriate) determined pursuant to paragraphs (a)(1)(ii) (B) or (C) of this section, shall be paid to all workers performing work in the classification under this contract from the first day on which work is performed in the classification.

(iii) Whenever the minimum wage rate prescribed in the contract for a class of laborers or mechanics includes a fringe benefit which is not expressed as an hourly rate, the contractor shall either pay the benefit as stated in the wage determination or shall pay another bona fide fringe benefit or an hourly cash equivalent thereof.

(iv) If the contractor does not make payments to a trustee or other third person, the contractor may consider as part of the wages of any laborer or mechanic the amount of any costs reasonably anticipated in providing bona fide fringe benefits under a plan or program, Provided, That the Secretary of Labor has found, upon the written request of the contractor, that the applicable standards of the Davis-Bacon Act have been met. The Secretary of Labor may require the contractor to set aside in a separate account assets for the meeting of obligations under the plan or program.

(2) *Withholding.* The (write in name of Federal Agency or the loan or grant recipient) shall upon its own action or upon written request of an authorized representative of the Department of Labor withhold or cause to be withheld from the contractor under this contract or any other Federal contract with the same prime contractor, or any other federally-assisted contract subject to Davis-Bacon prevailing wage requirements, which is held by the same prime contractor, so much of the accrued payments or advances as may be considered necessary to pay laborers and mechanics, including apprentices, trainees, and helpers, employed by the contractor or any subcontractor the full amount of wages required by the contract. In the event of failure to pay any laborer or mechanic, including any apprentice, trainee, or helper, employed or working on the site of the work (or under the United States Housing Act of 1937 or under the Housing Act of

1949 in the construction or development of the project), all or part of the wages required by the contract, the (Agency) may, after written notice to the contractor, sponsor, applicant, or owner, take such action as may be necessary to cause the suspension of any further payment, advance, or guarantee of funds until such violations have ceased.

(3) Payrolls and basic records. (i) Payrolls and basic records relating thereto shall be maintained by the contractor during the course of the work and preserved for a period of three years thereafter for all laborers and mechanics working at the site of the work (or under the United States Housing Act of 1937, or under the Housing Act of 1949, in the construction or development of the project). Such records shall contain the name, address, and social security number of each such worker, his or her correct classification, hourly rates of wages paid (including rates of contributions or costs anticipated for bona fide fringe benefits or cash equivalents thereof of the types described in section 1(b)(2)(B) of the Davis-Bacon Act), daily and weekly number of hours worked, deductions made and actual wages paid. Whenever the Secretary of Labor has found under 29 CFR 5.5(a)(1)(iv) that the wages of any laborer or mechanic include the amount of any costs reasonably anticipated in providing benefits under a plan or program described in section 1(b)(2)(B) of the Davis-Bacon Act, the contractor shall maintain records which show that the commitment to provide such benefits is enforceable, that the plan or program is financially responsible, and that the plan or program has been communicated in writing to the laborers or mechanics affected, and records which show the costs anticipated or the actual cost incurred in providing such benefits. Contractors employing apprentices or trainees under approved programs shall maintain written evidence of the registration of apprenticeship programs and certification of trainee programs, the registration of the apprentices and trainees, and the ratios and wage rates prescribed in the applicable programs.

(ii)(A) The contractor shall submit weekly for each week in which any contract work is performed a copy of all payrolls to the (write in name of appropriate federal agency) if the agency is a party to the contract, but if the agency is not such a party, the contractor will submit the payrolls to the applicant, sponsor, or owner, as the case may be, for transmission to the (write in name of agency). The payrolls submitted shall set out accurately and completely all of the information required to be maintained under 29 CFR 5.5(a)(3)(i), except that full social security numbers and home addresses shall not be included on weekly transmittals. Instead the payrolls shall only need to include an individually identifying number for each employee (e.g., the last four digits of the employee's social security number). The required weekly payroll information may be submitted in any form desired. Optional Form WH-347 is available for this purpose from the Wage and Hour Division Web site at http://www.dol.gov/whd/forms/wh347.pdf or its successor site. The prime contractor is responsible for the submission of copies of payrolls by all subcontractors. Contractors and subcontractors shall maintain the full social security number and current address of each covered worker, and shall provide them upon request to the (write in name of appropriate federal agency) if the agency is a party to the contract, but if the agency is not such a party, the contractor will submit them to the applicant, sponsor, or owner, as the case may be, for transmission to the (write in name of agency), the contractor, or the Wage and Hour Division of the Department of Labor for purposes of an investigation or audit of compliance with prevailing wage requirements. It is not a violation of this section for a prime contractor to require a subcontractor to provide addresses and social security numbers to the prime contractor for its own records, without weekly submission to the sponsoring government agency (or the applicant, sponsor, or owner).

(B) Each payroll submitted shall be accompanied by a ``Statement of Compliance," signed by the contractor or subcontractor or his or her agent who pays or supervises the payment of the persons employed under the contract and shall certify the following:

(1) That the payroll for the payroll period contains the information required to be provided under Sec. 5.5 (a)(3)(ii) of Regulations, 29 CFR part 5, the appropriate information is being maintained under Sec. 5.5 (a)(3)(i) of Regulations, 29 CFR part 5, and that such information is correct and complete;

(2) That each laborer or mechanic (including each helper, apprentice, and trainee) employed on the contract during the payroll period has been paid the full weekly wages earned, without rebate, either directly or indirectly, and that no deductions have been made either directly or indirectly from the full wages earned, other than permissible deductions as set forth in Regulations, 29 CFR part 3;

(3) That each laborer or mechanic has been paid not less than the applicable wage rates and fringe benefits or cash equivalents for the classification of work performed, as specified in the applicable wage determination incorporated into the contract.

(C) The weekly submission of a properly executed certification set forth on the reverse side of Optional Form WH-347 shall satisfy the requirement for submission of the ``Statement of Compliance'' required by paragraph (a)(3)(ii)(B) of this section.

(D) The falsification of any of the above certifications may subject the contractor or subcontractor to civil or criminal prosecution under section 1001 of title 18 and section 231 of title 31 of the United States Code.

(iii) The contractor or subcontractor shall make the records required under paragraph (a)(3)(i) of this section available for inspection, copying, or transcription by authorized representatives of the (write the name of the agency) or the Department of Labor, and shall permit such representatives to interview employees during working hours on the job. If the contractor or subcontractor fails to submit the required records or to make them available, the Federal agency may, after written notice to the contractor, sponsor, applicant, or owner, take such action as may be necessary to cause the suspension of any further payment, advance, or guarantee of funds. Furthermore, failure to submit the required records upon request or to make such records available may be grounds for debarment action pursuant to 29 CFR 5.12.

(4) Apprentices and trainees--(i) Apprentices. Apprentices will be permitted to work at less than the predetermined rate for the work they performed when they are employed pursuant to and individually registered in a bona fide apprenticeship program registered with the U.S. Department of Labor, Employment and Training Administration, Office of Apprenticeship Training, Employer and Labor Services, or with a State Apprenticeship Agency recognized by the Office, or if a person is employed in his or her first 90 days of probationary employment as an apprentice in such an apprenticeship program, who is not individually registered in the program, but who has been certified by the Office of Apprenticeship Training, Employer and Labor Services or a State Apprenticeship Agency (where appropriate) to be eligible for probationary employment as an apprentice. The allowable ratio of apprentices to journeymen on the job site in any craft classification shall not be greater than the ratio permitted to the contractor as to the entire work force under the registered program. Any worker listed on a payroll at an apprentice wage rate, who is not registered or otherwise employed as stated above, shall be paid not less than the applicable wage rate on the wage determination for the classification of work actually performed. In addition, any apprentice performing work on the job site in excess of the ratio permitted under the registered program shall be paid not less than the applicable wage rate on the wage determination for the work actually performed. Where a contractor is performing construction on a project in a locality other than that in which its

program is registered, the ratios and wage rates (expressed in percentages of the journeyman's hourly rate) specified in the contractor's or subcontractor's registered program shall be observed. Every apprentice must be paid at not less than the rate specified in the registered program for the apprentice's level of progress, expressed as a percentage of the journeymen hourly rate specified in the applicable wage determination. Apprentices shall be paid fringe benefits in accordance with the provisions of the apprentices must be paid the full amount of fringe benefits listed on the wage determination for the applicable classification. If the Administrator determines that a different practice prevails for the applicable apprentice of Apprenticeship Training, Employer and Labor Services, or a State Apprenticeship Agency recognized by the Office, withdraws approval of an apprenticeship program, the contractor will no longer be permitted to utilize apprentices at less than the applicable predetermined rate for the work performed until an acceptable program is approved.

(ii) Trainees. Except as provided in 29 CFR 5.16, trainees will not be permitted to work at less than the predetermined rate for the work performed unless they are employed pursuant to and individually registered in a program which has received prior approval, evidenced by formal certification by the U.S. Department of Labor, Employment and Training Administration. The ratio of trainees to journeymen on the job site shall not be greater than permitted under the plan approved by the Employment and Training Administration. Every trainee must be paid at not less than the rate specified in the approved program for the trainee's level of progress, expressed as a percentage of the journeyman hourly rate specified in the applicable wage determination. Trainees shall be paid fringe benefits in accordance with the provisions of the trainee program. If the trainee program does not mention fringe benefits, trainees shall be paid the full amount of fringe benefits listed on the wage determination unless the Administrator of the Wage and Hour Division determines that there is an apprenticeship program associated with the corresponding journeyman wage rate on the wage determination which provides for less than full fringe benefits for apprentices. Any employee listed on the payroll at a trainee rate who is not registered and participating in a training plan approved by the Employment and Training Administration shall be paid not less than the applicable wage rate on the wage determination for the classification of work actually performed. In addition, any trainee performing work on the job site in excess of the ratio permitted under the registered program shall be paid not less than the applicable wage rate on the wage determination for the work actually performed. In the event the Employment and Training Administration withdraws approval of a training program, the contractor will no longer be permitted to utilize trainees at less than the applicable predetermined rate for the work performed until an acceptable program is approved.

(iii) *Equal employment opportunity*. The utilization of apprentices, trainees and journeymen under this part shall be in conformity with the equal employment opportunity requirements of Executive Order 11246, as amended, and 29 CFR part 30.

(5) *Compliance with Copeland Act requirements*. The contractor shall comply with the requirements of 29 CFR part 3, which are incorporated by reference in this contract.

(6) Subcontracts. The contractor or subcontractor shall insert in any subcontracts the clauses contained in 29 CFR 5.5(a)(1) through (10) and such other clauses as the (write in the name of the Federal agency) may by appropriate instructions require, and also a clause requiring the subcontractors to include these clauses in any lower tier subcontracts. The prime contractor shall be responsible for the compliance by any subcontractor or lower tier subcontractor with all the contract clauses in 29 CFR 5.5.

(7) *Contract termination: debarment.* A breach of the contract clauses in 29 CFR 5.5 may be grounds for termination of the contract, and for debarment as a contractor and a subcontractor as provided in 29 CFR 5.12.

(8) *Compliance with Davis-Bacon and Related Act requirements*. All rulings and interpretations of the Davis-Bacon and Related Acts contained in 29 CFR parts 1, 3, and 5 are herein incorporated by reference in this contract.

(9) *Disputes concerning labor standards.* Disputes arising out of the labor standards provisions of this contract shall not be subject to the general disputes clause of this contract. Such disputes shall be resolved in accordance with the procedures of the Department of Labor set forth in 29 CFR parts 5, 6, and 7. Disputes within the meaning of this clause include disputes between the contractor (or any of its subcontractors) and the contracting agency, the U.S. Department of Labor, or the employees or their representatives.

(10) *Certification of eligibility*. (i) By entering into this contract, the contractor certifies that neither it (nor he or she) nor any person or firm who has an interest in the contractor's firm is a person or firm ineligible to be awarded Government contracts by virtue of section 3(a) of the Davis-Bacon Act or 29 CFR 5.12(a)(1).

(ii) No part of this contract shall be subcontracted to any person or firm ineligible for award of a Government contract by virtue of section 3(a) of the Davis-Bacon Act or 29 CFR 5.12(a)(1).

(iii) The penalty for making false statements is prescribed in the U.S. Criminal Code, 18 U.S.C. 1001.

(b) *Contract Work Hours and Safety Standards Act.* The Agency Head shall cause or require the contracting officer to insert the following clauses set forth in paragraphs (b)(1), (2), (3), and (4) of this section in full in any contract in an amount in excess of \$100,000 and subject to the overtime provisions of the Contract Work Hours and Safety Standards Act. These clauses shall be inserted in addition to the clauses required by Sec. 5.5(a) or 4.6 of part 4 of this title. As used in this paragraph, the terms laborers and mechanics include watchmen and guards.

(1) Overtime requirements. No contractor or subcontractor contracting for any part of the contract work which may require or involve the employment of laborers or mechanics shall require or permit any such laborer or mechanic in any workweek in which he or she is employed on such work to work in excess of forty hours in such workweek unless such laborer or mechanic receives compensation at a rate not less than one and one-half times the basic rate of pay for all hours worked in excess of forty hours in such workweek.

(2) *Violation; liability for unpaid wages; liquidated damages.* In the event of any violation of the clause set forth in paragraph (b)(1) of this section the contractor and any subcontractor responsible there for shall be liable for the unpaid wages. In addition, such contractor and subcontractor shall be liable to the United States (in the case of work done under contract for the District of Columbia or a territory, to such District or to such territory), for liquidated damages. Such liquidated damages shall be computed with respect to each individual laborer or mechanic, including watchmen and guards, employed in violation of the clause set forth in paragraph (b)(1) of this section, in the sum of \$10 for each calendar day on which such individual was required or permitted to work in excess of the standard workweek of forty hours without payment of the overtime wages required by the clause set forth in paragraph (b)(1) of this section.

(3) Withholding for unpaid wages and liquidated damages. The (write in the name of the Federal agency or the loan or grant recipient) shall upon its own action or upon written request of an authorized representative of the Department of Labor withhold or cause to be withheld, from any moneys payable on account of work performed by the contractor or subcontractor under any such contract or any other Federal contract with the same prime contractor, or any other federally-assisted contract subject to the Contract Work Hours and Safety Standards Act, which is held by the same prime contractor, such sums as may be determined to be necessary to satisfy any liabilities of such contractor or subcontractor for unpaid wages and liquidated damages as provided in the clause set forth in paragraph (b)(2) of this section.

(4) *Subcontracts*. The contractor or subcontractor shall insert in any subcontracts the clauses set forth in paragraph (b)(1) through (4) of this section and also a clause requiring the subcontractors to include these clauses in any lower tier subcontracts. The prime contractor shall be responsible for compliance by any subcontractor or lower tier subcontractor with the clauses set forth in paragraphs (b)(1) through (4) of this section.

(c) In addition to the clauses contained in paragraph (b), in any contract subject only to the Contract Work Hours and Safety Standards Act and not to any of the other statutes cited in Sec. 5.1, the Agency Head shall cause or require the contracting officer to insert a clause requiring that the contractor or subcontractor shall maintain payrolls and basic payroll records during the course of the work and shall preserve them for a period of three years from the completion of the contract for all laborers and mechanics, including guards and watchmen, working on the contract. Such records shall contain the name and address of each such employee, social security number, correct classifications, hourly rates of wages paid, daily and weekly number of hours worked, deductions made, and actual wages paid. Further, the Agency Head shall cause or require the contracting officer to insert in any such contract a clause providing that the records to be maintained under this paragraph shall be made available by the contractor or subcontractor or subcontractor for inspection, copying, or transcription by authorized representatives of the (write the name of agency) and the Department of Labor, and the contractor or subcontractor will permit such representatives to interview employees during working hours on the job.

Disadvantaged Business Enterprises (DBE)

Prime contractors bidding on this project must follow, document, and maintain documentation of their Good Faith Efforts, as listed below, to ensure that Disadvantaged Business Enterprises (DBEs) have the opportunity to participate in the project by increasing DBE awareness of procurement efforts and outreach. Bidders must make the following Good Faith Efforts for any work that will be subcontracted.

- 1. Ensure DBEs are made aware of contracting opportunities to the fullest extent practicable through outreach and recruitment activities. Place DBEs on solicitation lists and solicit DBEs whenever they are potential sources.
- 2. Make information on forthcoming opportunities available to DBEs. Arrange timeframes for contracts and establish delivery schedules, where the requirements permit, in a way that encourages and facilitates participation by DBEs in the competitive process. Whenever possible, post solicitation for bids or proposals for a minimum of 30 calendar days before the bid or proposal closing date. The DBEs should be given a minimum of 5 days to respond to the posting.
- 3. Consider in the contracting process whether firms competing for large contracts can be subcontracted with DBEs. Divide total requirements, when economically feasible, into smaller tasks or quantities to permit maximum participation by DBEs in the competitive process.
- 4. Encourage contracting with a consortium of DBEs when a contract is too large for one DBE firm to handle individually.
- 5. Use the services and assistance of the Small Business Administration and the Minority Business Development Agency of the U.S. Department of Commerce.

Subsequent to compliance with the Good Faith Efforts, the following conditions also apply under the DBE requirements. Completed Good Faith Efforts Worksheets (Attachment 1), along with the required supporting documentation outlined in the instructions, must be submitted with your bid proposal. EPA form 6100-2 must also be provided at the pre-bid meeting. A copy of this form is available on the Forms and Guidance page of the Revolving Loan website.

- 1. The prime contractor must pay its subcontractor for work that has been satisfactorily completed no more than 30 days from the prime contractor's receipt of payment from the owner.
- 2. The prime contractor must notify the owner in writing prior to the termination of any DBE subcontractor for convenience by the prime contractor and employ the Good Faith Efforts if soliciting a replacement contractor.
- 3. If a DBE contractor fails to complete work under the subcontract for any reason, the prime contractor must employ the Good Faith Efforts if soliciting a replacement contractor.
- 4. The prime contractor must employ the Good Faith Efforts.

Debarment Certification

The prime contractor must provide a completed **Certification Regarding Debarment**, **Suspension**, and Other Responsibility Matters Form with its bid or proposal package to the owner (Attachment 2).

Attachment 1

Disadvantaged Business Enterprise (DBE) Utilization GOOD FAITH EFFORTS WORKSHEET

Michigan Department of Environmental Quality Office of Drinking Water and Municipal Assistance– Revolving Loan Section Disadvantaged Business Enterprise (DBE) Utilization State Revolving Fund/Drinking Water Revolving Fund GOOD FAITH EFFORTS WORKSHEET

Bidder:_____

Subcontract Area of Work (one per worksheet:______

Outreach Goal: Solicit a <u>minimum</u> of three (3) DBEs via email/letter/fax. It is recommended that various sources be used to locate the minimum number of DBEs. The Michigan Department of Transportation (MDOT) website and <u>www.sam.gov</u> registries may be two resources used to find a <u>minimum</u> of three DBEs.

List the DBEs contacted for the above area of work and complete the following information for each DBE.

Company Name	Type of Contact	Date of Contact	Price Quote Received	Accepted/ Rejected	Please Explain if Rejected
	Contact	Contact	Receiveu		Rejected
				$\square R$	
				\Box A	
				\Box R	
				\Box A	
				\Box R	
				\Box A	
				\Box R	
				\Box A	
				\Box R	
				\Box A	
				\Box R	

Explanation for Not Achieving a Minimum of Three Contacts; you may include a printout of the MDOT and <u>www.sam.gov</u> search results (attach extra sheets if necessary):

MITA DBE Posting Date (if applicable): ______(attach a copy of the DBE advertisement)

Other Efforts (attach extra sheets if necessary):

Please include the completed worksheet and supporting documentation with the bid proposal.

Rev.3-2015

Rick Snyder, Governor

DEQ

Dan Wyant, Director

Michigan Department of Environmental Quality Office of Drinking Water and Municipal Assistance– Revolving Loan Section Disadvantaged Business Enterprise (DBE) Utilization State Revolving Fund/Drinking Water Revolving Fund GOOD FAITH EFFORTS WORKSHEET

Instructions to Bidders for the Completion of the Good Faith Efforts Worksheet

- 1. Separate worksheets must be provided for each area of work to be subcontracted out. This includes both major and minor subcontracts.
- 2. A minimum of three (3) DBEs must be contacted by a verifiable means of communication such as e-mail, letter, or fax for each area of work to be subcontracted out. Copies of the solicitation letters/e-mails and fax confirmation sheets must be provided with the worksheet.
- 3. If less that three (3) DBEs exist statewide for the area of work, then provide documentation that other DBE resources were consulted. This may include the MDOT and <u>www.sam.gov</u> registries and an advertisement is a publication. A printout of the website searched (conducted prior to the end of the bid period) must be submitted.
- 4. Posting solicitations for quotes/proposals from DBEs on the MITA website (<u>www.mitadbe.com</u>) is highly recommended to facilitate participation in the competitive process whenever possible. The solicitation needs to identify the project and the areas of work to be subcontracted out. A copy of the MITA DBE advertisement must be submitted with the Good Faith Efforts worksheet, if used, or a printout of the resulting quotes posted to the MITA website can be submitted with this form as supporting documentation.
- 5. If the area of work is so specialized that no DBEs exist, then an explanation is required to support that conclusion, including the documentation required in No. 3 above.
- 6. The date of the DBE contact must be identified, as it is important to document that the DBE solicitation was made during the bid period and that sufficient time was given for the DBE to return a quote.
- 7. Each DBE firm's price quote must be identified if one was received or N/A entered on the worksheet if a quote was not received. Copies of all quotes must be submitted with the worksheet.
- 8. If a quote was received, indicate if it was accepted or rejected. Justification for not accepting a quote and not using the DBE subcontractor must be provided.
- 9. Under Other Efforts, please indicate additional steps you have taken to obtain DBE contractors and provide the appropriate supporting documentation such as:
 - Follow-up e-mails, faxes, or letters.
 - Copies of announcements/postings in newspapers, trade publications, or minority media that target DBE firms.

Rev. 3-2015

Rick Snyder, Governor

Dan Wyant, Director

Attachment 2

Certification Regarding Debarment, Suspension, and Other Responsibility Matters

Certification Regarding Debarment, Suspension, and Other Responsibility Matters

The prospective participant certifies, to the best of its knowledge and belief, that it and its principals:

- (1) Are not presently debarred, suspended, proposed for debarment, declared ineligible, or voluntarily excluded from participation in transactions under federal nonprocurement programs by any federal department or agency;
- (2) Have not, within the three year period preceding the proposal, had one or more public transactions (federal, state, or local) terminated for cause or default; and
- (3) Are not presently indicted or otherwise criminally or civilly charged by a government entity (federal, state, or local) and have not, within the three year period preceding the proposal, been convicted of or had a civil judgment rendered against it:
 - (a) For the commission of fraud or a criminal offense in connection with obtaining, attempting to obtain, or performing a public transaction (federal, state, or local) or a procurement contract under such a public transaction;
 - (b) For the violation of federal or state antitrust statutes, including those proscribing price fixing between competitors, the allocation of customers between competitors, or bid rigging; or
 - (c) For the commission of embezzlement, theft, forgery, bribery, falsification or destruction of records, making false statements, or receiving stolen property.

I understand that a false statement on this certification may be grounds for the rejection of this proposal or the termination of the award. In addition, under 18 U.S.C. §1001, a false statement may result in a fine of up to \$10,000 or imprisonment for up to five years, or both.

Name and Title of Authorized Representative

Name of Participant Agency or Firm

Signature of Authorized Representative

Date

□ I am unable to certify to the above statement. Attached is my explanation.

Attachment 3

Frequently Asked Questions About Disadvantaged Business Enterprise (DBE) Solicitation

Disadvantaged Business Enterprise (DBE) Requirements Frequently Asked Questions Regarding Contractor Compliance

- Q: What is the Good Faith Efforts Worksheet form and how is it to be completed?
- A: This form captures efforts by the prime contractor to solicit DBEs for each area of work type that will be subcontracted out. A separate Good Faith Efforts Worksheet must be provided by the prime contractor for each area of work type to be subcontracted out. There are specific instructions that accompany this form that prescribe minimum efforts which bidders must make in order to be in compliance with the DBE requirements.
- **Q:** Can non-certified DBEs be used?
- A: While non-certified DBEs can be used, only DBEs, MBEs, and WBEs that are certified by EPA, SBA, or MDOT (or by tribal, state and local governments, as long as their standards for certification meet or exceed the standards in EPA policy) can be counted toward the fair share goal. Proof of certification by one of these recognized and approved agencies should be sought from each DBE.
- Q: How does a DBE get certified?
- A: Applications for certification under MDOT can be found at <u>http://mdotjboss.state.mi.us/UCP/LearnHowServlet</u>.

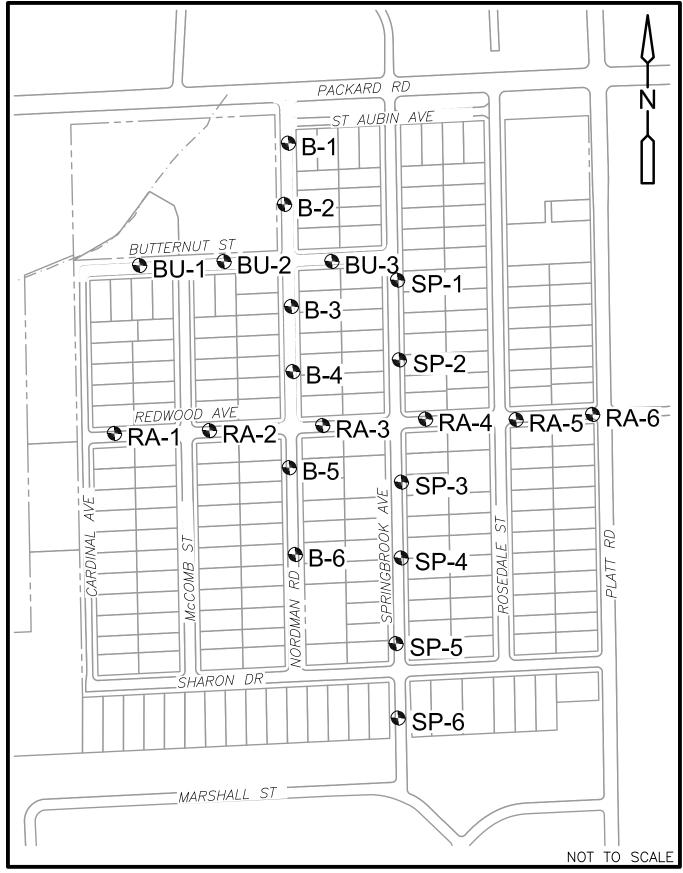
Applications for certification under EPA can be found on EPA's Small Business Programs website at http://www.epa.gov/osbp/dbe_firm.htm under Certification Forms.

- **Q:** If a bidder follows the MDOT DBE requirements, will the bidder be in compliance with the SRF/DWRF DBE requirements?
- A: No. Federally funded highway projects utilize DBE goals, which require that a certain percentage of work be performed by DBE subcontractors. For SRF/DWRF projects, there is no financial goal. However, there is a solicitation effort goal. Bidders must use Good Faith Efforts for each and every area of work to be subcontracted out to obtain DBEs. The bidders are not required to use DBEs if the quotes are higher than non-DBE subcontractors. There is no required DBE participation percentage contract goal for the SRF/DWRF. However, if the SRF/DWRF project is part of a joint project with MDOT, the project can be excluded from SRF/DWRF DBE requirements (i.e., the Good Faith Efforts Worksheet is not required) as it would be difficult to comply with both programs' requirements.
- **Q.** Must the Good Faith Efforts Worksheet and supporting documentation be turned in with the bid proposals?
- A: Yes. This is a requirement to document that the contractor has complied with the DBE requirements and the Good Faith Efforts. These compliance efforts must be done during the bidding phase and not after-the-fact. It is highly recommended that the need for these efforts and the submittal of the forms with the bid proposals be emphasized at the pre-bid meetings. Failure to show that the Good Faith Efforts were complied with during the bidding process can lead to a prime contractor being found non-responsive.
- Q: Does EPA form 6100-2 need to be provided at the pre-bid meeting?
- A: Yes. The form must be made available at the pre-bid meeting.

- **Q:** What kinds of documentation should a contractor provide to document solicitation efforts?
- A: Documentation can include fax confirmation sheets, copies of solicitation letters/e-mails, printouts of online solicitations, printouts of online search results, affidavits of publication in newspapers, etc.
- **Q:** How much time will compliance with the Good Faith Efforts require in terms of structuring an adequate bidding period?
- A: Due to the extent of the efforts required, a minimum of 30 calendar days is recommended between bid posting and bid opening to ensure adequate time for contractors to locate certified DBEs and solicit quotes.
- Q: How does a contractor locate certified DBEs?
- A: The Michigan Department of Transportation has a directory of all Michigan certified entities located at http://mdotjboss.state.mi.us/UCP/. Additionally, the federal System for Award Management (SAM) is another place to search and can be found at www.sam.gov. SAM contains information from the former Central Contractor Registration (CCR) database.
- **Q:** If the bidder does not intend to subcontract any work, what forms, if any, must be provided with the bid proposal?
- A: The bidder should complete the Good Faith Efforts Worksheet with a notation that no subcontracting will be done. However, if the bidder is awarded the contract and then decides to subcontract work at any point, then the Good Faith Efforts must be made to solicit DBEs.
- **Q:** In the perfect world, the Good Faith Efforts Worksheet is required to be turned in with the proposal. What if no forms are turned in with the bid proposal or forms are blank or incomplete? Should this be cause to determine that the bidder is non-responsive?
- A: While the Good Faith Efforts Worksheet is important, it is more critical to confirm that the contractor complied with the DBE requirements prior to bid opening. The owner should contact the bidder as soon as deficiencies are noted for a determination/documentation of efforts taken to comply with the DBE requirements. Immediate submittal of the completed forms will be acceptable provided the Good Faith Efforts were made and it is just a matter of transferring information to the forms.
- Q: If the prime contractor is a DBE, does he have to solicit DBE subcontractors?
- A: Yes, the DBE requirements still apply if the prime intends to subcontract work out. Good Faith Efforts must be used to solicit DBEs.
- **Q:** If the area of work is one where there are less than three DBE contractors, how is the contractor to document this?
- A: Copies of printouts from MDOT and SAM showing no DBEs and advertisements soliciting quotes for all subcontract areas, including the questionable areas, will be adequate if the dates on the printouts are prior to the bid or proposal closing date.

Appendix B

Soil Borings





City of Ann Arbor, Michigan Springwater Subdivision Improvements Project Soil Boring Locations

Project Name:	Ann Arbor Geotechnical	

Project Location: Ann Arbor, Michigan

Soil Boring No. **BU-1**

		SUBSURFACE PROFILE				S	OIL SAM	PLE DAT	A	
EPTH (ft)	PRO- FILE	GROUND SURFACE ELEVATION: N/A		DEPTH (ft)	SAMPLE TYPE-NO.	BLOWS/ 6-INCHES	STD. PEN. RESISTANCE (N)	MOISTURE CONTENT (%)	DRY DENSITY (PCF)	UNCONF COMP. ST (PSF)
		Bituminous Concrete (5-1/2 inches)	0.5							
		Fill: Very Stiff Dark Brown Silty Clay with trace sand and gravel	2.5		S-1	3 3 4	7	14.6		5500*
		Hard Brown and Gray Silty Clay with trace sand and gravel				3				
5			5.0	5	S-2	3 5 7	12	17.2		9000*
		Hard Brown Silty Clay with trace sand and gravel			S-3	4 8 10	18	18.5		9000*
		graver	10.0		S-4	5 8 11	19	18.1		9000*
		End of Boring @ 10ft	10.0					10.1		,,,,,,,,,,,,,,,,,,,,,,,,,,,,,,,,,,,,,,,
-										
15 Cotal I	Donth:	100		15 Water	Lavel Ob-	orvation				
	Depth: g Date: tor:	10ft October 2, 2012			Level Obs during and		npletion of di	rilling opera	tions	
Contra Driller	ctor:	Strata Drilling, Inc. B. Sienkiewicz		Notes: Bori * Ca	ng perforn llibrated H	ned 4-1/2 f and Penet	feet south of I rometer	North Curbl	line	
rillin	g Method:			Excava	ation Back	filling Pro				

Proje	ect Name:	Ann Arbor Geotechnical		J.	T SALA	Soil	Boring	No.	BU-2
Proje	ect Locatio	n: Ann Arbor, Michigan		A A					
	-	120547A		1	C	2 Cons	sulting Group,	LLC	
Latit	tude: N/A	Longitude: N/A							
		SUBSURFACE PROFILE				STD. PEN.	PLE DAI	A DRY	UNCONF.
DEPTH (ft)	PRO- FILE	GROUND SURFACE ELEVATION: N/A	DEPTH (ft)	SAMPLE TYPE-NO.	BLOWS/ 6-INCHES	RESISTANCE (N)	CONTENT (%)	DENSITY (PCF)	COMP. STR. (PSF)
	×××××	Bituminous Concrete (6 inches)	.5						
		Fill: Very Stiff Dark Brown Silty Clay with trace sand and gravel	.5						
				S-1	2 4 7	11	18.2		7000*
5		Very Stiff to Hard Brown and Gray Silty Clay with trace sand and gravel	5	S-2	6 9 12	21	17.1		9000*
					7				
				S-3	11 13	24	9.5		9000*
		8 Hard Brown Silty Clay with trace sand and gravel	.0		3				
10		10	.0 10	S-4	10 12	22	17.7		9000*
		End of Boring @ 10ft							
15			15						
Total I Drillin	ng Date:	10ft October 2, 2012		Level Obse during and		pletion of di	rilling opera	tions	
Inspec Contra Driller	actor:	Strata Drilling, Inc. B. Sienkiewicz	Notes: Bor * Ca	ing perforn alibrated H	ned 4-1/2 f and Penetr	eet south of I ometer	North Curbl	ine	
Drillin 2-1/4	ng Method: 4 inch insid	de diameter hollow-stem augers	Excava Bor pate		filling Proc filled with	edure: auger cutting	gs and cappe		
								F	igure No. 8

SOIL / PAVEMENT BORING 120547A.GPJ G2_CONS.GDT 10/19/12

Proj	Project Name: Ann Arbor Geotechnical Project Location: Ann Arbor, Michigan			S.	The second second	Soil	Boring	, No.	BU-3
Proj	ject Locatio	on: Ann Arbor, Michigan							
G2	Project No.	. 120547A				2	sulting Group		
Lati	itude: N/A	Longitude: N/A							
		SUBSURFACE PROFILE			S	OIL SAM		ΓA	
DEPTH (ft)	PRO- FILE	GROUND SURFACE ELEVATION: N/A	DEP (ft)	TH SAMPLE TYPE-NO.	BLOWS/ 6-INCHES	STD. PEN. RESISTANCE (N)	MOISTURE CONTENT (%)	DRY DENSITY (PCF)	UNCONF COMP. STI (PSF)
		Bituminous Concrete (5-1/2 inches)	0.5						
		Fill: Dark Brown Silty Clay with trace sand, gravel, and organic matter	0.9	-					
			-	- 	3 5 6	11	17.3		9000*
5		Hard Brown and Gray Silty Clay with trace sand and gravel	5	- S-2	4 8 10	18	17.6		9000*
			7.0		6				
				S-3	10	21	12.8		7000*
	_	Very Stiff Gray Silty Clay with trace sand and gravel	-	-					
10			0.0 10	S-4	4 6 9	15	14.2		5000*
	-	End of Boring @ 10ft	0.0 10	- 3-4	9	15	14.2		3000*
	-		-	-					
0/19/12	-		-	-					
G2_CONS.GDT 10/19/12	-		-	-					
	Depth:	10ft	15 	er Level Obs	servation.				
Total Drillin Inspec	ng Date:	October 2, 2012	9	feet during a	and upon c	ompletion of	drilling ope	erations	
	actor:	Strata Drilling, Inc. B. Sienkiewicz	Not B	es: oring perfori Calibrated H	med 8 feet land Penet	north of Sout	th Curbline		
Drille Drillin 2-1/	ng Method /4 inch insi	: de diameter hollow-stem augers	Exc B	avation Back	filling Pro				
SOIL								Fi	gure No. 9

Clier	nt:		City of Ann Arbor		PSI Project #:			Borii Nurr	ng Lo iber:	^{og} E	3-1		1		C	5
Proje		2009 rdma	Construction Projects n Road, Packard to Sha	aron	Sheet: 1 o Location: City	f 1 of Anr	_			gan				Professi Indusi	onal Se tries, Inc	
Sample No./Type	Sample Location	Graphical Log	Description	on of M	aterial		Depth (ft)	Blows Per Foot	Moisture Content (%)	Plastic Limit (%)	Liquid Limit (%)	Dry Unit Wt (Ib/cu.ft.)		'N" Blow 20 Unconfin Strength Calibrate Penetron 2	4(ed Corr (tsf)) 6(
1SS			5.5" ASPHALT PAVEME 12" SAND and GRAVEL (Recycled Base) SANDY CLAY (CL) - few mottled brown, moist, stif	BASE,	of clayey sand,	own		6	17				8	- TE		
255			END OF BORING				- 5 -	7 2,3,4	17				8	2.5	ger ;	
			Boring Location North Bound Nordman Ro 7.5' West of Curb, 65' Son Centerline		it. Aubin Avenue		:									
Note:	The	strat	ification lines indicated h	ere are	e approximate.	In-situ	i, the tr	rans	ition	bet	veei	n so	il typ	oes ma	y be g	radual
Σw	/ater	Level	While Drilling None		g Started: 9/26/2		Com	plete							neer:	
			At Completion <u>None</u>		g Method: 3.25"					Office		-			n By:	
_			After Completion		 M. Dubnicki Boring backfi 									Appr	oved: Í	VV

Clie	nt:			City of Ann Arbor		PSI Project #: 381 Sheet: 1 of	-85088 1	Bori Nun	ng L nber:	^{og} I	3-2			F	Y	3	77
Proj			2009 dma) Construction Projects n Road, Packard to Sharo	'n	Location: City of A	Inn Arbo	or, M	lichi	gan						al Serv s, Inc.	ice
Sample No./Type	Comple Location	sample Location Sample Recoverv	Graphical Log	Description	of M	aterial	Depth (ft)	Blows Per Foot	Moisture Content (%)	Płastic Limit (%)	Liquid Limit (%)	Dry Unit Wt (Ib/cu.ft.)		2(Uncor Streng Calibr) fined gth (ts ated F	f) 🦷	60 ressive
0	0	n n	0	Surface Elevation:	-				<								
				6.75" ASPHALT PAVEMEN 12" SAND and GRAVEL BA (Recycled Base)		some silt, dark brown											
188				SAND (SP-SM) - fine coarse brown to light yellowish brow to loose				23 8.11,12	5						ø		
288								6	6				8				
				END OF BORING		Ŧ											
				<u>Boring Location</u> South Bound Nordman Road 6' East of Curb, 23' South of #3050 Nordman Road		reway Centerline to											
											-						
Note:	Т	'he	strat	ification lines indicated here	e are	e approximate. In-	situ, the t	rans	ition	bet	wee	n sc	oil typ	oes r	nay l	be gr	adual.
$\nabla \cdots$	4.	4.5			Borin	g Started: 9/26/2008	Con	nplet	ed: 9	9/26/	2008	3		En	gine	er: J	DH
					rillin	g Method: 3.25" HSA	A		(Office	e: Pl	ymc	outh	Dr	awn	By: J	DH
⊻ . V	Va	ter	Level)rilleı	: M. Dubnicki Drill	Rig:CME	75	Hol	e De	pth (ft): 5	.5	Ap	prov	ed:	m
_				After Completion	lote	Boring backfilled	with soil	unle	ss o	ther	wise	e no	ted.				

Client:	City of Ann Arbor	PSI Project #: 381-8		Borii Num	ng Lo iber:	^{og} E	3-3					7
Project: 200 Nordm	9 Construction Projects an Road, Packard to Share	Sheet: 1 of 1 Location: City of Anr	n Arbo	r, M	ichi	gan			Pi	ofession Industrie	al Servio as, Inc.	ce
Sample No./Type Sample Location Sample Recovery Graphical Lod	Description	of Material	Depth (ft)	Blows Per Foot	Moisture Content (%)	Plastic Limit (%)	Liquid Limit (%)	Dry Unit Wt (Ib/cu.ft.)	0 Ur Sti O [®] Ca	20 	Hand	60
1SS	7" ASPHALT PAVEMENT FILL - SANDY CLAY, few g gray FILL - SANDY CLAY, some dark gray and olive, moist L.O.I. = 6.0%			12 \$,6,8.7	19				8			
2SS	SILTY CLAY (CL) - some sa olive and yellowish brown, n END OF BORING		- 5 -	11	19				8	0 [*]		
	Boring Location North Bound Nordman Road 7' West of Curb, 10' North o #3129 Nordman Road											
Note: The str	atification lines indicated here	e are approximate. In-situ	u, the ti	rans	ition	bet	weer	n so	il type	es mav	be gra	idual.
	E	oring Started: 9/26/2008					2008				er: JD	
⊻ Water Lev	el While Drilling None	rilling Method: 3.25" HSA				•	: Ply	/mo	uth		By: JE	
Vater Lev	el At Completion <u>None</u>	riller: M. Dubnicki Drill Rig	g:CME-	75	_		oth (fi				ved: M	
<u></u>	After Completion	ote: Boring backfilled wit	h soil (unle	ss o	then	wise	not	ed.	· · ·		

Clier	nt:	·		City of Ann Arbor		PSI Project Sheet: 1	#: 3	81-85 1		Borii Num	ng Lo Iber:	^{og} E	3-4					1	
Proje		- 2		Construction Projects n Road, Packard to Sharo	on	Location:			Arbo	r, M	ichi	gan					tional S stries, I		/
Sample No./Type	Sample Location	Sample Recovery	Graphical Log	Description Surface Elevation:	of M	aterial			Depth (ft)	Blows Per Foot	Moisture Content (%)	Plastic Limit (%)	Liquid Limit (%)	Dry Unit Wt (Ib/cu.ft.)		20 Jnconfi Strengtl Calibrat	vs Per ned Co n (tsf) ed Har meter	40 mpres	60 sive 6
155				4" ASPHALT PAVEMENT FILL - SANDY CLAY, few gi brown, dark brown and dark L.O.I. = 5.0%	(gray		nics,			11	19 ,-				Q	3			
	Obstruction encountered @ END OF BORING Boring Location North Bound Nordman Roa 8.5' West of Curb, 23' North #3181 Nordman Road					riveway Cen	terline	to											
lote:	Tr	ne	strat	ification lines indicated here											il typ	1			
				While Drilling <u>None</u>	Drillin	g Started: 9/2 g Method: 3	.25" H	ISA			(9/26/: Office	e: Pl	lymo		Dra	ineer: wn By	: JDH	
- <u>+</u> - v\	valt	τι L	.evel	After Completion		: M. Dubni Boring ba		-				e De ther				App	roved	: M	_

Clier	nt:			City of Ann Arbor		PSI Project #: 3 Sheet: 1 of	81-85 1		Borii Num	ng Lo iber:	^{og} E	3-5				6		7
Proje				Construction Projects n Road, Packard to Shar	ron	Location: City of	Ann	Arbo	r, M	ichi	gan				Professi Indus	onal S tries, li		
Sample No./Type	Sample Location	Sample Recovery	Graphical Log	Description Surface Elevation:	n of M	aterial		Depth (ft)	Blows Per Foot	Moisture Content (%)	Plastic Limit (%)	Liquid Limit (%)	Dry Unit Wt (łb/cu.ft.)		N" Blow 20 Jnconfir Strength Calibrate Penetror 2	ed Co (tsf)	10 mpres d	60 sive 6
155				5" ASPHALT PAVEMENT SANDY CLAY (CL) - few g partings, mottled brown, m					17 7,8,9,9	15					8			
255				END OF BORING				 - 5 -	24 8,10,14	15					8		4.5+	
				Boring Location South Bound Nordman Ro 8' East of Curb, 17' South 6 #3224 Nordman Road		reway Centerline to												
				fication lines indicated he While Drilling <u>None</u>		e approximate. Ir g Started: 9/26/200		the tr Com						il typ		y be		
_				At Completion <u>None</u> After Completion	Driller	g Method: 3.25" H M. Dubnicki Dr Boring backfille	ill Rig			Hole	Office Dep ther	oth (f	t): 5	.5	-	n By: oved:	_	

Clier	nt:			City of Ann Arbor			81-85		Borir Num		^{og} E	3-6						5		
Proje		2 ord	:009 Imai	Construction Projects n Road, Packard to Sha	ron	Sheet: 1 Location: Ci	of ty of	1 f Ann	Arbo	r, Mi	ichi	gan			L	Profes	ssiona	al Ser s, Inc.	Vice	
Sample No./Type	Sample Location	Sample Recovery	Graphical Log	Descriptio Surface Elevation:		ateriat			Depth (ft)	Blows Per Foot	Moisture Content (%)	Plastic Limit (%)	Liquid Limit (%)	Dry Unit Wt (lb/cu.ft.)		2(Incon Streng) Ifined 1th (ts		· oress	60 ive
188				6.5" ASPHALT PAVEMEN SANDY CLAY (CL) - few g gray, moist SANDY CLAY (CL) - few g gray, moist, very stiff	gravel,					4,5,5,6	17			3	8			3.75		
255				SANDY CLAY (CL) - few g partings, mottled brown, y moist, hard END OF BORING				 - 5 •••	15	17					8			4.5+		
				Boring Location North Bound Nordman Ro 10.5' West of Curb, 39' No to #3299 Nordman Road		Driveway Cer	terlin	e												
																			a - aa -	
Note:	Th	le s	strati	fication lines indicated he	ere are	e approxima	te. I	n-situ,	the ti	rans	ition	bet	l wee	n so	il typ	es r	nay	be g	radu	al
				While Drilling <u>None</u>		g Started: 9/2				plete						1		er: 、		
				At Completion <u>None</u>		g Method: 3.	_			-			e: Pl			-		By: 、		-
•	~ * * *			After Completion	Driller	n M. Dubnic	ki D	rill Rig	CME-	75	Hole	e De	pth (ft): 5	.5	Ap	prov	ed:)	m	

П	Project Name:	Ann Arbor Geotechnical					Soil	Dorino	No	DA 1		
	Project Name:				t.		5011	Boring	, INO.	KA-I		
Р	roject Location	n: Ann Arbor, Michigan				Hjai						
	32 Project No.					C	Con	sulting Group	, LLC			
	atitude: N/A	Longitude: N/A SUBSURFACE PROFILE			SOIL SAMPLE DATA							
DEP	TH PRO-	GROUND SURFACE ELEVATION: N/A	DEI	PTH	SAMPLE	BLOWS/	STD. PEN. RESISTANCE	MOISTURE	DRY DENSITY	UNCONF. COMP. STR		
(ft)) FILE		(f	t)	TYPE-NO.	6-INCHES	(N)	(%)	(PCF)	(PSF)		
		Bituminous Concrete (9 inches)	0.8									
-			F	-								
		Hard Brown and Gray Silty Clay with trace				3						
		sand and gravel			S-1	4 6	10	18.2		8000*		
-			-	-								
			3.5									
-			Ī	-		4						
5			4	5	S-2	9 11	20	17.3		9000*		
-			-	-								
		Hard Brown Silty Clay with trace sand and gravel				5						
					S-3	6 9	15	19.4		9000*		
-			F	-								
-			-	-		5						
10			0.0 1	0	S-4	8 10	18	19.4		9000*		
		End of Boring @ 10ft										
-	-		-	-								
Ē			F	-								
<u>5</u> -			-	_								
- 10/19/												
NS.GD1	-		-	-								
00 20 20	5		1	5								
Tot Dri	Total Depth:10ftWaDrilling Date:October 3, 20121			Level Obsolution		pletion of d	rilling opera	ations				
Insj Coi Dri Dri	pector: ntractor: iller:	Strata Drilling, Inc. B. Sienkiewicz	No]	otes: Borir * Cal	ng perforn librated H	ned 9 feet s and Penetro	outh of Nor	th Curbline				
Soll / PAVEMENT BORING 120547A.GPJ 02_CONS.GDT 10/19/12 Tot DL 12 5.1 5.1 5.1 7.1 7.1 7.1 7.1 7.1 7.1 7.1 7	Drilling Method: Ex 2-1/4 inch inside diameter hollow-stem augers		Excavation Backfilling Procedure: Borehole backfilled with auger cuttings and capped with cold patch					old				
Figure No.						gure No. 58						

Project Name: Ann Arbor Geotechnical					The second second	Soil	Boring	No.	RA-2		
Proje	ect Loca	tion: Ann Arbor, Michigan					C				
G2 F	Project N	Io. 120547A				Cons	ulting Group,	LLC			
Latit	tude: N/	-									
		SUBSURFACE PROFILE	1	DEPTH SAMPLE BLOWS/ STD. PEN. MOISTURE DRY UNCONF.							
DEPTH (ft)	PRO- FILE	GROUND SURFACE ELEVATION: N/A	DEPTH (ft)	SAMPLE TYPE-NO.	BLOWS/ 6-INCHES	STD. PEN. RESISTANCE (N)	CONTENT (%)	DENSITY (PCF)	UNCONF. COMP. STR. (PSF)		
		Bituminous Concrete (6 inches) 0.5	-								
		Very Stiff to Hard Brown and Gray Silty		S-1	3 3 5		18.3		7000*		
		Clay with trace sand and gravel		S-2	4 7 12	19	17.6		9000*		
		6.0									
		Hard Brown Silty Clay with trace sand and			5 9 13	22	19.2		9000*		
		gravel		S-4	7 10 13	23	18.8		9000*		
		End of Boring @ 10ft									
15 Total I Drillin	Total Depth: 10ft			Level Obse		pletion of dr	illing opera	tions			
Inspector: Contractor: Strata Drilling, Inc. No.		Notes:	-	-	outh of Nort		10115				
Drillin 2-1/4	ng Metho 4 inch ir	od: iside diameter hollow-stem augers	Excavation Backfilling Procedure: Borehole backfilled with auger cuttings and capped with cold patch					old gure No. 59			
								2	,		

ſ	Proj	ect Name:	Ann Arbor Geotechnical			L.	The second second	Soil	Boring	No.	RA-3
	Proj	ect Location	: Ann Arbor, Michigan			A Start					
	G2 I	Project No.	120547A			14	C	2	ulting Group,	цс	
	Latit	tude: N/A	Longitude: N/A								
_			SUBSURFACE PROFILE					OIL SAM			LINICONE
_	DEPTH (ft)	PRO- FILE	GROUND SURFACE ELEVATION: N/A		DEPTH (ft)	SAMPLE TYPE-NO.	BLOWS/ 6-INCHES	STD. PEN. RESISTANCE (N)	MOISTURE CONTENT (%)	DRY DENSITY (PCF)	UNCONF. COMP. STR. (PSF)
		×××××	Bituminous Concrete (6 inches)	0.5	-						
	· -		Fill: Very Stiff Dark Brown Silty Clay with trace sand, gravel, and organic matter			S-1	3 4 5	9	18.7		6000*
-	5		Stiff Brown and Gray Silty Clay with trace	4.5	5	8-2	3 4 8	12	22.3		3500*
			sand and gravel	6.0							
-			Hard Brown Silty Clay with trace sand and gravel			<u>S-3</u>	6 11 13	24	17.4		9000*
-	10			10.0		S-4	6 9 15	24	18.3		9000*
SOIL / PAVEMENT BORING 120547A.GPJ G2_CONS.GDT 10/19/12	· -		End of Boring @ 10ft								
PJ G2	15				15						
47A.G	Drilling Date: October 3, 2012 Dr			Level Obse during and		pletion of dr	illing opera	tions			
BORING 1205	Inspector: Contractor: Strata Drilling, Inc. Notes Driller: B. Sienkiewicz Bou * C		-	ned 7 feet s	south of Nort						
/ PAVEMENT	2-1/4 inch inside diameter hollow-stem augers B			Excava Bore pate	ation Backt ehole backt h	filling Proc filled with	edure: auger cutting	gs and capp	ed with c	old	
SOIL									Fig	gure No. 60	

Proje	ect Name	e: Ann Arbor Geotechnical		E.		Soil	Boring	No.	RA-4
Proje	ect Locat	ion: Ann Arbor, Michigan		A S					
G2 H	Proiect N	o. 120547A				2			
	ude: N/A					Cons	sulting Group,	LL¢	
		SUBSURFACE PROFILE			S	OIL SAM			
DEPTH (ft)	PRO- FILE	GROUND SURFACE ELEVATION: N/A	DEPTH (ft)	SAMPLE TYPE-NO.	BLOWS/ 6-INCHES	STD. PEN. RESISTANCE (N)	MOISTURE CONTENT (%)	DRY DENSITY (PCF)	UNCONF. COMP. STR. (PSF)
	~~~~~	Bituminous Concrete (5-1/2 inches)	0.5						
		Fill: Dark Brown Silty Clay with trace sand, gravel, and organic matter	- 1.5	-					
			-	-	33				
		Very Stiff Brown and Gray Silty Clay with		S-1	4	7	25.5		5000*
		trace sand and gravel	-						
			4.0		4				
5			5	S-2	5 7	12	18.9		7000*
			-	-					
		Very Stiff to Hard Brown Silty Clay with trace sand and gravel	-	-	5 10				
				<u>S-3</u>	15	25	17.5		9000*
			-						
					7				
10			10.0 10	S-4	11 13	24	17.0		9000*
		End of Boring @ 10ft							
			-	-					
			-	-					
			_						
15			15						
				Level Obs during an		npletion of di	rilling opera	tions	
Contra	Contractor: Strata Drilling, Inc. Driller: B. Sienkiewicz		Notes Boi * C	ing perforr alibrated H	ned 10 feet land Peneti	t south of No cometer	rth Curbline	;	
Drillin 2-1/4	Drilling Method: Exca 2-1/4 inch inside diameter hollow-stem augers pa				filling Proo filled with	cedure: auger cutting	gs and cappe	ed with c	cold
	2-1/4 men histe elaneter honow-stem augers			-11				Fi	gure No. 61

SOIL / PAVEMENT BORING 120547A.GPJ G2_CONS.GDT 10/19/12

Project Name:	Ann Arbor Geotechnical

Soil Boring No. RA-5



	G2 Project No. 120547A Latitude: N/A Longitude: N/A				Consulting Group, LLC							
Luniu		SUBSURFACE PROFILE				S	OIL SAM	PLE DAT	Ϋ́Α			
DEPTH (ft)	PRO- FILE	GROUND SURFACE ELEVATION: N/A		DEPTH (ft)	SAMPLE TYPE-NO.	BLOWS/ 6-INCHES	STD. PEN. RESISTANCE (N)	MOISTURE CONTENT (%)	DRY DENSITY (PCF)	UNCONF. COMP. STR. (PSF)		
		Bituminous Concrete (6 inches)	0.5									
		Fill: Dark Brown Silty Clay with trace sand, gravel, and organic matter	2.0			3						
		Very Stiff to Hard Brown and Gray Silty Clay with trace sand and gravel	-		<u>S-1</u>	6 8 7 12	14	22.7		4500*		
5				5	S-2	15	27	16.7		9000*		
		Hard Brown Silty Clay with trace sand and gravel	5.5		<u>S-3</u>	6 12 16	28	18.0		9000*		
10			10.0	10	S-4	7 13 15	28	18.1		9000*		
		End of Boring @ 10ft										
			-									
2												
15				15								
Total De Drilling		10ft October 3, 2012		Water	Level Obso during and	ervation: l upon con	pletion of dr	rilling opera	tions	<u> </u>		
Inspecto Contract Driller:	r:	Strata Drilling, Inc. B. Sienkiewicz		Notes:	-	-	north of Sou					
Drilling Method: Exca			Excavation Backfilling Procedure: Borehole backfilled with auger cuttings and capped with cold patch					old ure No. 62				

Project Nan	ne: Ann Arbor Geotechnical				Soil	Boring	No.	RA-6		
Project Loca	ation: Ann Arbor, Michigan		A Star							
C2 Project 1	No. 120547A				2					
Latitude: N/					Cons	sulting Group,	, LLC			
	SUBSURFACE PROFILE		SOIL SAMPLE DATA							
DEPTH (ft) PRO- FILE	GROUND SURFACE ELEVATION: N/A	DEPTH (ft)	SAMPLE TYPE-NO.	BLOWS/ 6-INCHES	STD. PEN. RESISTANCE (N)	MOISTURE CONTENT (%)	DRY DENSITY (PCF)	UNCONF. COMP. STR. (PSF)		
	Bituminous Concrete (8 inches)	.7								
			S-1	2 5 8	13	22.0		6000*		
	Very Stiff to Hard Brown and Gray Silty Clay with trace sand and gravel		S-2	5 9 13	22	17.2		9000*		
	5					17.2				
	Hard Brown Silty Clay with trace sand and gravel		<u>S-3</u>	6 10 14	24	16.6		9000*		
10	10	0 10	S-4	6 9 14	23	15.5		9000*		
	End of Boring @ 10ft									
15		15								
Total Depth: Drilling Date: Inspector: Contractor: Driller:	10ft October 3, 2012 Strata Drilling, Inc. B. Sienkiewicz	Water Dry Notes:		d upon con	npletion of dr eet north of S ometer					
* Exc			ation Backt	filling Proc			ed with c	old gure No. 63		

SOIL / PAVEMENT BORING 120547A.GPJ G2_CONS.GDT 10/19/12

Project Name: Ann Arbor Geotechnical Soil Boring No. SP Project Location: Ann Arbor, Michigan	-1				
G2 Project No. 120547A Latitude: N/A Longitude: N/A Consulting Group, LLC					
SUBSURFACE PROFILE         SOIL SAMPLE DATA					
DEPTH PRO- CROUND SUDFACE ELEVATION: N/A DEPTH SAMPLE BLOWS/ STD. PEN. MOISTURE DRY UN	CONF. IP. STR.				
(n)  fill  (n)  (n)	PSF)				
Bituminous Concrete (6 inches) Fill: Bituminous Concrete Millings (4 0.8					
inches)					
Loose Brown Sand with trace silt and gravel S-1 4 S-1 4 8 1 1 1 1 1 1 1 1 1					
<u>5</u>	500*				
Hard Brown and Gray Silty Clay with trace					
sand and gravel 4 8 90	00*				
<u>S-3 12 20 17.1 90</u>	)00*				
10	)00*				
End of Boring @ 10ft					
15 15					
Total Depth:10ftWater Level Observation:Drilling Date:October 3, 2012Dry during and upon completion of drilling operations					
Inspector:       Contractor:       Strata Drilling, Inc.       Notes:         Driller:       B. Sienkiewicz       Boring performed 3-1/2 feet west of East Curbline         * Calibrated Hand Penetrometer					
Encounting Deal filling Dream down					
Drilling Method: 2-1/4 inch inside diameter hollow-stem augers Excavation Backfilling Procedure: Borehole backfilled with auger cuttings and capped with cold	Borehole backfilled with auger cuttings and capped with cold				
patch Figure No.	o. 100				

SOIL / PAVEMENT BORING 120547A.GPJ G2_CONS.GDT 10/19/12

ſ	Proj	ect Name:	Ann Arbor Geotechnical			ſ,		Soil	Boring	g No.	<b>SP-2</b>	
	Proj	ect Location	: Ann Arbor, Michigan			Æ.						
	G2 I	Project No.	120547A					2				
		tude: N/A	Longitude: N/A					Cons	sulting Group,	LL¢		
		, ,	SUBSURFACE PROFILE			SOIL SAMPLE DATA						
	DEPTH (ft)	PRO- FILE	GROUND SURFACE ELEVATION: N	//A	DEPTH (ft)	SAMPLE TYPE-NO.	BLOWS/ 6-INCHES	STD. PEN. RESISTANCE (N)	MOISTURE CONTENT (%)	DRY DENSITY (PCF)	UNCONF. COMP. STR. (PSF)	
			Bituminous Concrete (6-1/2 inches)	0.5	-							
						<u>S-1</u>	4 7 7 5	14	13.5		9000*	
	5				5	S-2	9 14	23	9.7		9000*	
			Hard Brown and Gray Silty Clay with trace sand and gravel				7	23				
ľ						S-3	11 16	27	16.7		9000*	
				10.0		S-4	6 10 13	23	16.6		9000*	
			End of Boring @ 10ft									
SOIL / PAVEMENT BORING 120547A.GPJ G2_CONS.GDT 10/19/12												
A.GPJ	Total I	Total Depth: 10ft			Level Obs							
T BORING 120547.	Drilling Date: Inspector: Contractor: Driller:		October 3, 2012 Strata Drilling, Inc. B. Sienkiewicz		Dry during and upon completion of drilling operations Notes: Boring performed 4-1/2 feet west of East Curbline * Calibrated Hand Penetrometer							
SOIL / PAVEMENT	Drilling Method: 2-1/4 inch inside diameter hollow-stem augers		Excava Bore pate		filling Proc filled with	edure: auger cutting	gs and capp		old re No. 101			

Pro	oject Name:	Ann Arbor Geotechnical			14	Soil	Boring	g No.	SP-3	
Pro	oject Location	a: Ann Arbor, Michigan		A Star				-		
G2	Project No.	120547A			C	2				
La	titude: N/A	Longitude: N/A		1		Cons	sulting Group	, LLÇ		
		SUBSURFACE PROFILE		SOIL SAMPLE DATA						
DEPTH (ft)	H PRO- FILE	GROUND SURFACE ELEVATION: N/A	DEPTH (ft)	SAMPLE TYPE-NO.	BLOWS/ 6-INCHES	STD. PEN. RESISTANCE (N)	MOISTURE CONTENT (%)	DRY DENSITY (PCF)	UNCONF. COMP. STR. (PSF)	
		Bituminous Concrete (7 inches)	.6							
				<u>S-1</u> S-2	3 4 5 4 8 10	9	16.4		<u>8500*</u> 9000*	
-	-	Hard Brown and Gray Silty Clay with trace sand and gravel		-		18	17.6		9000*	
- 10			0 10	<u>S-3</u> S-4	5 8 11 4 9 11	20	<u>19.3</u> 19.5		9000*	
	-	10 End of Boring @ 10ft					19.3		9000	
soll / PAVEMENT BORING 120547A.GPJ 62_CONS.GDT 10/19/12 Lot Duting Duting Duting Duting Duting Duting Duting Duting Duting Duting Duting Duting Duting Duting Duting Duting Duting Duting Duting Duting Duting Duting Duting Duting Duting Duting Duting Duting Duting Duting Duting Duting Duting Duting Duting Duting Duting Duting Duting Duting Duting Duting Duting Duting Duting Duting Duting Duting Duting Duting Duting Duting Duting Duting Duting Duting Duting Duting Duting Duting Duting Duting Duting Duting Duting Duting Duting Duting Duting Duting Duting Duting Duting Duting Duting Duting Duting Duting Duting Duting Duting Duting Duting Duting Duting Duting Duting Duting Duting Duting Duting Duting Duting Duting Duting Duting Duting Duting Duting Duting Duting Duting Duting Duting Duting Duting Duting Duting Duting Duting Duting Duting Duting Duting Duting Duting Duting Duting Duting Duting Duting Duting Duting Duting Duting Duting Duting Duting Duting Duting Duting Duting Duting Duting Duting Duting Duting Duting Duting Duting Duting Duting Duting Duting Duting Duting Duting Duting Duting Duting Duting Duting Duting Duting Duting Duting Duting Duting Duting Duting Duting Duting Duting Duting Duting Duting Duting Duting Duting Duting Duting Duting Duting Duting Duting Duting Duting Duting Duting Duting Duting Duting Duting Duting Duting Duting Duting Duting Duting Duting Duting Duting Duting Duting Duting Duting Duting Duting Duting Duting Duting Duting Duting Duting Duting Duting Duting Duting Duting Duting Duting Duting Duting Duting Duting Duting Duting Duting Duting Duting Duting Duting Duting Duting Duting Duting Duting Duting Duting Duting Duting Duting Duting Duting Duting Duting Duting Duting Duting Duting Duting Duting Duting Duting Duting Duting Duting Duting Duting Duting Duting Duting Duting Duting Duting Duting Duting Duting Duting Duting Duting Duting Duting Duting Duting Duting Duting Duting Duting Duting Duting Duting Duting Duting Duting Duting Duting Duting Duting Duting Duting Duting Duting Dutin	-		- 15	-						
Tota Drill Inspe	Total Depth: 10ft Drilling Date: October 3, 2012 Inspector:		Water Dry Notes	-	ervation: d upon con	npletion of d	rilling opera	tions	_	
Drill		Strata Drilling, Inc. B. Sienkiewicz	Bor * C	ing perforn alibrated H	ned 3 feet land Peneti	west of East o	Curbline			
Drill 2-1	Drilling Method: Ex 2-1/4 inch inside diameter hollow-stem augers			Excavation Backfilling Procedure: Borehole backfilled with auger cuttings and capped with cold patch Figure No. 102						

ſ	Proj	Project Name: Ann Arbor Geotechnical						The second second	Soil	Boring	g No.	SP-4
	Proj	ect Location	n: Ann Arbo	or, Michigan			A Star					
	G2 I	Project No.	120547A					C	2			
	Lati	tude: N/A		Longitude: N/A						sulting Group,		
		1	SUBSU	RFACE PROFILE					OIL SAM			LINCONT
	DEPTH (ft)	PRO- FILE		SURFACE ELEVATION: N	/A	DEPTH (ft)	SAMPLE TYPE-NO.	BLOWS/ 6-INCHES	STD. PEN. RESISTANCE (N)	MOISTURE CONTENT (%)	DRY DENSITY (PCF)	UNCONF. COMP. STR. (PSF)
			Bitum	inous Concrete (5 inches)	0.4							
							S-1	3 4 5	9	15.0		6000*
	5		Verv Stiff	to Hard Brown and Gray Silty			S-2	6 8 13	21	17.4		9000*
-			Clay	with trace sand and gravel			S-3	7 10 14	24	18.1		9000*
					10.0		S-4	6 9 14	23	18.5		9000*
			I	End of Boring @ 10ft								
SOIL / PAVEMENT BORING 120547A.GPJ G2_CONS.GDT 10/19/12	 											
GPJ G	15 Total	Denth:	100			15 Water	Level Obs	ervation	1	1	1	1
0547A.	Drillir						pletion of d	rilling opera	tions			
F BORING 12	Contra Driller	actor:	Strata Drilli B. Sienkiew	ng, Inc. vicz		Notes: Bori * Ca		ned 3 feet v and Penetr	west of East ( cometer	Curbline		
SOIL / PAVEMENT	Drilling Method: Exa 2-1/4 inch inside diameter hollow-stem augers I			Excava Bore pate		filling Proc filled with	edure: auger cutting	gs and capp		old re No. 103		

Project Name: Ann Arbor Geotechnica	Project Name:	Ann Arbor Geotechnical
-------------------------------------	---------------	------------------------

## Soil Boring No. SP-5

Grann II.C

G2 Project No. 120547A



	SUBSURFACE PROFILE		SOIL SAMPLE DATA					
DEPTH PRO- (ft) FILE	GROUND SURFACE ELEVATION: N/A	DEPTH (ft)	SAMPLE TYPE-NO.	BLOWS/ 6-INCHES	STD. PEN. RESISTANCE (N)	MOISTURE CONTENT (%)	DRY DENSITY (PCF)	UNCONF. COMP. STI (PSF)
	Bituminous Concrete (6 inches)	.5			(14)	(70)	(rcr)	(131)
	Fill: Stiff Dark Brown Silty Clay with trace sand, gravel, and organic matter	.0		2 2				
-	Stiff Brown and Gray Silty Clay with trace sand and gravel		<u>S-1</u>	2 4	6	27.3		2500*
5	4	. <u>.</u> 5	S-2	3 5 8	13	27.4		7000*
-								
	Hard Brown and Gray Silty Clay with trace sand and gravel		S-3	5 7 11	18	17.1		9000*
	10		S-4	6 8 12	20	19.1		9000*
	End of Boring @ 10ft							
-								
15 Total Depth: Drilling Date:	10ft October 3, 2012	Uter Dry	Level Obs during and	ervation: d upon con	npletion of dr	illing opera	 tions	
Inspector: Contractor: Driller:	Strata Drilling, Inc. B. Sienkiewicz	Notes: Bor * Ca	ing perform alibrated H	ned 7 feet e land Penetr	east of West (	Curbline		
	Iler:       B. Sienkiewicz       Boring performed 7 feet east of West Curbline         * Calibrated Hand Penetrometer         Iling Method:       Excavation Backfilling Procedure:         -1/4 inch inside diameter hollow-stem augers       Boring performed 7 feet east of West Curbline							

ſ	Proje	ect Name:	Ann Arbor Geotechnical		1		Soil	Boring	g No.	SP-6
	Proje	ect Location	n: Ann Arbor, Michigan		A Star					
		Project No.			14	C	<b>2</b> _{con}	sulting Group	LLC	
╞	Latit	tude: N/A	Longitude: N/A							
ŀ	DEPTH	PRO-	SUBSURFACE PROFILE	DEDT	H SAMPLE		OIL SAM	MOISTURE	DRY	UNCONF. COMP. STR.
	(ft)	FILE	GROUND SURFACE ELEVATION: N/A	DEPTI (ft)	TYPE-NO.	BLOWS/ 6-INCHES	RESISTANCE (N)	CONTENT (%)	DENSITY (PCF)	COMP. STR. (PSF)
			Bituminous Concrete (7 inches) Very Stiff to Hard Brown and Gray Silty Clay with trace sand and gravel	<u>.6</u> - - - - - -	S-1 S-2 S-3	2 4 5 10 14	9 21 24	24.4 16.6 17.4		 9000* 
-	10		10	.0 10	S-4	7 11 14	25	17.6		9000*
G2_CONS.GDT 10/19/12		-	End of Boring @ 10ft		-					
SOIL / PAVEMENT BORING 120547A.GPJ G2_CONS.GDT 10/19/12	Total I Drillin Inspec Contra Driller	ng Date: etor: actor:	10ft October 3, 2012 Strata Drilling, Inc. B. Sienkiewicz	Dr Note Bo * (	s: pring perforr Calibrated H	d upon con ned 7 feet o land Peneti	npletion of d east of West ometer		tions	
SOIL / PAVEME	Drillin 2-1/4	ng Method: 4 inch inside	e diameter hollow-stem augers	Bo	vation Back orehole back tch	filling Proof filled with	cedure: auger cuttin	gs and capp		old ire No. 105

Project Name:	Ann Arbor Geotechnical
---------------	------------------------

G2 Project No. 120547A

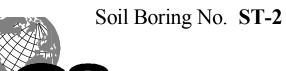


Consulting Group, LLC

Latitude: N/A	Longitude: N/A		Consulting Group, LLC			0	
	SUBSURFACE PROFILE			SO	IL SAMPL	E DATA	
DEPTH (ft) PRO- FILE	GROUND SURFACE ELEVATION: N/A	DEPTH (ft)	SAMPLE TYPE/NO.	DCP BLOWS/ 1.75-INCHES	MOISTURE CONTENT (%)	DRY DENSITY (PCF)	UNCOF. COMP. ST. (PSF)
	Bituminous Concrete (4 inches)       0         Fill: Brown Sand and Gravel with trace silt       0         (Natural Aggregate Base, 4 inches)       0	<u>.3</u> .7	AS-1 AS-2	4	10.2		1000*
	Fill: Medium Dark Gray Sandy Clay with trace gravel	.0		4			
	Very Stiff Brown and Gray Silty Clay with trace sand and gravel			11			
5	End of Boring @ 5ft	.0 5	AS-3	9	18.0		5000*
15 Total Depth: Drilling Date: Inspector: Contractor: Driller: Drilling Method: 4-inch diameter diameter hand a	5ft September 21, 2012 G2 Consulting Group, LLC J. Hayball, P.E.	Dry Notes:		d upon comple			15
Drilling Method: 4-inch diameter diameter hand a	diamond tipped core barrel; 3-inch auger	Boring performed 17 feet north of South Sidewalk * Calibrated Hand Penetrometer Excavation Backfilling Procedure: Borehole backfilled with auger cuttings and capped with cold patch				with cold Figure No. 106	

Project Name: Ann Arbor Geotechnical
--------------------------------------

G2 Project No. 120547A



Consulting Group, LLC

Lati	tude: N/A	Longitude: N/A			-		Consult	ing Group, LL	
		SUBSURFACE PROFILE				SO	IL SAMPL		
DEPTH (ft)	PRO- FILE	GROUND SURFACE ELEVATION: N/A		DEPTH (ft)	SAMPLE TYPE/NO.	DCP BLOWS/ 1.75-INCHES	MOISTURE CONTENT (%)	DRY DENSITY (PCF)	UNCOF. COMP. ST. (PSF)
	×××××	Bituminous Concrete (4 inches)	0.3	-	AS-1				
		Fill: Brown Sand and Gravel with trace silt (Natural Aggregate Base, 7 inches)	0.9		AS-2	5	21.4		1500*
		Fill: Medium Dark Gray Sandy Clay with				4			
		trace gravel				4			
		Very Stiff Brown and Gray Silty Clay with	3.5			8			
5		trace sand and gravel	5.0	5	AS-3	10	18.7		4500*
		End of Boring @ 5ft	5.0	5	A3-3	10	10.7		4500*
	-								
	-								
10	-			10					
	-								
	-								
21/61/0									
 פיפח	-								
15				15					
Total Drillin	Depth: ng Date: ctor:	5ft September 21, 2012			Level Obs during and	ervation: d upon comple	etion of drill	ing operation	ns
15 Total Drillin Drillin Drillin 4-in dian	actor:	G2 Consulting Group, LLC J. Hayball, P.E.		Notes: Bor * Ca	ing perform	ned 7 feet nor land Penetrom	th of South S teter	Sidewalk	
Drillin 4-in diar	ng Method: ch diamete neter hand	r diamond tipped core barrel; 3-inch		Excava Bor pate	ehole back	filling Proced filled with aug	ure: ger cuttings a	and capped	with cold
>A<									Figure No. 107

# ATTACHMENTS

### CITY OF ANN ARBOR PREVAILING WAGE DECLARATION OF COMPLIANCE

The "wage and employment requirements" of Section 1:320 of Chapter 14 of Title I of the Ann Arbor City Code mandates that the city not enter any contract, understanding or other arrangement for a public improvement for or on behalf of the city unless the contract provides that all craftsmen, mechanics and laborers employed directly on the site in connection with said improvements, including said employees of subcontractors, shall receive the prevailing wage for the corresponding classes of craftsmen, mechanics and laborers, as determined by statistics for the Ann Arbor City Code are silent as to definitions of terms required in determining contract compliance with regard to prevailing wages, the definitions provided in the Davis-Bacon Act as amended (40 U.S.C. 278-a to 276-a-7) for the terms shall be used. Further, to the extent that any employees of the contractor providing services under this contract are not part of the class of craftsmen, mechanics and laborers who receive a prevailing wage in conformance with section 1:320 of Chapter 14 of Title I of the Code of the City of Ann Arbor, employees shall be paid a prescribed minimum level of compensation (i.e. Living Wage) for the time those employees perform work on the contract in conformance with section 1:815 of Chapter 23 of Title I of the Code of the City of Ann Arbor.

At the request of the city, any contractor or subcontractor shall provide satisfactory proof of compliance with this provision.

The Contractor agrees:

- (a) To pay each of its employees whose wage level is required to comply with federal, state or local prevailing wage law, for work covered or funded by this contract with the City,
- (b) To require each subcontractor performing work covered or funded by this contract with the City to pay each of its employees the applicable prescribed wage level under the conditions stated in subsection (a) or (b) above.
- (c) To provide to the City payroll records or other documentation within ten (10) business days from the receipt of a request by the City.
- (d) To permit access to work sites to City representatives for the purposes of monitoring compliance, and investigating complaints or non-compliance.

The undersigned states that he/she has the requisite authority to act on behalf of his/her employer in these matters and has offered to provide the services in accordance with the terms of the wage and employment provisions of the Chapter 14 of the Ann Arbor City Code. The undersigned certifies that he/she has read and is familiar with the terms of Section 1:320 of Chapter 14 of the Ann Arbor City Code and by executing this Declaration of Compliance obligates his/her employer and any subcontractor employed by it to perform work on the contract to the wage and employment requirements stated herein. The undersigned further acknowledges and agrees that if it is found to be in violation of the wage and employment requirements of Section 1:320 of the Chapter 14 of the Ann Arbor City Code it shall has be deemed a material breach of the terms of the contract and grounds for termination of same by the City.

Company Name		

Signature of Authorized Representative Date

Print Name and Title

Address, City, State, Zip

Phone/Email address

Questions about this form? Contact Procurement Office City of Ann Arbor Phone: 734/794-6500

9/25/15 Rev 0

#### CITY OF ANN ARBOR LIVING WAGE ORDINANCE DECLARATION OF COMPLIANCE

The Ann Arbor Living Wage Ordinance (Section 1:811-1:821 of Chapter 23 of Title I of the Code) requires that an employer who is (a) a contractor providing services to or for the City for a value greater than \$10,000 for any twelvemonth contract term, or (b) a recipient of federal, state, or local grant funding administered by the City for a value greater than \$10,000, or (c) a recipient of financial assistance awarded by the City for a value greater than \$10,000, shall pay its employees a prescribed minimum level of compensation (i.e., Living Wage) for the time those employees perform work on the contract or in connection with the grant or financial assistance. The Living Wage must be paid to these employees for the length of the contract/program.

Companies employing fewer than 5 persons and non-profits employing fewer than 10 persons are exempt from compliance with the Living Wage Ordinance. If this exemption applies to your company/non-profit agency please check here [] No. of employees _____

The Contractor or Grantee agrees:

(a) To pay each of its employees whose wage level is not required to comply with federal, state or local prevailing wage law, for work covered or funded by a contract with or grant from the City, no less than the Living Wage. The current Living Wage is defined as \$12.81/hour for those employers that provide employee health care (as defined in the Ordinance at Section 1:815 Sec. 1 (a)), or no less than \$14.30/hour for those employers that do not provide health care. The Contractor or Grantor understands that the Living Wage is adjusted and established annually on April 30 in accordance with the Ordinance and covered employers shall be required to pay the adjusted amount thereafter to be in compliance (Section 1:815(3).

Check the applicable box below which applies to your workforce

- [] Employees who are assigned to any covered City contract/grant will be paid at or above the applicable living wage without health benefits
- [] Employees who are assigned to any covered City contract/grant will be paid at or above the applicable living wage with health benefits
- (b) To post a notice approved by the City regarding the applicability of the Living Wage Ordinance in every work place or other location in which employees or other persons contracting for employment are working.
- (c) To provide to the City payroll records or other documentation within ten (10) business days from the receipt of a request by the City.
- (d) To permit access to work sites to City representatives for the purposes of monitoring compliance, and investigating complaints or non-compliance.
- (e) To take no action that would reduce the compensation, wages, fringe benefits, or leave available to any employee covered by the Living Wage Ordinance or any person contracted for employment and covered by the Living Wage Ordinance in order to pay the living wage required by the Living Wage Ordinance.

The undersigned states that he/she has the requisite authority to act on behalf of his/her employer in these matters and has offered to provide the services or agrees to accept financial assistance in accordance with the terms of the Living Wage Ordinance. The undersigned certifies that he/she has read and is familiar with the terms of the Living Wage Ordinance, obligates the Employer/Grantee to those terms and acknowledges that if his/her employer is found to be in violation of Ordinance it may be subject to civil penalties and termination of the awarded contract or grant of financial assistance.

Company Name	
Signature of Authorized Representative	Date
Print Name and Title	

Address, City, State, Zip

Phone/Email address

Questions about this form? Contact Procurement Office City of Ann Arbor Phone: 734/794-6500

Revised 04/015/2015 Rev. 1

## CITY OF ANN ARBOR LIVING WAGE ORDINANCE

### RATE EFFECTIVE APRIL 30, 2015 - ENDING APRIL 29, 2016



If the employer provides health care benefits*

**\$14.30** per hour

If the employer does **NOT** provide health care benefits*

Employers providing services to or for the City of Ann Arbor or recipients of grants or financial assistance from the City of Ann Arbor for a value of more than \$10,000 in a twelve-month period of time must pay those employees performing work on a City of Ann Arbor contract or grant, the above living wage.

## ENFORCEMENT

The City of Ann Arbor may recover back wages either administratively or through court action for the employees that have been underpaid in violation of the law. Persons denied payment of the living wage have the right to bring a civil action for damages in addition to any action taken by the City.

Violation of this Ordinance is punishable by fines of not more than \$500/violation plus costs, with each day being considered a separate violation. Additionally, the City of Ann Arbor has the right to modify, terminate, cancel or suspend a contract in the event of a violation of the Ordinance.

* Health Care benefits include those paid for by the employer or making an employer contribution toward the purchase of health care. The employee contribution must not exceed \$.50 an hour for an average work week; and the employer cost or contribution must equal no less than \$1/hr for the average work week.

The Law Requires Employers to Display This Poster Where Employees Can Readily See It.

For Additional Information or to File a Complaint Contact Mark Berryman at 734/794-6500 or mberryman@a2gov.org

Revised 2/19/2015 Rev.0

### CITY OF ANN ARBOR DECLARATION OF COMPLIANCE

#### Non-Discrimination Ordinance

The "non discrimination by city contractors" provision of the City of Ann Arbor Non-Discrimination Ordinance (Ann Arbor City Code Chapter 112, Section 9:158) requires all contractors proposing to do business with the City to treat employees in a manner which provides equal employment opportunity and does not discriminate against any of their employees, any City employee working with them, or any applicant for employment on the basis of actual or perceived age, arrest record, color, disability, educational association, familial status, family responsibilities, gender expression, gender identity, genetic information, height, HIV status, marital status, national origin, political beliefs, race, religion, sex, sexual orientation, source of income, veteran status, victim of domestic violence or stalking, or weight. It also requires that the contractors include a similar provision in all subcontracts that they execute for City work or programs.

In addition the City Non-Discrimination Ordinance requires that all contractors proposing to do business with the City of Ann Arbor must satisfy the contract compliance administrative policy adopted by the City Administrator. A copy of that policy may be obtained from the Purchasing Manager

The Contractor agrees:

- (a) To comply with the terms of the City of Ann Arbor's Non-Discrimination Ordinance and contract compliance administrative policy, including but not limited to an acceptable affirmative action program if applicable.
- (b) To post the City of Ann Arbor's Non-Discrimination Ordinance Notice in every work place or other location in which employees or other persons are contracted to provide services under a contract with the City.
- (c) To provide documentation within the specified time frame in connection with any workforce verification, compliance review or complaint investigation.
- (d) To permit access to employees and work sites to City representatives for the purposes of monitoring compliance, or investigating complaints of non-compliance.

The undersigned states that he/she has the requisite authority to act on behalf of his/her employer in these matters and has offered to provide the services in accordance with the terms of the Ann Arbor Non-Discrimination Ordinance. The undersigned certifies that he/she has read and is familiar with the terms of the Non-Discrimination Ordinance, obligates the Contractor to those terms and acknowledges that if his/her employer is found to be in violation of Ordinance it may be subject to civil penalties and termination of the awarded contract.

Company Name	
Signature of Authorized Representative	Date
Print Name and Title	
Address, City, State, Zip	
Phone/Email address	_
Questions about the Notice	or the City Administrative

Ruestions about the Notice or the City Administrative Policy, Please contact: Procurement Office of the City of Ann Arbor (734) 794-6500

### **CITY OF ANN ARBOR NON-DISCRIMINATION ORDINANCE**

### Relevant provisions of Chapter 112, Nondiscrimination, of the Ann Arbor City Code are included below. You can review the entire ordinance at www. a2gov.org/departments/city-clerk

<u>Intent</u>: It is the intent of the city that no individual be denied equal protection of the laws; nor shall any individual be denied the enjoyment of his or her civil or political rights or be discriminated against because of actual or perceived age, arrest record, color, disability, educational association, familial status, family responsibilities, gender expression, gender identity, genetic information, height, HIV status, marital status, national origin, political beliefs, race, religion, sex, sexual orientation, source of income, veteran status, victim of domestic violence or stalking, or weight.

<u>Discriminatory Employment Practices</u>: No person shall discriminate in the hire, employment, compensation, work classifications, conditions or terms, promotion or demotion, or termination of employment of any individual. No person shall discriminate in limiting membership, conditions of membership or termination of membership in any labor union or apprenticeship program.

<u>Discriminatory Effects</u>: No person shall adopt, enforce or employ any policy or requirement which has the effect of creating unequal opportunities according to actual or perceived age, arrest record, color, disability, educational association, familial status, family responsibilities, gender expression, gender identity, genetic information, height, HIV status, marital status, national origin, political beliefs, race, religion, sex, sexual orientation, source of income, veteran status, victim of domestic violence or stalking, or weight for an individual to obtain housing, employment or public accommodation, except for a bona fide business necessity. Such a necessity does not arise due to a mere inconvenience or because of suspected objection to such a person by neighbors, customers or other persons.

<u>Nondiscrimination by City Contractors:</u> All contractors proposing to do business with the City of Ann Arbor shall satisfy the contract compliance administrative policy adopted by the City Administrator in accordance with the guidelines of this section. All city contractors shall ensure that applicants are employed and that employees are treated during employment in a manner which provides equal employment opportunity and tends to eliminate inequality based upon any classification protected by this chapter. All contractors shall agree not to discriminate against an employee or applicant for employment with respect to hire, tenure, terms, conditions, or privileges of employment, or a matter directly or indirectly related to employment, because of any applicable protected classification. All contractors shall be required to post a copy of Ann Arbor's Non-Discrimination Ordinance at all work locations where its employees provide services under a contract with the city.

<u>Complaint Procedure:</u> If any individual has a grievance alleging a violation of this chapter, he/she has 180 calendar days from the date of the individual's knowledge of the allegedly discriminatory action or 180 calendar days from the date when the individual should have known of the alleged discriminatory action to file a complaint with the city's Human Rights Commission. If an individual fails to file a complaint alleging a violation of this chapter within the specified time frame, the complaint will not be considered by the Human Rights Commission. The complaint should be made in writing to the Human Rights Commission. The complaint may be filed in person with the City Clerk, by e-mail at <u>aahumanrightscommission@gmail.com</u>, or by mail (Ann Arbor Human Rights Commission, PO Box 8647, Ann Arbor, MI 48107). The complaint must contain information about the alleged discrimination, such as name, address, phone number of the complainant and location, date and description of the alleged violation of this chapter.

<u>Private Actions For Damages or Injunctive Relief</u>: To the extent allowed by law, an individual who is the victim of discriminatory action in violation of this chapter may bring a civil action for appropriate injunctive relief or damages or both against the person(s) who acted in violation of this chapter

THIS IS AN OFFICIAL GOVERNMENT NOTICE AND MUST BE DISPLAYED WHERE EMPLOYEES CAN READILY SEE IT.

2015 Rev. 0