## **ADDENDUM No. 1**

### RFP No. 18-26

# **WWTP Area Odor Study**

Due: July 24, 2018 by 2:00 p.m. (local time)

The following changes, additions, and/or deletions shall be made to the Request for Proposal for WWTP Area Odor Study, RFP No. 18-26, on which proposals will be received on/or before the date and time listed above.

The information contained herein shall take precedence over the original documents and all previous addenda (if any), and is appended thereto. **This Addendum includes fifty (50) pages.** 

The Proposer is to acknowledge receipt of this Addendum No. 1, including all attachments in its Proposal by so indicating in the proposal that the addendum has been received. Proposals submitted without acknowledgement of receipt of this addendum may be considered non-conforming.

The following forms provided within the RFP Document must be included in submitted proposal:

- Attachment B Non-Discrimination Declaration of Compliance
- Attachment C Living Wage Declaration of Compliance
- Attachment D Vendor Conflict of Interest Disclosure Form

<u>Proposals that fail to provide these completed forms listed above upon proposal opening will be rejected as non-responsive and will not be considered for award.</u>

#### I. QUESTIONS AND ANSWERS

The following Questions have been received by the City. Responses are being provided in accordance with the terms of the RFP. Respondents are directed to take note in its review of the documents of the following questions and City responses as they affect work or details in other areas not specifically referenced here.

- **1.** The City indicated during the Pre-Proposal meeting that four separate seasons of sampling are required. Please confirm.
  - RESPONSE: The City is requiring that odor monitoring/sampling be conducted over a one-year period to address representative conditions for each of the four seasons.
- **2.** Please indicate the tasks the City will perform and those that the City included in the Consultant's Work Plan related to stakeholder involvement.
  - RESPONSE: Ann Arbor will provide Consultant access to WWTP facilities and schedule meetings with stakeholders to present and discuss project findings. The Consultant shall be responsible to perform the tasks as outlined in the RFP.

**3.** Can the city provide a process flow diagram for the entire wastewater treatment system which shows all steps in the process before bids are due?

RESPONSE: We do not have a comprehensive plant process flow diagram. A generalized figure of the plant processes is attached in addition to a plant aerial drawing.

**4.** Can the city provide the 2006 Plant-wide Odor Study for the Ann Arbor Wastewater Treatment Plant before bids are due?

RESPONSE: The intent of RFP# 18-26 is not to replicate the 2006 Plant-wide Odor Study which focused solely on the WWTP property, but to assess the potential sources of offsite nuisance odors. A \$50M renovation of the Solids Handling Building (Residuals) was completed in 2010 after the 2006 report. The Residuals project included installation of an ammonia scrubber and GAC system as observed during the WWTP walk through. The Residuals project also included installation of a passive GAC contactor to treat off gas from City interceptors at the intersection of the WWTP access road and Old Dixboro Rd. A copy of the 2006 Plant-Wide Odor Study Report table of contents is attached for your reference.

**5.** What type of "gas detection equipment" is currently used by WWTP staff when investigating off-site odor complaints?

RESPONSE: the primary device staff use is an Industrial Scientific, Ventis MX-4 gas meter. Staff occasionally investigate odor complaints using an OdaLog Type L2 Logger 0-200 ppm H2S.

6. How will "Existing Related Documents and Information" that is currently maintained by the WWTP be made available for review by the successful bidder? That is, will data and information listed on pages 13 and 14 of the RFP be posted on line for electronic viewing, or will these files need to be reviewed in hard-copy format at the WWTP, and then copied by successful bidder.

RESPONSE: Most of the referenced documents will be available electronically although some may only be available as paper documents. Paper documents may be taken offsite and copied by the successful bidder.

**7.** Will all WWTP operational and performance data be provided to the successful bidder in electronic (excel or database) format?

RESPONSE: Available, requested operational and performance data will be provided to the successful bidder in electronic format.

**8.** Does the WWTP maintain performance records of system modifications implemented from 2010 to 2017 related to odor reductions? That is, are there any general overall odor testing results or individual influent/effluent concentrations for installed off-gas treatment units?

RESPONSE: No regular testing of the ammonia scrubber and vapor phase GAC contactors has been performed since their installation in 2010. Carbon is changed periodically based on headloss and breakthrough. Carbon was changed out in August 2015. A process flow diagram for the Solids Handling Buildings odor control system is attached.

**9.** What is the total rate of air draw for odor control system within Solids Handling Building and for other covered unit operations?

RESPONSE: 4,400 CFM. Plant locations where air is collected for treatment using the ammonia scrubber / GAC system include: (1) two blend tanks, (2) gravity thickener tank, (3) four sludge holding tanks, (5) centrifuges, (6) screw conveyors, (7) sludge cake hoppers, and (8) truck loading area. Odor control system information from the system manufacturers O&M is attached.

**10.** Can the City provide copies of the past nuisance odor complaints from the surrounding communities prior to response to the RFP?

RESPONSE: Annual summaries of odor complaints from 2015 – 2018 are attached along with an example completed form for a June 25, 2018 complaint.

**11.** Are the locations and readings of the (recent) gas detection equipment (installations) available prior to response to the RFP?

RESPONSE: Locations where WWTP staff have investigated odor complaints have not been mapped. However, locations along Arborview Blvd where odor complaints have been registered are plotted on the attached map.

- 12. Is traffic control needed to investigate any of the specific areas identified that may be causing the odors? If yes, will it be provided by the City or should it be included in the proposal? RESPONSE: The successful bidder will be solely responsible to provide traffic control measures required by law to provide safe access for field activities, if needed.
- 13. Can the study, plans and specs be made available from the Scio Township oxygen injection system program proposed to be implemented (constructed) in August 2018?

  RESPONSE: A brief description of the history of odor issues with the Liberty Force Main was prepared by OHM, Scio Townships Engineer, and is attached. Also attached is a brief description of the oxygen injection system prepared by OHM.
- **14.** Can the City provide a list of processes that are currently odor controlled to date and their working status?

RESPONSE: See response to question #9 above. Both the ammonia scrubber and GAC contactors are fully operation and in service at all times.

- **15.** Page 7. First sentence. Should the word "only" be deleted? Are the forms to be included in the technical proposal only or both the technical and fee proposals?
  - RESPONSE: The RFP language is correct. Attachments B, C, and D must be included with the Technical Proposal. If these Attachments are not provided with the Technical Proposal, the proposal will be considered non-responsive.
- **16.** Page 11. In section 2. Objective in the third sentence starting with "The objective of this study...." What is the "......future potential study/......" for? Isn't the purpose of this study to define the plant's odor sources and recommend mitigation measures, that would presumably be carried into design?

RESPONSE: If follow-up work is needed prior to design of odor control mitigation equipment a future potential study phase may be needed. The purpose of the RFP# 18-26 study is to identify / quantify potential of offsite nuisance odor sources for the subject areas. The WWTP may not be the singular source of odors which is why the study is to also look at potential sources of odors outside the plant fence.

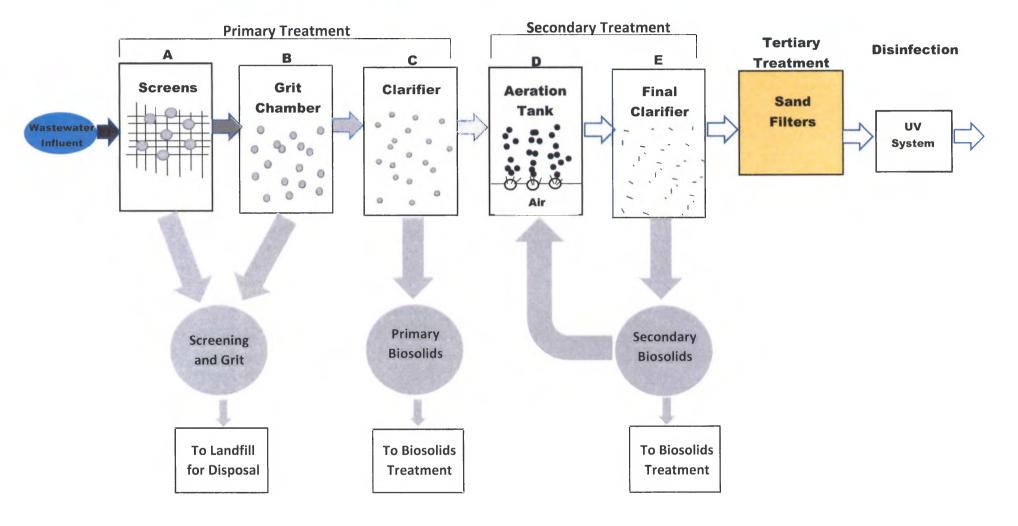
**17.** Will City of Ann Arbor staff be responsible for identifying all stakeholders, including concerned citizens?

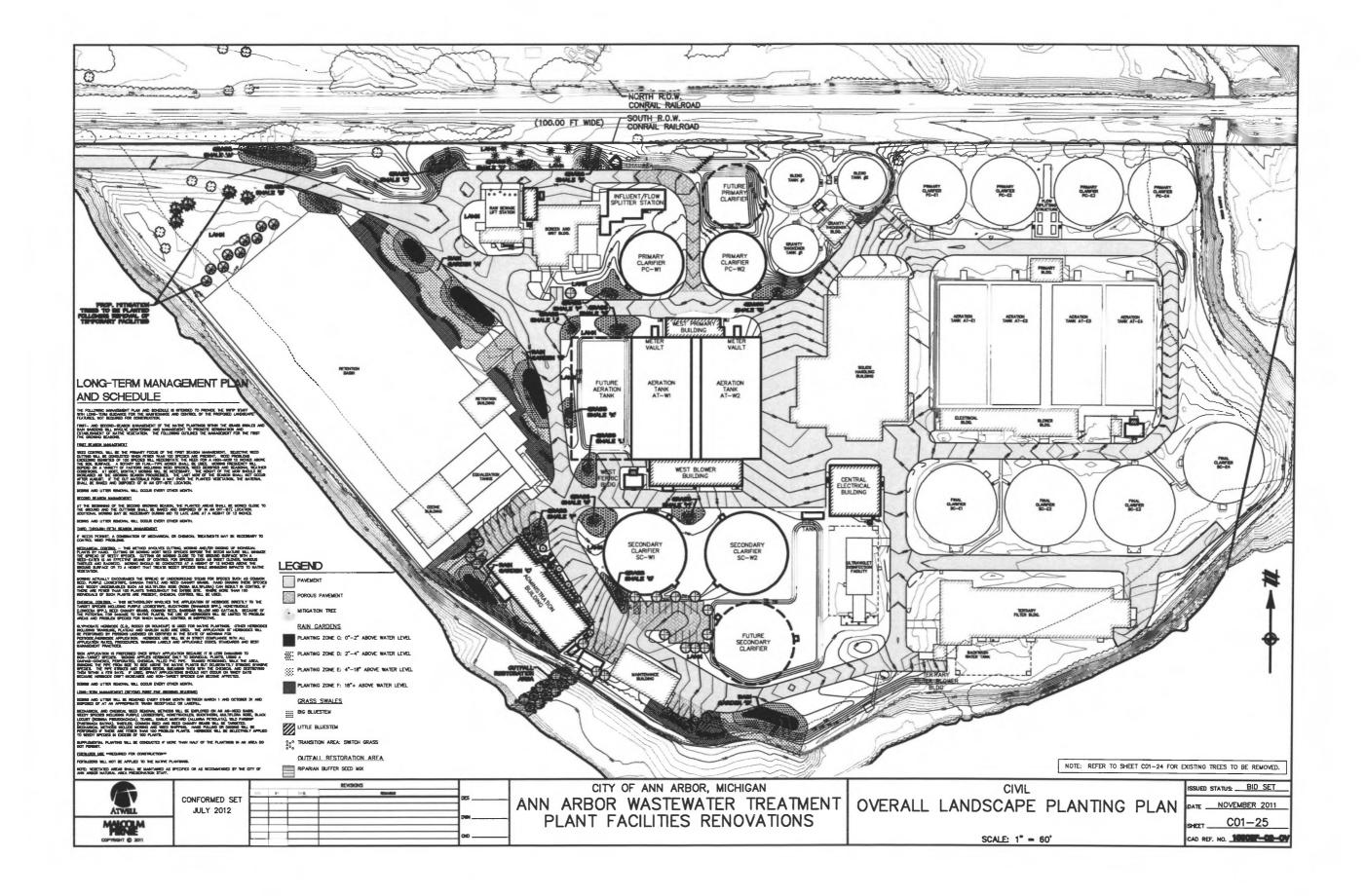
RESPONSE: Yes. The WWTP has been meeting semi-annually for years with the Towsley Farms Subdivision stakeholders group. The group also includes representatives from Ann Arbor Township, St. Joe Hospital and Washtenaw Community College. The WWTP will continue to be the point of contact with this group during the Odor Study period.

Offerors are responsible for any conclusions that they may draw from the information contained in the Addendum.

# Question # 3 Supporting Information

# **Plant Treatment Processes**





# Question # 4 Supporting Information

City of Ann Arbor, Michigan Wastewater Treatment Plant

Residuals Handling Improvements Project

# Draft Plant-wide Odor Study for the Ann Arbor Wastewater Treatment Plant

June 2006



1.0	INT	RODUCT	FION	1-1
2.0			ATION OF POTENTIAL SOURCES OF ODOROUS OS AND CONCENTRATIONS	2-1
	001			
	2.1	Genera	al	2-1
	2.2	Odor (	Complaints	2-1
	2.3		ng Odor Control Units	
	2.4		fication of Odor Sources	
	2.5	Field S	Sampling Techniques	2-3
		2.5.1	Odor Testing	
		2.5.2	Time of Day for Sampling	2-4
		2.5.3	Weather During Sampling	2-5
		2.5.4	Field (Drager) and Laboratory Analyses	
		2.5.5	Summary of Location, Number and Sample Types	2-5
	2.6	Discus	ssion of Findings	2-5
		2.6.1	Manhole at Plant Entrance on Dixboro Road	2-6
			2.6.1.1 Field Sensory Observations	2-6
			2.6.1.2 Laboratory Analysis	
			2.6.1.3 Odor Potential	2-6
		2.6.2	Overflow Structure at Plant Entrance Bridge	2-7
			2.6.2.1 Field Sensory Observations	2-7
			2.6.2.2 Laboratory Analysis	2-7
			2.6.2.3 Odor Potential	2-7
		2.6.3	Influent Screw Pumps - Headspace	2-7
			2.6.3.1 Field Sensory Observations	2-7
			2.6.3.2 Laboratory Analysis	2-8
			2.6.3.3 Odor Potential	2-8
		2.6.4	Screen and Grit Building	2-8
			2.6.4.1 Field Sensory Observations	2-8
			2.6.4.2 Laboratory Analysis	2-8
			2.6.4.3 Odor Potential	2-8
		2.6.5	Flow Splitting Structure	2-9
			2.6.5.1 Field Sensory Observations	2-9
			2.6.5.2 Laboratory Analysis	2-9
			2.6.5.3 Odor Potential	2-9
		2.6.6	Retention Basin	2-9
			2.6.6.1 Field Sensory Observations	2-9
			2.6.6.2 Laboratory Analysis	2-9
			2.6.6.3 Odor Potential	2-9
		2.6.7	Equalization Basin	2-10
			2.6.7.1 Field Sensory Observations	
			2.6.7.2 Laboratory Analysis	
			2.6.7.3 Odor Potential	



2.6.8	East Plant Primary Tanks - Effluent Trough	
	2.6.8.1 Field Sensory Observations	.2-10
	2.6.8.2 Laboratory Analysis	
	2.6.8.3 Odor Potential	
2.6.9	East Plant Flow Splitting Structure	
	2.6.9.1 Field Sensory Observations	
	2.6.9.2 Laboratory Analysis	.2-11
	2.6.9.3 Odor Potential	.2-11
2.6.10	East Plant Primary Scum Well	.2-11
	2.6.10.1Field Sensory Observations	.2-11
	2.6.10.2Laboratory Analysis	.2-12
	2.6.10.3Odor Potential	.2-12
2.6.11	Gravity Thickening Tank	.2-12
	2.6.11.1Field Sensory Observations	.2-12
	2.6.11.2Laboratory Analysis	.2-12
	2.6.11.3Odor Potential	.2-12
2.6.12	Liquid Sludge Holding Tank #1 (Without Lime)	
	2.6.12.1Field Sensory Observations	.2-13
	2.6.12.2Laboratory Analysis	.2-13
	2.6.12.3Odor Potential	.2-13
2.6.13	Liquid Sludge Holding Tank #3 (With Lime)	
	2.6.13.1Field Sensory Observations	.2-13
	2.6.13.2Laboratory Analysis	
	2.6.13.3Odor Potential	
2.6.14	Cake Hopper	
	2.6.14.1Field Sensory Observations	
	2.6.14.2Laboratory Analysis	
	2.6.14.3Odor Potential	
2.6.15	Truck Loading Area - Liquid Sludge	
	2.6.15.1Field Sensory Observations	
	2.6.15.2Laboratory Analysis	
	2.6.15.3Odor Potential	
2.6.16	Truck Loading Area - Cake Sludge	
	2.6.16.1Field Sensory Observations	
	2.6.16.2Laboratory Analysis	
	2.6.16.3Odor Potential	
	Vide Odor Potential Prioritization	
Recom	mended Odor Control Actions	
2.8.1	Manhole at Plant Entrance on Dixboro Road	
2.8.2	Overflow Structure at Plant Entrance Bridge	
2.8.3	Influent Screw Pumps - Headspace	
2.8.4	Screen and Grit Building	
2.8.5	Flow Splitting Structure	
2.8.6	West Plant Primary Tank - Effluent Trough	
2.8.7	Retention Basin	.2-21



2.7 2.8

	2	2.8.8	Equalization Basin	2-21
		2.8.9	East Plant Primary Tank - Effluent Trough	
	2	2.8.10	East Plant Flow Splitting Structure	
			East Plant Primary Scum Well	
		2.8.12	· · · · · · · · · · · · · · · · · · ·	
	2	2.8.13	Scum Concentration Room	
	2	2.8.14	Liquid Sludge Holding Tanks	2-23
			Centrifuge Vent Exhaust Air	
			Truck Loading Area - Cake Sludge Hoppers	
			GBT Room.	
3.0	DEVEL	ОРМЕ	ENT OF ODOR CONTROL ALTERNATIVES	3-1
	3.1	Odor C	Control Treatment System Alternatives	3-1
		3.1.1	Single-Stage Packed Bed Chemical Scrubbers	3-1
	3	3.1.2	Multi-Stage Packed Bed Chemical Scrubbers	3-2
	3	3.1.3	Mist Type Chemical Scrubbers	
	3	3.1.4	Granular Activated Carbon (GAC)	
	3	3.1.5	Biofilters	3-2
	3	3.1.6	Bio-Towers	
	3	3.1.7	Ozone Contact Chambers	
	3	3.1.8	Impregnated Media Beds (Activated Alumina Impregnated	
			With Potassium Permanganate)	3-4
	3	3.1.9	Vent to Atmosphere Untreated	3-4
	3	3.1.10	Odor Control Alternatives Advantages and Disadvantages	3-6
			3.1.10.1 Single-Stage or Multi-Stage Chemical Scrubbers	3-6
			3.1.10.2 Mist Type Chemical Scrubbers	
			3.1.10.3 Granular Activated Carbon	3-7
			3.1.10.4 Bio-Towers	3-7
			3.1.10.5 Bio-Filters - Open Bed	3-8
			3.1.10.6 Bio-Filters - In Vessel Type	3-9
			3.1.10.7 Ozone Contact Chamber	
			3.1.10.8 Impregnated Media Beds	3-9
4.0	EVALU	ATIO	N OF ODOR CONTROL ALTERNATIVES	4-1
	4.1	Odor C	Control Alternatives Recommended for Detailed Evaluation	4-1
	4.2	Odor C	Control Alternatives Evaluation	4-3
		4.2.1	Odor Control System No. 1A	
		1.2.2	Odor Control System No. 1B	
		1.2.3	Odor Control System No. 2	
			4.2.3.1 Alternative No. 1	
			4.2.3.2 Alternative No. 2	
			4.2.3.3 Alternative No. 3	4-5



		4.2.4	Odor Control System No. 3	
			4.2.4.1 Alternative No. 1	
		125	4.2.4.2 Alternative No. 2	
		4.2.5	Odor Control System No. 4	
			4.2.5.2 Alternative No. 2	
			4.2.5.3 Alternative No. 3	
5.0	DEC	ONANATEN	NDED ODOR CONTROL FACILITIES	
5.0	REC	DIVITALET	DED ODOR CONTROL FACILITIES	3-1
	5.1	Odor (	Control Alternatives Recommendations	
		5.1.1	Odor Control System No. 1A	
		5.1.2	Odor Control System No. 1B	
		5.1.3	Odor Control System No. 2	
		5.1.4	Odor Control System No. 3	
		5.1.5	Odor Control System No. 4	5-3
6.0	PUBI	LIC ENG	GAGEMENT	6-1
	6.1	Stakeh	older Involvement	6-1
		6.1.1	Public Engagement Meetings	
	Appe	ndices		
	Apper	ndix A	Odor Complaints	
	Apper	ndix B	Laboratory Results	
	Apper	ndix C	Field Sampling Techniques	
	Apper	ndix D	Odor Control System Schematics	
	Apper	ndix E	Public Engagement Meetings	



# Question # 8 Supporting Information

#### 3.2 Odor Control

#### **Normal Function and Description**

The odor control system consists of three granular activated carbon adsorption units (OCUs) and a water ammonia scrubber system for control of ammonia. The odor control system is located in the SHB, El 776'-0". The OCW receives air from sludge holding tanks, centrifuges, screw conveyors, pugmills and dewatered cake storage hoppers for treatment of ammonia, which will subsequently be sent to the OCUs. The OCUs also receive air from the blend tanks, the gravity thickener tank and the Gravity Thickener Building for odor control. Refer to Figure 3-3 in Appendix G for Odor Control Flow Diagram. Refer to Figure 3-4 in Appendix G for the Odor System Control Diagram. Equipment data for the Odor System is shown in Table 3-1 through Table 3-4.

#### **Actuated Carbon Adsorption Units**

The ACAU includes the following:

- OCU-1 and OCU-2
- Ductwork and Dampers
- Exhaust Fans (OCF-1 and OCF-2)
- Fan Outlet/Absorber Inlet Transition
- Carbon Absorber Vessel
- Activated Carbon Media
- Discharge stack with rain shield
- Control Panel

During normal operation two activated carbon OCUs operate with one in stand-by. The activated carbon absorber vessel is fabricated from premium grade vinyl ester resin FRP to withstand a maximum of 7 inches water column of positive internal pressure. The following accessories are provided with the vessels:

- 20-inch flanged gas inlet connection
- 20-inch flanged gas outlet connection
- 2-inch PVC NPT single point water drain connection
- Two 1-inch PVC NPT single point pressure tap connection
- 24-inch diameter access sample probes
- Three 1-inch carbon sample probes
- Hold down lifting lugs, of galvanized construction
- Manually operated butterfly damper to regulate airflow through the absorber vessel
- Carbon sample probes, three 1-inch diameter sample probes per vessel which extend a minimum of 12-inches into the carbon bed
- Differential pressure gauge to continuously monitor the pressure drop across the carbon bed



Each absorber vessel is furnished with radial flow activated carbon having an average depth of 30 inches. Carbon bed is supported on the sides by inner and outer FRP round lattice tubes with polypropylene screens. The screen and support system is removable through access man ways.

#### Water Ammonia Scrubber

The OCW includes the following:

- OCW-1
- Exhaust Fans (OCF-3 & OCF-4)
- Mist Eliminator
- Ductwork and Dampers
- Water Feed System
- Integral absorber with three scrubbing stages

The ammonia scrubber system (OCW) provides treatment to ammonia laden air from contaminated areas in a single pass and is a single odor control system designed for continuous operation. The scrubber system is capable of withstanding a temperature of 150 °F. The scrubber system is a three-stage, once through packed absorber of unitary construction, able to remove 95 percent of the inlet ammonia vapor in a single pass.

The system consists of three vertical gas adsorption sections consisting of a countercurrent section, a cocurrent section and another countercurrent section. The packed sections include spray headers to distribute the liquid evenly over the packing sections. The gases pass through a high efficiency mist eliminator prior to discharging into the stack. The scrubber is equipped with a self contained sump, fitted with a low level switch and a high level switch.

The mist eliminator is a high efficiency chevron-type at the discharge end of the system. Each mist eliminator to remove 99 percent of all mist particles 40 microns and larger and 90 percent of mist particles 10 microns and larger. A liquid distributor with nozzle is provided to manually spray dilute hydrochloric acid for mist eliminator and packing washing. The scrubber system is also provided with an exhaust stack. The following accessories are provided with the ammonia scrubber system:

- Makeup water controls
- Scrubber recirculation sump blowdown
- Differential pressure gauges

#### **Methods of Control**

The odor control system is started and stopped locally and the PICS system is for monitoring only. PICS displays the operating and alarm status for odor control fans and odor control washer sump level alarms.



The differential pressure across each OCUs and the air plenum pressure is also included in the display. Alarms are activated based on air plenum pressure settings as follows:

- Low alarm below -3 inches water column
- High alarm above +3 inches water column

At the OCW-1 Control Panel there is a RUNNING indicating light and an ON-OFF-AUTO selector switch. The selector switch controls the OCW as follows:

- ON position, OCW runs continuously.
- OFF position, OCW does not respond to local or remote controls.
- AUTO position, OCW is operated through interlock signals from the MCC to turn on the washer whenever OCF-3 or OCF-4 runs.

The OCW also has a high level, low level switch and an alarm for the sump that is active only when the OCW is called to operate to indicate either a plugged drain or loss of water supply. The solenoid valve (ON-OFF) is used for once through water. Refer to Figure 3-4 in Appendix G for the Odor System Control Diagram.

#### **Modes of Operation**

Refer to the Odor Control Equipment Operation and Maintenance manual for equipment specific modes of operation including start-up and shutdown procedures, maintenance requirements and troubleshooting guide.



# **Equipment Data**

# Table 3-1: Odor Control Units

OCU-1, -2 &-3	
No. of Units	3
Manufacturer	Bay Products, Hawk Radial Flow type
Exhaust air flow rate each-sfcm	6,150
Vessel diameter, feet	9.0
Height, feet	8, overall
Carbon bed depth, inches	30
Carbon volume per vessel	354.4 ft <sup>3</sup> (11,142 lbs)
H <sub>2</sub> S inlet concentration, ppm v/v	
Average	3
Peak	10
Exhaust air temperature, °F	100, maximum
Exhaust air humidity, %	100, maximum
H <sub>2</sub> S concentration in treated exhaust air-ppm v/v	
@ Average H2S concentration in inlet air	0.1
@ Peak H2S concentration in inlet air	0.1
Max allowable static pressure lost thru carbon bed	7.0 inches wc @ normal operation
Capacity	20 Tons
Minimum H2S breakthrough capacity, g H2S	0.28
removed/cc carbon	

# Table 3-2: Odor Control Fans

OCF-1 &-2	
No. of Units	2
Manufacturer	New York Blower Company
Model	FE 302 HP
Configuration	Bottom horizontal discharge,
	OCF-1: Clockwise rotation
	OCF-2: Counter Clockwise rotation
Speed	1800 RPM
Motor	25Hp, Explosion proof
Electrical usage/ power requirements	460 V/ 3phase/60 Hz
Capacity	9600 cfm @11.0" w.c. and 1780 rpm

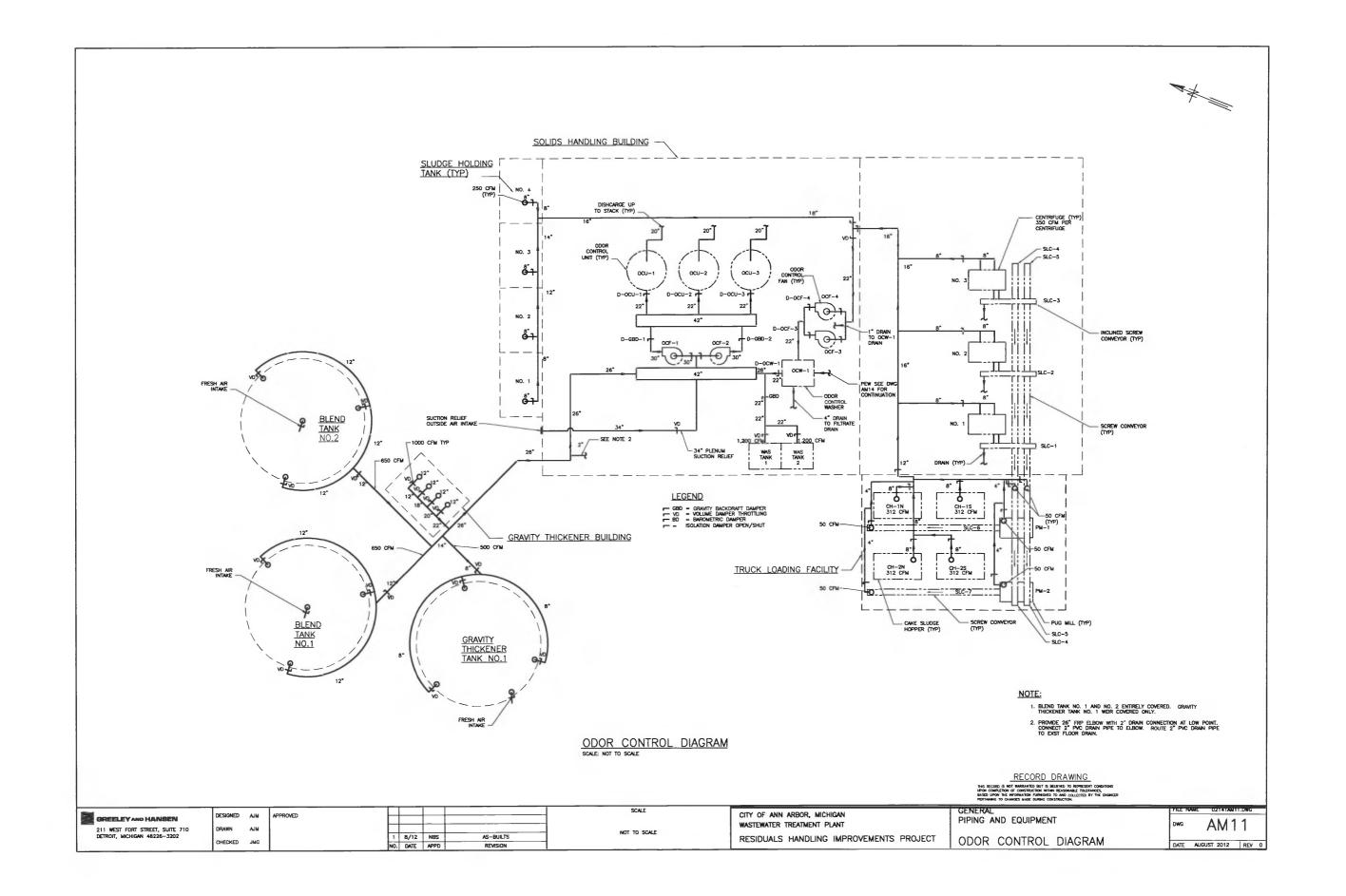
# Operation and Maintenance Manual

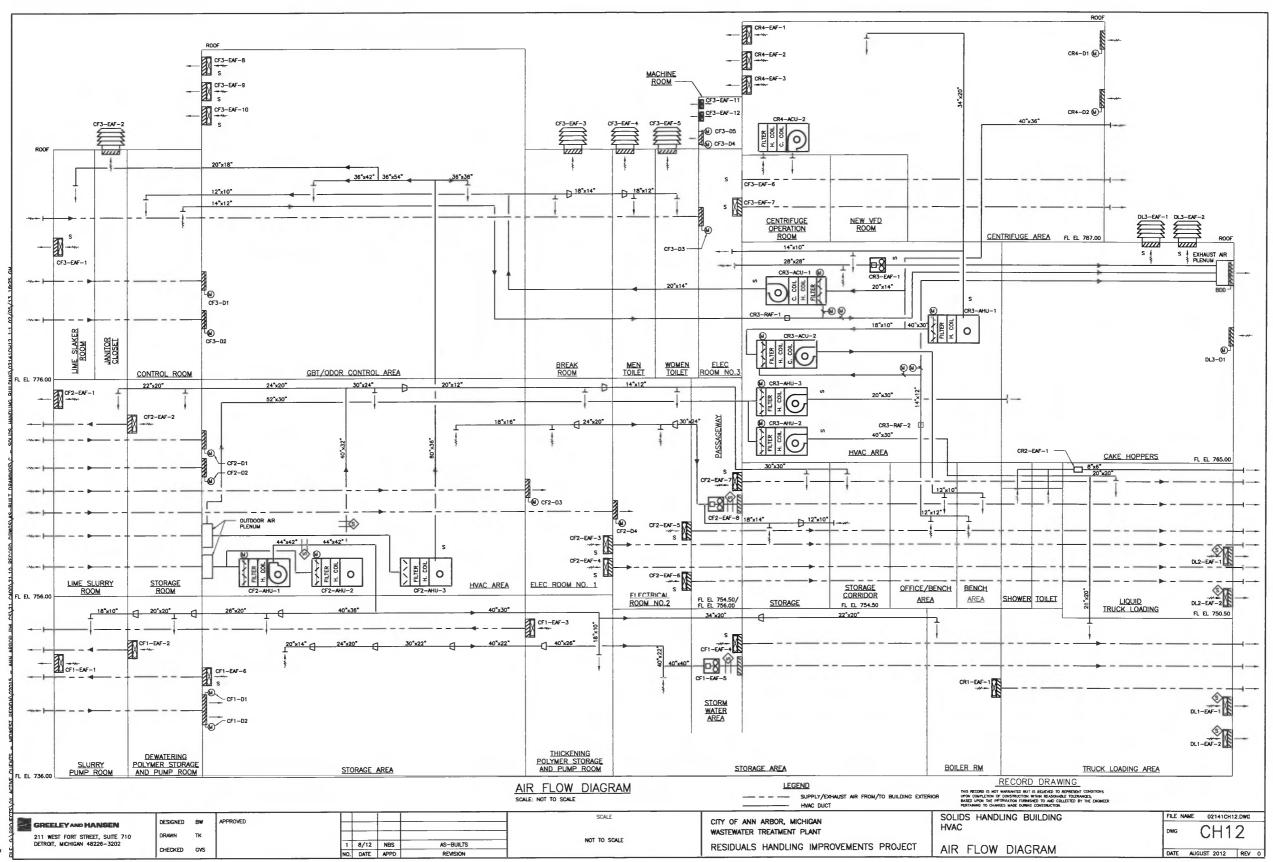
Table	3-3:	Odor	Control	Washer

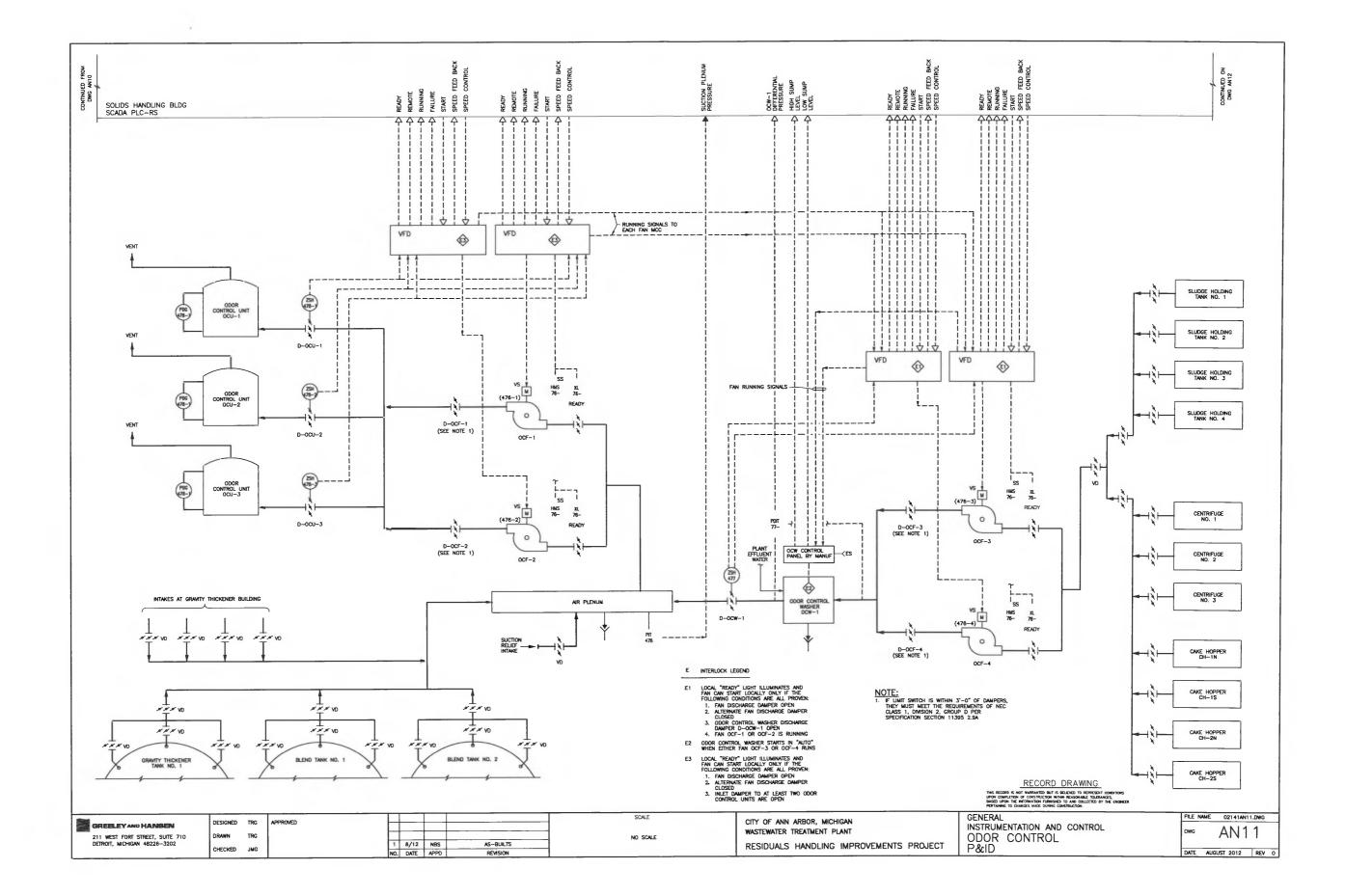
OCW-1	
No. of Units	1
Manufacturer	Bay Products
Exhaust air flow rate each-sfcm	4,400
Inlet NH3 concentration, ppm	250
Outlet NH concentration, ppm	12.5
Unit length, feet	7.5(L) x3'(W) x12.6'(H)
Stage-1	3'x3'x10.7'
Stage-2	1.5'x3'x10.7'
Stage-3	3'x3'x10.7'
Max allowable pressure drop across scrubber, in wc	8.5
Scrubber maximum operating weight, lbs	8,000
Minimum NH <sub>3</sub> removal efficiency, %	95
Maximum water temperature, °F	77
Maximum water usage rate, gal/min for 95% removal	28
Stack diameter, feet	1.67
Maximum stack exit velocity, fpm removed/cc carbon	2,500
Media Type	Q-PAC from Lanec, Inc
Material	Polypropylene

# **Table 3-4: Odor Control Fans**

OCF-3 &-4	
No. of Units	2
Manufacturer	New York Blower Company
Model	FE 182 HP
Configuration	Bottom horizontal discharge,
	OCF-3: Clockwise rotation
	OCF-4: Counter Clockwise rotation
Speed	1800 RPM
Motor	10Hp, Explosion proof
Electrical usage/ power requirements	460 V/ 3phase/60 Hz
Capacity	3900 cfm @8.5" w.c. and 2685 rpm







													05/25/07	H:\PROJECTS\	Ann Andor/Egselec/Schedules/[AA-EAFS.XL
		EXHA	UST AND RETUR	N A	R FAN	S / ODOR C	ONTRO	DL FA	NS						
UNIT	LOCATION	AREA(S)	TYPE	T		FAN					MOTOR				REMARKS/NOTES
I.D.		SERVED		ROT.	DIA ARRG'T	CFM RPM (HIGH) (LOW)	SP * H20	O.V. FPM	BHP	HP	RPM	ELEC. V/PH/HZ	TYPE DRIVE	MANUFACTURER/ MODEL NO	
F1-EAF-1	LIME TRANSFER EQ RM EL 736	LIME TRANSFER EQ RM EL 736	WALL PROPELLER FAN	PANEL	CLASS	(LOW) (LOW) 1000 1750	0.5		0.22	0.25	1750	120/1/60	DIRECT	GREENHECK / S1-12-432-A4	
1-EAF-2	POLYMER STG RM EL 736	POLYMER STG RM EL 736	WALL PROPELLER FAN	PANEL		2000 1038	0.5	462	0.58	0.2	1750	460/3/60		HARTZELL / AD9SG-28	
1-EAF-3	POLYMER PUMP ROOM EL 736	POLYMER PUMP ROOM EL 736	WALL PROPELLER FAN	PANEL	20 DIA	1000 1750	0.5		0.22	0.73	1750	120/1/60	DIRECT	GREENHECK / S1-12-432-A4	
1-EAF-4	STORAGE AREA EL736	STORAGE AREA EL736	WALL PROPELLER FAN	PANEL		5000 1050	0.5	885	1.07			460/3/60	BELT	HARTZELL / AD9SH-32	
1-EAF-5	STORAGE AREA EL736	CF2-AHU-1	IN-LINE EXHAUST FAN	HORZ.		18800 1113	0.5	1683		1.50	1750	460/3/60		HARTZELL / AUSH-32 HARTZELL / AU4-9-33	
1-EAF-6	STORAGE AREA EL736	STORAGE AREA EL736	WALL PROPELLER FAN		36 DIA	12000 1113	0.5	1680		2.50	1750	460/3/60	BELT	HARTZELL / S09SG-36	
2-EAF-1	UME SLURY RM EL 756	LIME SLURY ROOM EL 756				2000 1038	0.5		0.58	2.50	1750	460/3/60			
	STORAGE	STORAGE	WALL PROPELLER FAN	PANEL			0.5	462	0.58	0.7	1750	120/1/60	BELT BELT	HARTZELL / A09SG-28	
2-EAF-2			WALL PROPELLER FAN		24 DIA	200 847				0.23	1/50	120/1/60		HARTZELL / AD9SG-24	
2-EAF-3	ELECTRICAL ROOM EL 754.5	ELECTRICAL ROOM EL 754.5	WALL PROPELLER FAN	PANEL		4000 1203	0.5	923				460/3/60		HARTZELL / A09SH-28	
2-EAF-4	ELECTRICAL ROOM EL 754.5	ELECTRICAL ROOM EL 754.5	WALL PROPELLER FAN		28 DIA	4000 1203	0.5			1.00	1750	460/3/60	BELT	HARTZELL / A09SH-28	
2-EAF-5	ELECTRICAL RM EL 754.5	ELECTRICAL RM EL 754.5	WALL PROPELLER FAN		32 DIA	8000 1136	0.5	1416	1.31			460/3/60		HARTZELL / A09SG-32	
2-EAF-6	ELECTRICAL RM EL 754.5	ELECTRICAL RM EL 754.5	WALL PROPELLER FAN		32 DIA	8000 1136	0.5		1.31	1.50	1750	460/3/60	BELT	HARTZELL / A099G-32	
2-EAF-7	STORAGE EL 754.5	HVAC AREA EL 756	WALL PROPELLER FAN		36 DIA	12000 1044	0.5	1680	2.06	2.50	1750	460/3/60	BELT	HARTZELL / S09SG-36	
2-EAF-8	PESSAGEWAY	CF2-AHU-2	IN-LINE EXHAUST FAN	HORZ.		12000 721	2	902				460/3/60		HARTZELL / A04-9-36	
3-EAF-1	LIME SLAKER RM EL 776	LIME SLAKER ROOM EL 776	WALL PROPELLER FAN	PANEL	28 DIA	2800 1115	0.5	646	0.69		1750	460/3/60	BELT	HARTZELL / A09SG-28	
3-EAF-2	ROOF	JANITOR CLOSET EL 776	ROOF TOP EXHAUST	VERT		70 1590	0.5					120/1/60		GREENHECK / LDP 60	
3-EAF-3	ROOF	BREAK ROOM EL 776	ROOF TOP EXHAUST	VERT		500 1550	0.5		160 W			120/1/60		HARTZELL / LDP 95	
EAF-4	ROOF	WOMEN TOILET EL 776	ROOF TOP EXHAUST	VERT		150 1665	0.5					120/1/60		HARTZELL / LDP 70	
3-EAF-5	ROOF	MEN TOILET EL 776	ROOF TOP EXHAUST	VERT		300 1550	0.5					120/1/60		HARTZELL / LDP 90	
3-EAF-6	ELECTRICAL RM EL 776	ELECTRICAL ROOM EL 776	WALL PROPELLER FAN	PANEL		3000 1133	0.5	692	0.71			460/3/60		HARTZELL / AD9SG-28	
3-EAF-7	ELECTRICAL RM EL 776	ELECTRICAL ROOM EL 776	WALL PROPELLER FAN		28 DIA	3000 1133		692		0.75	1750	460/3/60	BELT	HARTZELL / AD9SG-28	
3-EAF-8	MECHANICAL ROOM EL 776	CF2~AHU~3	WALL PROPELLER FAN		60 DIA	18000 706	0.5	911	3.25	5.00	1750	460/3/60	BELT	HARTZELL / A09SH-60	
3-EAF-9	MECHANICAL ROOM EL 776	CF2-AHU-3	WALL PROPELLER FAN	PANEL		18000 706		911	3.25			460/3/60		HARTZELL / A09SH-60	
3-EAF-10	MECHANICAL ROOM EL 776	ODOR CONTROL AREA EL 776	WALL PROPELLER FAN	PANEL	60 DIA	18000 706		911	3.25	5.00	1750	460/3/60	BELT	HARTZELL / A09SH-60	
3-EAF-11	MACHINE RM EL 810.0	ELEVATOR RM EL 810.0	WALL PROPELLER FAN	PANEL		800 1550	0.375		190 W			120/1/60		GREENHECK / S1-12-432-D	
-EAF-12	MACHINE RM EL 810.0	ELEVATOR RM EL 810.0	WALL PROPELLER FAN	PANEL		800 1550	0.375		190 W	1/8	1550	120/1/60	DIRECT	GREENHECK / S1-12-432-D	
1-EAF-1	BOILER RM EL 736	BOILER ROOM EL 736	WALL PROPELLER FAN	PANEL		400 1550	0.5		120 W	0.10	1550	120/1/60	DIRECT	GREENHECK / S1-12-426-D	
2-EAF-1	IT MAINT, TOILET EL 754.5	SHOWER & TOILET EL 754.5	IN-LINE EXHAUST FAN	HORZ.		200 1550	0.5					120/1/60		GREENHECK / SQ-80-D	
3-EAF-1	MECHANICAL ROOM EL 765	VARIOUS	IN-LINE EXHAUST FAN	HORZ.	27 DIA	7000 917	21	895	3.3	5.00	1750	460/3/60	BELT	HARTZELL / A04-9-27	
3-RAF-1	MECHANICAL ROOM EL 765	CR3-ACU-1	IN-LINE EXHAUST FAN	HORZ.	12 DIA	1000 2064	2	649	0.48	0.75	1750	460/3/60	BELT	HARTZELL / A04-9-12	
3-RAF-2	MECHANICAL ROOM EL 765	CR3-ACU-2	IN-LINE EXHAUST FAN	HORZ.	12 DIA	1000 2064	2	649	0.48	0.75	1750	460/3/60	8ELT	HARTZELL / A04-9-12	
4-EAF-1	CENTRIFUGES EL 787	CR3~AHU~1	WALL PROPELLER FAN	PANEL		6000 1090	0.5	1062	1.16			460/3/60		HARTZELL / A09SG-32	
4-EAF-2	CENTRIFUGES EL 787	CENTRIFUGES EL 787	WALL PROPELLER FAN		32 DIA	6000 1090		1062	1.16			460/3/60		HARTZELL / A09SG-32	
4-EAF-3	CENTRIFUGES EL 787	CENTRIFUGES EL 787	WALL PROPELLER FAN	PANEL	32 DIA	6000 1090		1062	1.16	1.50	1750	460/3/60	BELT	HARTZELL / A09SG-32	
1-EAF-1	TRUCK LOAD EL 736	CR3-AHU-2	WALL PROPELLER FAN		28 DIA	3500 1176		808	0.78			460/3/60		HARTZELL / A09SG-28	
-EAF-2	TRUCK LOAD EL 736	CR3-AHU-2	WALL PROPELLER FAN		28 DIA	3500 1176	0.5	808	0.78	1.00	1750	460/3/60	BELT	HARTZELL / A09SG-28	
2-EAF-1	HOPPERS EL 750.5	CR3-AHU-2	WALL PROPELLER FAN		28 DIA	3500 1176	0.5		0.78		1750	460/3/60	BELT	HARTZELL / A09SG-28	
-EAF-2	HOPPERS EL 750.5	CR3-AHU-2	WALL PROPELLER FAN		28 DIA	3500 1176		808	0.78			460/3/60		HARTZELL / A09SG-28	
S-EAF-1	ROOF	CR3-AHU-3	ROOF TOP EXHAUST	VERT		5000 411	0.5		0.87	1.00	1750	460/3/60	BELT	GREENHECK / LBP 30-10	
-EAF-2	ROOF	MECHANICAL ROOM EL 765	ROOF TOP EXHAUST	VERT		5000 411	0.5		0.87	1.00	1750	460/3/60	BELT	GREENHECK / LBP 30-10	
DCF-1	MECHANICAL RM EL 776	ODOR CONTROL STATEM	BASE CENTRIFUGAL	HOR7	ARRGT 9	9600 1959	11.0	2275	21.8	25.00	1750	460/3/60	BELT	HARTZELL / A41-9-27	FRP. VFD. EXPLOSION PROOF
DCF-2	MECHANICAL RM EL 776	ODOR CONTROL SYSTEM	BASE CENTRIFUGAL		ARRGT 9	9600 1959		2275				460/3/60		HARTZELL / A41-9-27	FRP. VFD. EXPLOSION PROOF
0CF-3	ODOR CONTROL FAN RM EL 776	ODOR CONTROL SYSTEM	BASE CENTRIFUGAL		ARRGT 9	3900 2912		2349				460/3/60		HARTZELL / A41-9-18	FRP. VFD. EXPLOSION PROOF
DCF-4	ODOR CONTROL FAN RM EL 776	ODOR CONTROL STSTEM	BASE CENTRIFUGAL		ARRGT 9	3900 2912		2349				460/3/60		HARTZELL / A41-9-18	FRP. VFD. EXPLOSION PROOF
M-4	ODUR CONTROL PAN RM EL 7/6	ODON CONTROL SISIEM	DAGE CENTRIFUGAL	HURZ.	Anno I 9	3900 2912	6.5	2349	7.5	10.00	1/30	100/3/60	OCLI	IMMIZELL / MAI-9-10	FRE, TEU, EXPLUSION PROOF

							H:\	PROJECT	S\Ann Arbo	r\eqselec\schei	DULES\[AA-PUMPS.XLS PUMP	S	
PUMPS													
UNIT	LOCATION	SERMCE	TYPE		FLUID	JID		MOTOR			MANUFACTURER	MODEL NO	REMARKS/NOTES
I.D.				GPM	HEAD 'H20	GLYC	BHP	HP	RPM	ELEC. V/PH/HZ			
CR1-HPP-1A	BOILER ROOM EL 736	PLANT HOT WATER HEATING LOOP	PRIMARY LOOP	1400	80			40.00	1780		BELL & GOSSETT	VSC 5x6x10-1/2	VFD
CR1-HPP-1B	BOILER ROOM EL 736	PLANT HOT WATER HEATING LOOP	PRIMARY LOOP	1400				40.00	1780		BELL & GOSSETT	VSC 5x6x10-1/2	VFD/STAND-BY
CF2-HSP-1	HVAC AREA EL 756	CF2-AHU-1	HOT WATER SEC PUMP	160	25	40		2.00	1180	460/3/60	BELL & GOSSETT	3x3x9-1/2B	IN-LINE PUMPS
CF2-HSP-2	HVAC AREA EL 756	CF2-AHU-2	HOT WATER SEC PUMP	98	25	40	1	1.50	1180		BELL & GOSSETT	3x3x9-1/28	IN-LINE PUMPS
CF2-HSP-3	HVAC AREA EL 756	CF2-AHU-3	HOT WATER SEC PUMP	270	25	40		3.00	1150		BELL & GOSSETT	SERIES 80 4x4x9-1/2	
CR1-HSP-1	BOILER ROOM EL 736	CR1-HWB-1	BOILER CIRCULATING PUNP	1200	16			10.00	1180		BELL & GOSSETT	VSC 5x6x10-1/2	
CR1-HSP-2	BOILER ROOM EL 736	CR1~HWB-2	BOILER CIRCULATING PUMP	1200	16	40		10.00	1180	460/3/60	BELL & GOSSETT	VSC 5x6x10-1/2	
CR1-HSP-3	BOILER ROOM EL 736	NEW ADMIN BLDG	HOT WATER SEC PUMP	900	80	40		30.00	1780	460/3/60	BELL & GOSSETT	VSC 5x6x10-1/2	VFD
CR1-HSP-4	BOILER ROOM EL 736	NEW ADMIN BLDG	HOT WATER SEC PUMP	900				30.00		460/3/60	BELL & GOSSETT	VSC 5x6x10-1/2	VFD
CR1-HSP-5	BOILER ROOM EL 736	EXIST EAST/WEST PLANT	HOT WATER SEC PUMP	550				25.00			BELL & GOSSETT	VSC 4x6x10-1/2	
CR1-HSP-6	BOILER ROOM EL 736	EXIST EAST/WEST PLANT	HOT WATER SEC PUMP	550	80	40		25.00	1780	460/3/60	BELL & GOSSETT	VSC 4x6x10-1/2	
CR1-HSP-7	TRUCK LOAD/BOILER RM EL 736	UNIT HEATERS	HOT WATER SEC PUMP	25	25	40		0.75	1150	460/3/60	BELL & GOSSETT	SERIES 80 1-1/2x1-1/2x7B	
CR1-GFP-1	BOILER ROOM EL 736	MAKE-UP WATER SYSTEM	CENTRIFUGAL TANK	8	90	40		0.33	1750	115/1/60	BELL & GOSSETT	PART OF MAKE-UP PACKAGE	
CR3-HSP-1	HVAC AREA EL 765	CR3-AHU-1	HOT WATER SEC PUMP	90		40		1.50	1750	460/3/60	BELL & GOSSETT	SERIES 80 2x2x7	
CR3-HSP-2	HVAC AREA EL 765	CR3-AHU-2	HOT WATER SEC PUMP	98	25	40		1.50	1150	460/3/60	BELL & GOSSETT	SERIES 80 2-1/2x2-1/2x9-1/28	
CR3-HSP-3	HVAC AREA EL 765	CR3-AHU-3	HOT WATER SEC PUMP	35	25	40		0.75	1150	460/3/60	BELL & GOSSETT	SERIES 80 1-1/2x1-1/2x9-1/2	
CR3-HSP-4	HVAC AREA EL 765	CR3-ACU-1	HOT WATER SEC PUMP	10	25	40		0.17	3300	115/1/60	BELL & GOSSETT	BOOSTER PL-36	
CR3-HSP-5	HVAC AREA EL 765	CR3-ACU-2	HOT WATER SEC PUMP	5	25	40		0.17	3300	115/1/60	BELL & GOSSETT	BOOSTER PL-36	
CR4-HSP-1	OPERATOR RM CELLING EL 787	CR4-ACU-1	HOT WATER SEC PUMP	10	25	40		0.17	3300	115/1/60	BELL & GOSSETT	BOOSTER PL-36	
									1			1	

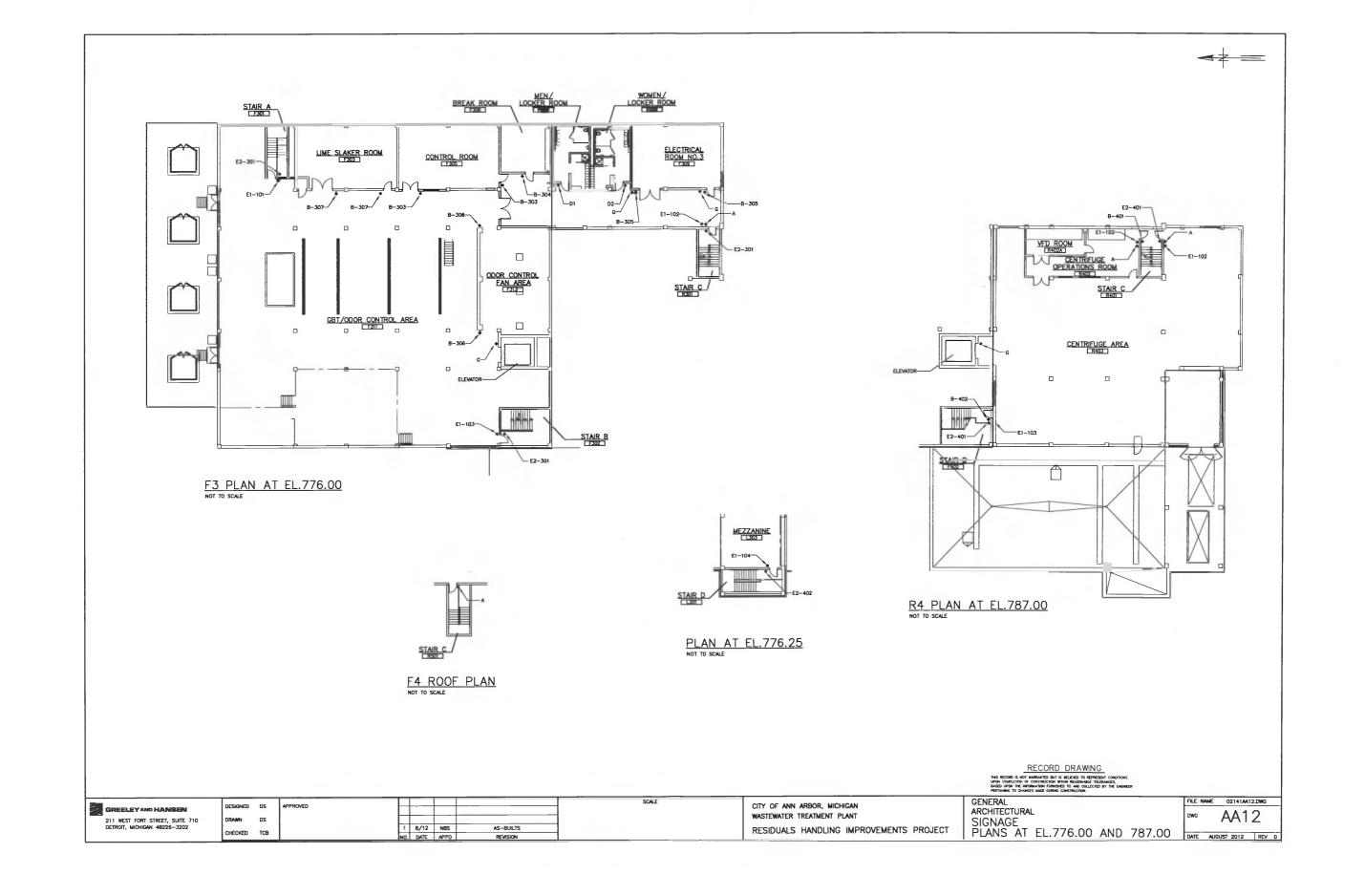
														PROJECT	5\Ann Arbor	EQSELE	EC\SCHEDULES\[AA_HMB.XLS]HWB	03/26/07
			BOIL	ERS	(WA	ATER	/Gl	YC	OL)									
UNIT	AREA OR	LOCATION	TYPE	MBH	BLR	HTG.		WATER					BURNER		ELECTR	CAL	MANUFACTURER	REMARKS/NOTES
I.D.	SYSTEM			IN	HP	SURF,	EWT	GPM .	×	F	UEL.	FAN	CONTROL	PUMP	CHAR	TOT		
	SERVED			OUT	NO.	SQ.FT	LWT	PSIG	GLY.	TYPE	QPH	HР	1	COMPR	V/PH/Hz	KW		
			l		PASSES	1		(MAX)			CFH	1		(HP)			MODEL NO.	
				20925		1		1200			-	1				1 1	CLEAVER BROOKS	
CR1-HWB-1	PLANT HOT WATER HEATING	BOILER ROOM EL 736	HOT WATER BOILER	16740	ļ	2500				NG	20925	10	MODULATING		460/3/6	₫	CB 500	
				20925	500		200	1200				Т					CLEAVER BROOKS	
CR1-HWB-2	PLANT HOT WATER HEATING	BOILER ROOM EL 736	HOT WATER BOILER	16740	ĺ	2500	220	160	40	NG	20925	10	MODULATING		460/3/6	d i	CB 500	
				1 1		1												
						1		1							1	1 1	1 1	

RECORD DRAWING

THIS RECORD IS NOT INVENTAGED BUT IS BELEVED TO REPRESENT CONDITIONS
APPAN COMPLETION OF CONSTRUCTION WHICH REASONABLE TOURSMANDS,
AND INCOMPLETION OF CONSTRUCTION WHICH REASONABLE TOURSMANDS,
AND INCOMPLETION OF CONSTRUCTION OF THE PROPRIETY

TO STANDARD UPON THE ARTOMETERS TO AND COLUMETER BY THE ENGINEERY

	DESIGNED	BW	APPROVED				SCALE	CITY OF ANN ARBOR, MICHIGAN	GENERAL	FILE NAME	02141AH04.DWG
GREELEY AND HANSEN  211 WEST FORT STREET, SUITE 710	DRAWN	TK		$\vdash$				WASTEWATER TREATMENT PLANT	HVAC	DWG	AH4
DETROIT, MICHIGAN 48226-3202				1 8/12	NBS	AS-BUILTS	NOT TO SCALE				
	CHECKED	GVS		NO. DATE	APPD	REVISION		RESIDUALS HANDLING IMPROVEMENTS PROJECT	SCHEDULES	DATE AUG	UST 2012 REV 0



# Question # 9 Supporting Information

#### Introduction

This manual is intended to serve as a reference guide for the installation, operation and maintenance of the Odor Control System for the Residual Handling Improvements at Ann Arbor, MI. Bay Products advises operators to read through the manual to become familiar with the equipment and its safe operation. Careful consideration should be given to Safety, Installation, Start-up and Shutdown.

This system is designed for the removal of noxious, hazardous or unpleasant hydrogen sulfide odors. The Bay Products operations personnel should be contacted a minimum of three weeks prior to the desired operation date to schedule startup assistance.

## **Equipment Description**

The supplied system is a standard Bay Products Hawk Radial Flow Odor Control System. Refer to enclosed standard brochure and radial flow design spreadsheet.

The total system operates by pulling foul air from the source at a maximum of 12,300 cubic feet per minute. Each individual vessel is designed for a maximum flow of 6,150 cubic feet per minute. The foul air is pushed into the side of the fiberglass vessel. The foul air moves radially through the carbon bed where odorous compounds are removed by the activated sties on the carbon. Clean air is then passed out the top opening and directed to a suitable discharge location. There are ports on the vessel for drain connection, media sampling, and differential pressure measurement. The exhausted air shall contain no more than 0.1 ppm H<sub>2</sub>S concentration. The carbon media shall remove a minimum of 99% of H<sub>2</sub>S from a concentration level up to 10 ppm at the inlet. This system is designed for continuous operation in ambient temperatures ranging from 15°F to 150°F and humidity levels up to 100%. The carbon adsorption units are capable of withstanding a maximum of 7" w.c. of positive internal pressure and are designed to be suitable for continuous exposure to hydrogen sulfide gas as specified in Section 11395, 2.3.A.

The UniScrub 4400 is a multi-stage packed FRP system of unitary construction. It is designed for continuous operation in temperatures up to 150°F. The scrubber is capable of removing a minimum 95% of an inlet ammonia vapor concentration at 250 ppm.

The system operates by pulling foul air from the source at a maximum of 4,400 cubic feet per minute. This system is designed to treat ammonia laden air from contaminated areas in a single pass through the vessel. The foul air is pushed into the inlet plenum located at the bottom of the Stage-1 fiberglass reaction chamber. The first chamber is filled with packing material which the foul air passes up through, countercurrent to the spray header water flow. The treated air then flows through the Stage-2 transfer channel in a co-current pattern to the bottom of the Stage-3 chamber. The Stage-3 chamber is a countercurrent flow stage, identical to the Stage-1 chamber and shall be the final stage of media. At the exhaust of the vessel, shall be a chevron type mist

eliminator pad to prevent water droplets from exiting the system in the air stream. Spray headers shall run above Stage-1 and Stage-3 and a spray header shall run below the mist eliminator pad to provide a pad wash system. The spray headers shall be supplied with water from the Plant Effluent Water. An integral insulated sump shall be provided at the base of the vessel to collect the reclaimed water and discharge to the drain.

## **CUSTOMER ASSISTANCE CONTACT LIST**

Manufacturer Contractor
Bay Products, Inc. De-Cal Inc.

P.O. Box 4859
Stateline, NV 89449
Warren, MI 48089
Phone: (775) 586-8500
Phone: (775) 586-8501
Phone: (586) 709-1122

Local Representative Bay Products, Inc. PO Box 127 Belton, TX 76513

Phone: (254) 933-3100 Fax: (254) 933-2212

# **Design Calculations:**

The following is the design basis for Hawk Radial Flow:

Air Flow: 6,150 cfm

Vessel Diameter: 9 feet

Media Volume: 345.4 ft<sup>3</sup>

Contact Time: 3.37 seconds

# A. ACTIVATED CARBON (see specification sheet)

Approximately 7,600 lbs (235.6 cubic feet) per vessel, of High Capacity carbon as specified. A total of approximately 22,800 pounds shall be supplied by Bay Products. Each lot of carbon shall be delivered with an accompanying analysis sheet. The carbon has been manufactured to adsorb vapor phase organic and malodorous compounds of the type typically generated in municipal wastewater. This media has a 99% removal rate of H<sub>2</sub>S and organic sulfides at the specified inlet concentrations. The media shall remove 95% minimum of non sulfide VOC at the specified concentrations.

The carbon has the following specifications:

 $\begin{array}{lll} \mbox{Apparent Density (g/cc)} & 0.39-0.41 \\ \mbox{Moisture} & 8\% \mbox{ max.} \\ \mbox{H}_2\mbox{S Breakthrough Capacity (g/cc of carbon)} & 0.28 \mbox{ min.} \\ \mbox{Mean Particle Diameter} & 3.9-4.1 \mbox{ mm} \end{array}$ 

## **Design Calculations**

Air Flow: 6,150 cfm Vessel Diameter: 108"

Carbon Volume: 345.4 ft<sup>3</sup>
Contact Time: 3.37 seconds

## **B. INSTRUMENTATION**

# 1. Differential Pressure Gauge (see attached data sheet)

Quantity: 3 Total

1 per vessel

Manufacturer: Dwyer

Series: Magnehelic

Model: 2010

Range: 0 - 10 inches water column

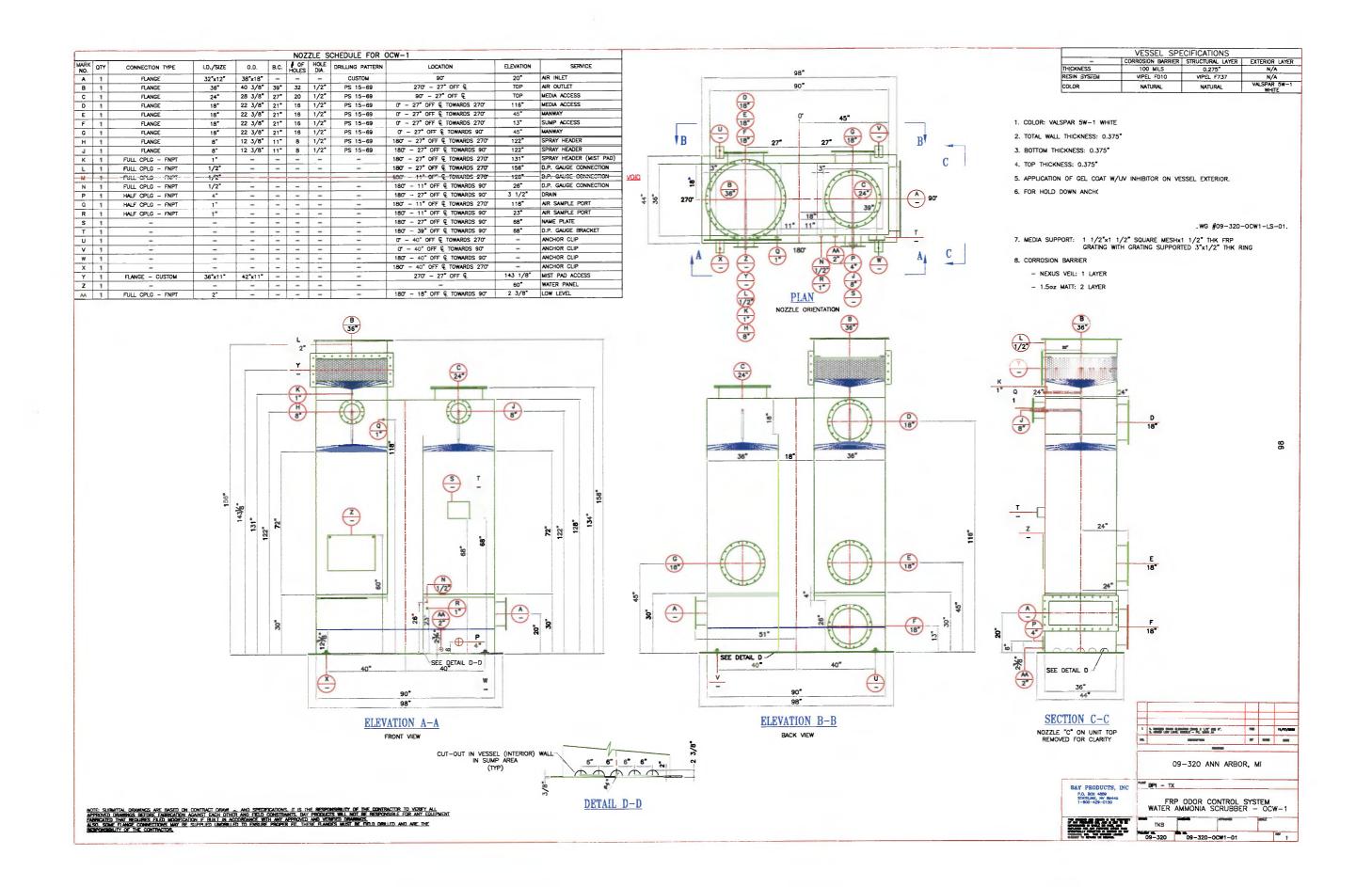
Enclosure: Die cast aluminum with corrosion resistant coating

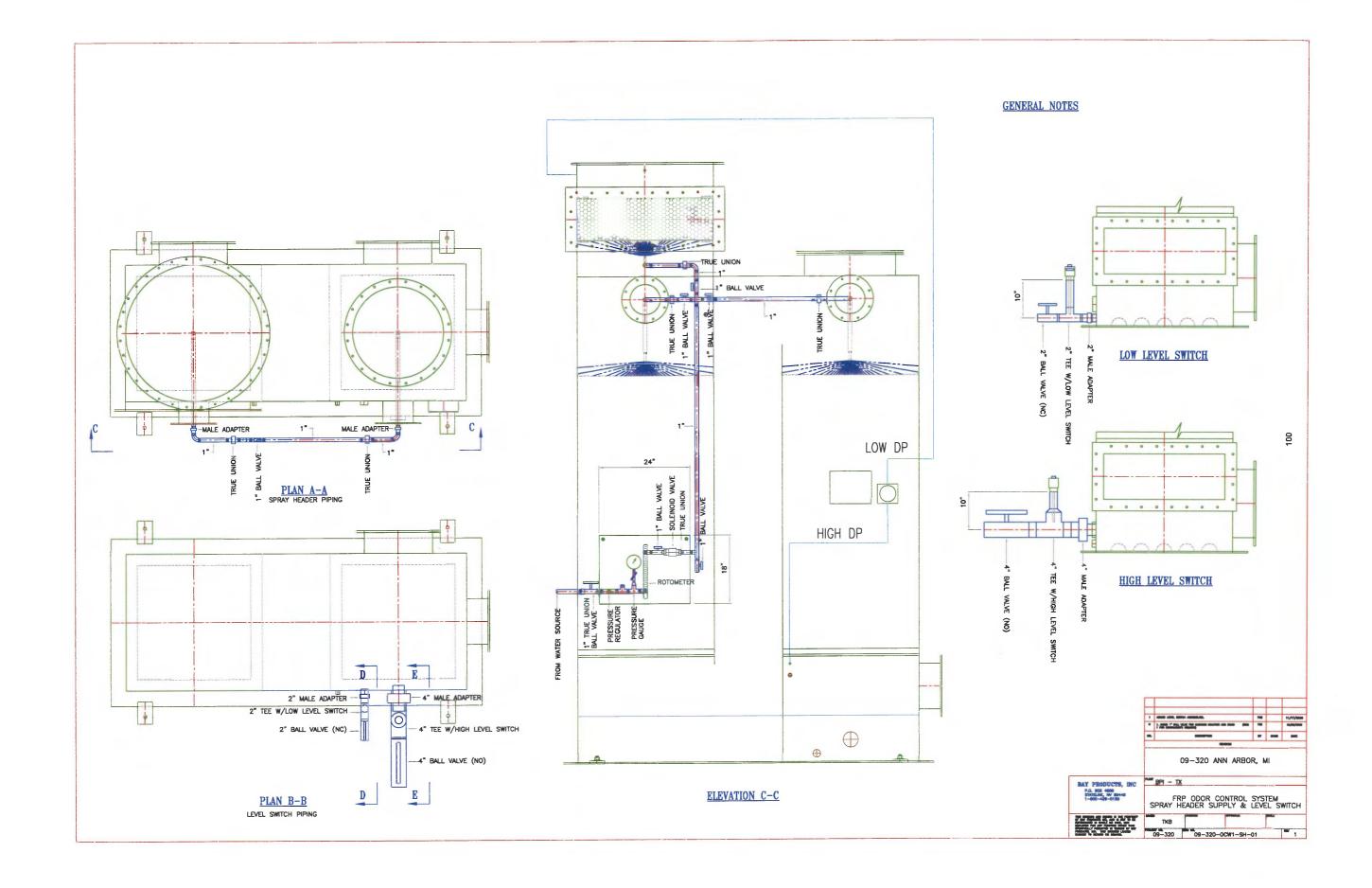
Mounting: FRP bracket on the vessel sidewall

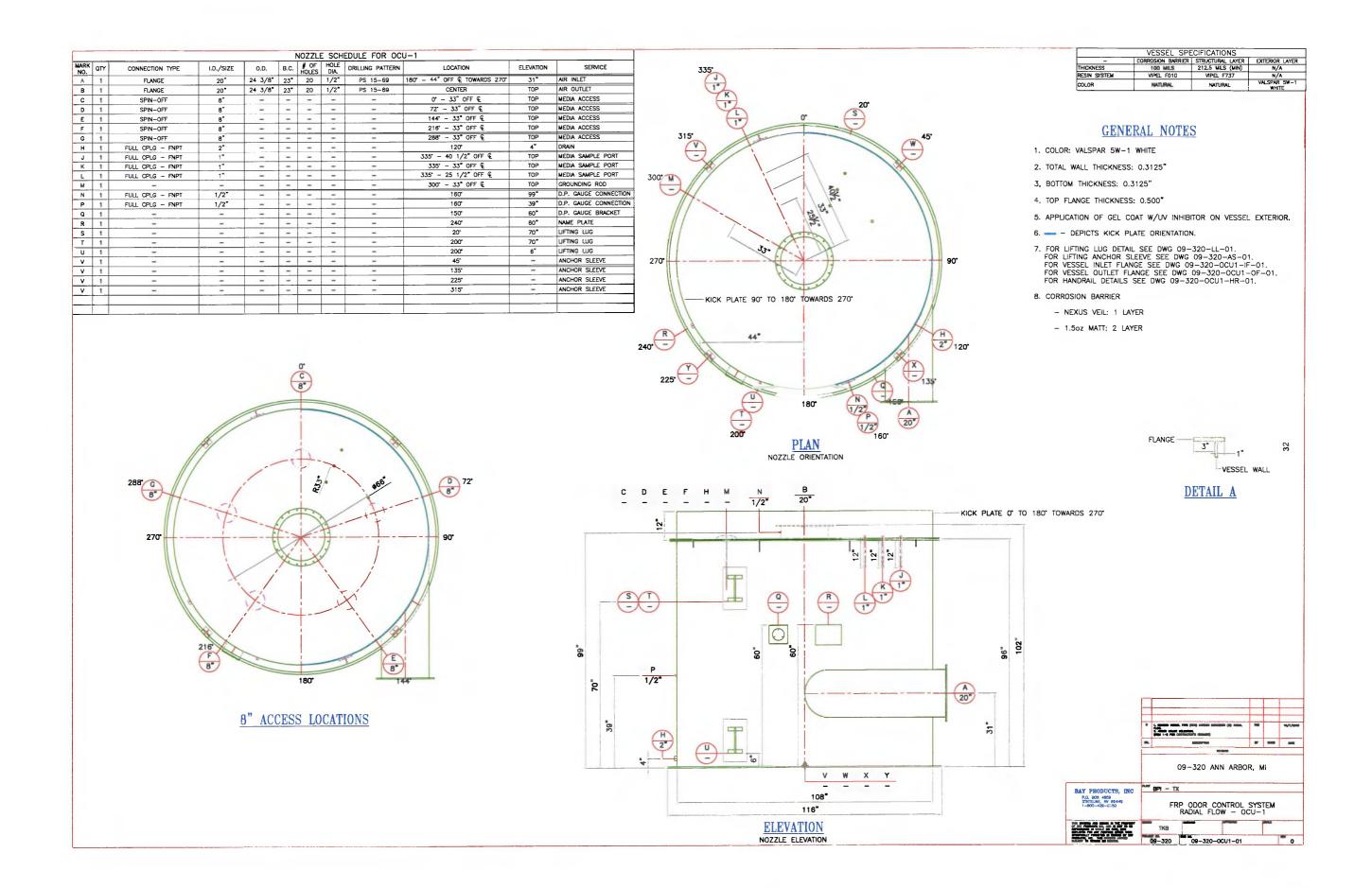
316 stainless steel fasteners

Connection: PE MPT connectors

Polypropylene tubing







# Question # 10 Supporting Information

#### ODOR COMPLAINT SUMMARY 2015

09/30/15

DATE	TIME	CALLER	RESPONSE	SUPERVISOR	FINDINGS
01/13/15	9:07 a.m.	Towsley Aug Falls	9:15 a.m.	KES/JZ	Odor from soaking tub drain near bedroom and bathroom area. Recommend adding water to drains.
02/17/15	1:00 p.m.	Towsley, Mr. Spencer	1:05 p.m.	JM	Went to Towsley, did not find odor. Mr. Spencer said it smelled more like garbage than sewage.
04/09/15	9:20 p.m.	Towsley, Min Spender		LR	LR found four exhaust fans running in the SHB truck load out garage, did not smell odor but shut fans off.  Called Mr. Spencer back at 10:20 p.m.
04/13/15	9:42 a.m.	Towsley, Maspenser	9:55 a.m.	JZ	DP and JZ went to both Towsley Dr. and Starks Blvd. Odors seem to be coming from AA Township lift station.  Was referred to AA Township, Rick Judkins to follow up with Mr. Spencer.
04/14/15	6:50 a.m.	St. Joseph Hospital, Bernie	7:00 a.m.	LR	AW and RB went and found dead deer smell by river but nothing from plant.
04/29/15	7:50 a.m.	St. Joseph Hospital, Owight	8:00 a.m.	LR	Cake truck had loaded before 7:00 a.m. AW went to hospital and found no odor, reported back to JM.
05/01/15	2:24 p.m.	Email to EK/Eastwood Terrace Apts.	2:35 p.m.	JZ	JZ and MK observed location and found strong fertilizer being applied to fields nearby. Called office and spoke with Ms. DeTavernier at 3:45 p.m.
05/08/15	7:15 a.m.	St. Joseph Hospital	7:35 a.m.	CA	Inspected hospital grounds, parking lot, spoke with several people. No odor detected.
06/24/15	7:50 a.m.	St. Joseph Hospital Dwoll Numerous odor complaints	8:10 a.m.	CA	CA and AW inspected hospital grounds and spoke with nurses outside. No odors detected.
07/06/15	2:26 a.m.	St. Joseph Hospital, Joe	2:15 a.m.	CA	CA did not notice any odors out of the ordinary. FP closed all the doors on the SHB.
07/09/15	11:32 p.m.	St. Joseph Hospital, Corey Williams		KW	Odor from 9:15-10:15 p.m. but reported after the fact. NJ and TK noticed odor at plant around 8:45 p.m. Running centrifuge that night.
07/20/15	5:55 p.m.	Towsley, Mr. Spencer	6:00 p.m.	JZ	Inspected AA Township lift station, no odor detected. Lighter fluid odor two doors down from Spencer's.
07/22/15	7:30 a.m.	St. Joseph Hospital, Complaints from other individuals	7:35 a.m.	TG	JP and JD went to hospital and observed no odor out of ordinary.
08/02/15	5:00-5:10 p.m. MULTIPLE	Towsley disconnection and two others	5:05 p.m.	JZ	Went by AA Township lift station, immediately smelled septic wastewater odor while standing in the roadway by the station and on top of the station itself. Drove over to Towsley Drive, smelled same odor as the road went downhill in elevation. Received multiple complaints from Towsley as of 7:45 p.m. Left two voicemail messages on Rick Judkins' cell phone.
08/16/15	2:15 p.m.	Towsley, Tow	2:25 p.m.	JZ	JZ and JP smelled slight odors by AA Township lift station and sanitary manhole covers.  AA Township also notified.
	5:15 p.m.	Towsley, Mike Leon	5:15 p.m.		
09/01/15	1:05 p.m.	Towsley, Mass Spencer	1:15 p.m. 3:05 p.m.	JM	JM, JP and DMC went to AA Township lift station and Towsley, did not smell odor. Went back out on second call, noticed intermittent and brief raw sewage smell when slight breeze picked up. Not sure of source, need joint investigation to determine.
09/06/15	4:35 p.m.	Towsley, Mr. Spencer	4:40 p.m.	JM	JM went to AA Township lift station and Towsley. No odors found.
09/07/15	2:30 p.m.	Towsley, Masspencer		JM	JM and MK went to AA Township lift station and Towsley. No odors found.
09/08/15	2:00 p.m.	Towsley, Massapences	2:00 p.m.	JZ/CA	JZ and CA went to AA Township lift station and found no odor. Went to Towsley, smelled intermittent and brief stagnant water odor. Mrs. Spencer mentioned floodplain or swamp west of property and masking agent smell.
09/10/15	7:50 a.m.	St. Joe Hospital	8:00 a.m.	TG	KS and TG went to hospital and found no odors. Noticed odor by WCC Fitness Center on way to hospital.  Investigated on the way back but no odors found.
09/15/15 09/16/15	3:45 p.m.	Missed call from Towsley, Missed call		TG	Called Mr. Spencer to apologize for missed call, no odor problem at this time. Asked him to call if it happens again.
09/17/15	5:04 p.m.	Towsley, Mrs. Spencel	5:10 p.m.	CA	CA and MK went to Towsley and did not smell odor. Only noticed smell of freshly cut grass at time.
09/18/15	7:20 p.m.	Towsley, Maspencer	7:50 p.m.	JM	JM went to AA Township lift station and Towsley, found no odor.
09/21/15	11:16 p.m.	St. Joseph Hospital, M. William	11:20 p.m.	KW	KW and TK went to hospital, found stagnant or grey water odor at entrance of hospital. Went around hospital, did not find odor in other locations. Returned to plant at midnight, noticed similar odor by the West Plant primary and secondary tanks (new West Plant not yet in service).
09/28/15	10:05 p.m.	Towsley, M. Spensor	10:20 a.m.	JZ/KS	KS and JZ went to Towsley and AA Township lift station, only smelled lawn chemical from truck spraying grass that dissipated further down the road. Walked areas adjacent to plant, smelled briefly odor of raw wastewater near #11 primary tank. By the time they walked by #12 tank and in other direction, could not find odor.
10/1/2015	9:00 a.m.	Discussed concerns, where we have been			g for next year.
10/8/2015	1:15 p.m.	d 1175 Towsley Lane		JM	JM/JC went to investigate found no odors. AV guy on site says he is there 8-9 times a year and has smelled it.  All three smelled nothing at this time and walked around the entire property.
10/11/2015	6:35 p.m.	Towsley, Towsley,	6:45 p.m.	JZ	JZ/TK left WWTP, got a whiff on driveway before bridge.We drove slowly down Towsley. We could not smell anything as we went passed 1267. We slowly continued down Towsley and TK caught a light, momentary wiff of a H2S / raw wastewater smell in front of Mr. Spencers driveway. I did not smell it. We went the rest of the way down Towsley and

					neither of us smelled anything further.
10/11/15	10:10 p.m.	Towsley, (In Spence)	10:15 p.m.	KW	KW and TK drove entire length of Stark Strasse, no odors. Halfway to Mr. Spencer's got a smell of odors, stopped vehicle and got out to tracksource of the odor. However, the odor was gone as quick as it was detected. Drove the rest of road and stopped and walked around the Spencer property along the roadway. There was no air movement.
10/14/2015	3:40 p.m.	at St. Joe's Hospital	3:50p.m.	JM	JM and AW went to hospital to investigate terrible odors at the hospital entrance. They could not smell anything.  Also, drove around the entire St. Joe complex still no odors found. Did smell a freshly killed skunk in the road on Dixboro just north of Huron River Drive.
10/20/15	11:00 p.m.	Towsley, Mass paneers	11:20 p.m.	KW	KW and NS investigated could only smell wet leaves at it had rained earlier.  property, a strong odor of fertilizer was present. This extended about 30 yards past Mr. Spencer's property.  There were not any sewage or ammonia odors present on Towsley Lane.
10/21/2015	3:55 p.m.	Towsley, M. Spences	4:10 p.m.	JZ	IZ/JP drove down the road with windows open and could not smell any raw wastewater smell. We encountered Mr. Spencer walking along Towsley Lane near the wooded lot. JP and I got out of the truck and meet Mr. Spencer when he got in front of 1234.  While talking to him there, he would occasionally state "there it is, can you smell it now". The smell appeared intermittent to him.  JP and I could not smell anything.
10/24/2015	11:47 a.m.	Towsley, Man Ominger		JZ	Mr. Orringer said he was out for his daily walk along Towsley and could smell something in the "valley" area. I asked if it was a constant odor throughout the area or if it was localized. He said it was localized in front of Mr. Spencers house along with at the base of the hill. He stated he usually can detect the odors on calm no wind days like today.  JZ only one at WWTP so checked WWTP found no sources of odors.
11/4/2015	11:25 p.m.	2973 West Clark Road, (Malorata)	11:35 p.m.	TG	TG and DMC took a company vehicle and a gas detector out to the location. We circled the area several times and also circled through St. Josepshs hospital and could not detect any odor.
11/10/2015	7:10 p.m.	2973 West Clark Road, Colores	7:20 p.m.	JZ	Deloras called stating she was smelling a strong odor of sewage in the air since 4pm this afternoon and that she could smell it as she crossed over the Dixboro bride a few hours ago. She said she had been told to call us when she smelt anything. I got in the van and drove to the apartment complex which is located on the other side of St. Joes hospital. I had the window open during the drive and could not smell any unusual odors on the drive.
11/14/2015	11:05 p.m.	Towsley, Massesses	11:15p.m.	TG	Mr. Spencer reported that after returning home from an evening out that he could smell what he described as a terrible, rancid, rotten egg smell and that it is disgusting. TG & NJ traveled to the area to investigate the reported odor. They drove up and back down Towsley Lane but could not detect any odors. All of the doors at the plant were closed and there was no obvious smell coming from anywhere in the plant.
11/25/2015	7:36 a.m.	Debra Pinals▶		JM	I have recently started moving to the Ann Arbor area and purchased a home near St. Joe's Hospital. Since that time it has come to my attention that the wastewater treatment plant nearby gives off an intolerable odor on many days, and the wind blows it either toward the hospital or toward the neighborhood that I now live in. This is extremely distressing. Can you please advise me on the situation with the sewage plant and what is being done to address this terrible issue
11/29/2015	5:30 p.m.	Della Dipietro	5:35 p.m.	JM	She stated that she wanted to make sure that this call was logged. I assured her that I would log it.  I drove down by the dam and got out of the truck and walked around the area. I could not smell anything.
12/11/2015	10:00 p.m.	2973 West Clark Road,	10:05 p.m.	TG	Dolorus called and indicated that while driving home at 9:10 p.m. she could smell a strong odor of sewage after turning onto Dixboro road and had that odor all the way home to her address on West Clark road. I told her that I would go out and investigate the problem and thanked her for her call. She indicated that she would keep calling until this problem is fixed. I took a company vehicle and a gas detector out to the location. I circled the area several times and also circled through St. Joe's hospital and could not detect any odor.
12/14/2015	1:40 p.m.	1267 Towsley,	1:50 p.m.	MI	JM/NN responded to call that Ms. Lowe could smell sewer. I told her that I would investigate it. She told me that she wanted the call documented and I assured her that it would be. Verifed all plant doors closed and no odors on site. Drove to Ms. Lowe's only odor identified while walking around her property were the 2 large pines trees in front of her home
12/23/2015	9:19 a.m.	Qella Dipletro		CE investigated	Ms. DiPietro reported a "very strong odor" while crossing the Dixboro Road bridge over the Huron River.  There were no odors in the area of the bridge but there were sweet smelling odor in the area of the Heartland Health Care Nursing  Home on E. Huron River Drive. There were some odors at the Raw Sewage Lift Station and along a portion of the Railroad track swale  west of the Lift Station. However, that odor did not reach the area of the Dixboro Bridge at the time of this odor investigation.  All of the doors at the plant were closed and there was no obvious smell coming from any other location at the plant.
12/28/2015	10:54 a.m.	Della Dipletao	11:05 a.m	JM	Ms. Dipietro reported to Deloras that there was a terrible raw sewage smell as she was driving over the Dixboro bridge.  After verifying that all of the plant's doors were closed (and they were) JM toured the plant to try to detect any odors. JM could not detect any odors outside of any of the buildings. Then JM drove across the bridge and back with the windows open. JM could not smell anything on either pass across the bridge.

## ODOR COMPLAINT LOG 2016

DATE	TIME	CALL FROM	PHONE NUMBER	SUPERVISOR	COMPLAINT	RESPONSE/INVESTIGATION RESULTS	WIND
1/4/2016	12:48pm	Della Diflictyo	248-534-5830	Zabel	Terrible raw sewage smell while driving over Dixboro Road bridge	Responded immediately. Wind blowing toward plant from bridge as evidenced by snowfall direction. No unusual odors found at the plant or on the bridge.	N 8 mph
1/5/2016	7:50am (	St. Joe Mercy Hospital	734-712-3375	(Goodnight)	Dwight was informed of a sewer smell at the hospital. Did not know where at the complex.	Left WWTP immediately. Walked path along river from WCC to east hospital entrance. Drove around entire complex. No odors detected. Cake truck loaded from 5:45-7:00am with doors closed. No unusual odors present at plant or from cake loading.	0 mph
2/1/2016	8:45pm	St. Joe Mercy Hospital	734-712-4090	Goodnight	Corey was informed of sewer smell at hospital. He had smelled it by powerplant near the laboratory area.	Left plant immediately. No odors noticable at WWTP. Walked around the powerplant area and the entire hospital perimeter several times. No odors detected	0 mph
3/18/2016	8:34am	St. Joe Mercy Hospital	734-712-4090	Weinman	Don reported strong open sewer smell.	7:50am cake truck arrived to load. No odors detected when we left plant. Walked from WCC to east hospital entrance, no odors detected. Drove around perimeter, found slight odor on NE side of hospital that quickly dissipated. Found manhole in grass N of hospital road, open sewer smell downwind of manhole. Will check when future complaints are received.	0 mph
3/20/2016	9:00pm	2973 Clark Rd	734-645-7043	Goodingh	Deloras reported that she could smell sewer at her residence (Eastwood Terrace Apartments).	Immediately left WWTP. No odors found at apartment. Asked another resident if they has smelled anything. They reported they had been in and out several times and had not smelled any odors.	0 mph
3/30/2016	9:20am	Della DiPietro	248-534-5830	McGinnis	Della reported odor on north side of Dixboro bridge.	Left immediately and took Oda Logger. Meter read zero for entire travel time. Saw four people at park lot under bridge, they had been there for 30 minutes and had smelled nothing while there.	ENE 0-6 mph
4/14/2016	11:30pm	2973 Clark Rd	734-645-7043	Welnman	Reported sewer smell lasting 30 minutes from Dixboro Road bridge all the way to her residence.	Left immediately and took a gas meter. Meter read zero for all parameters. Only odor found was a skunk smell in in the apartment complex. At WWTP all doors closed, faint sewage odor at retention building. 20 yds away no odors.	0 mph
4/18/2016	1:54am	2973 Clark Rd	734-645-7043	Goodnight	Reported sewer smell at residence. So strong she had to close her windows.	Left immediately and took a gas meter. Meter read zero for all parameters. WWTP had all doors closed and no unusual odors detected.	0 mph
4/18/2016	8:30am	St. Joe Mercy Hospital	734-712-4090	Anderson	Reported odor	Checked plant for odors. None detected on gas meter. 8:45am left plant checked all around hospital. Gas meter read zero for all parameters. Cake truck left site five minutes after call came in.	0 mph

6/25/2016	9:16pm	2973 Clark Rd	734-645-7043	Goudnish	Reported strong sewage odor while crossing Dixboro Road bridge.	Message left on cell phone, returned call as soon as cell service was obtained after coming out of WWTP buildings. Left immediately and took a gas meter. Noted sewage odor next to Retention Building and meter read 2.0 ppm for H2S at WWTP gate on way out. Stopped at several places on way to and on Dixboro Road bridge, did not find any odors and meter read zero for all parameters. Did not find any odors on return trip to WWTP and meter read zero for all parameters, including at WWTP gate. All WWTP doors were closed and no unusual odors.	0 mph
7/11/2016	8:28am	WCC	via Cityworks		Reported strong sewer gas smell permeating the air around campus between 6:30-7:00am	Left @8:42am with Oda Logger, found no odors and meter read zero for all parameters. WWTP doors were closed, slight odor within 20 yds of Screen & Grit Building only.	0 mph
8/24/2016	7:18am	St. Joe Mercy Hospital	No number	Tabel	Reported receiving sewage smell complaints for past two days.	Message left on cell phone @7:18am, heard about 9:00am. Left @9:05am and drove around St. Joes with windows down. No odors detected in the plant, on the way to St. Joes, or on road surrounding the hospital. Spoke with two people jogging and another cutting the grass, none had smelled any odors. All WWTP doors were closed and no unusual odors.	N 3 mph
9/9/2016	11:50am	Della DiPietro	248-534-5830	Anderson :	Reported strong sewer odor along N. Dixboro.	Left immediately with gas meter. Did not find any odors and meter read zero. Spoke with three people fishing at Geddes Dam for past two hours, none smelled any odors. Closed one door on Raw Sewage Lift Station after it was found to be open.	NE 0-5 mph
9/15/2016	12:40pm	m•lia DiPietra	248-534-5830	Zahel	Reported smelling strong sewer odor for past 20-25 minutes along N. Dixboro Road. Told her I'd be right out to investigate & offered to meet her where she was smelling odor. She declined and asked if I was recording this complaint; I told her I was.	Left with gas meter @12:45pm, smelled nothing out of the ordinary exiting the plant, along Dixboro Road, or returning to the plant. Walked around the foot of her driveway with gas meter, which detected nothing. Spoke with person eating lunch in car parked on other side of the RR tracks downstream of the dam. She said she had been there 15-20 minutes and smelled no odors. Closed one door on Screen & Grit Building after it was found to be open; walked through S&G and on Retention Building roof with the gas meter and detected nothing.	W 8 mph

9/21/2016	8:20am	Bill Ghrist	via Cityworks	Weinman	Reported air has a fecal matter odor to it.	Left @8:35am to investigate campus, spoke with grounds	0 mph
3,21,2010	J.200111	wcc	vid City Works		neps. ted dir has a recar matter odor to it.	keeper who said he had been out all morning and had not	o inpii
		l''ec				smelled any sewer/fecal matter odors. Walked the path	
			1 1			between the hospital and fitness area of WCC, noted odor	
			l I				
			I I			of lime stabilized biosolids within 15 yds of observation	1
						deck only. Went around entire campus and hospital, no	I .
			l I			other odors found. Only open doors at WWTP were truck	1
			1			bays to load lime stabilized biosolids. No odors present	
						at the plant before or after the odor complaint was filed.	
9/25/2016	7:00pm	Della DiPietro	248-534-5830	Zabel	Reported smelling sewage while driving south	Left immediately with gas meter. Did not find any odors	N 5 mph
					on Dixboro Road at Geddes Road.	at intersection of Dixboro Road and Geddes Road; gas	
						meter detected nothing. Location of the odor complaint	I
			1			was upwind of the WWTP. One alcove door was open at	I .
						Screen & Grit Building, no odors detected.	
9/27/2016	11:14pm	Griswold	via Cityworks	Goodnight	Reported strong sewer smell while driving over	Left immediately and took the gas meter. Found strong	0 mph
, = , = = 3					Dixboro Road bridge with windows up.	skunk odor at south end of the bridge only, gas meter read	
					- made made man mindows api	zero for all parameters. All WWTP doors were closed and	
			1 1			no unusual odors.	I .
9/28/2016	12:20pm	mili cisua.	via Cityworks	Constitution.	Reported moderate odor.	Left immediately with gas meter and drove around	NNE 3 mph
9/26/2016	12.20pm		via Cityworks	Mineraci	Reported moderate odor.		MINE 3 MPH
		wcc				campus. Asked two students if they had smelled anything,	
			1 1			both said they had not. Gas meter detected nothing along	I .
			1 1			Huron River Drive or around campus. All WWTP doors were	I .
						closed and no unusual odors.	
10/5/2016	7:20pm	Della DiPietro	248-534-5830	Cabella	Reported sewage smell on on N. Dixboro Road.	Left immediately with gas meter. Found light wastewater	0 mph
						odor coming across bridge to intersection of Dixboro Road	
			1			and Geddes Road. Stopped on north end of Old Dixboro	
						Road and at park entrance by Geddes Dam, did not find any	
					I	odors; gas meter detected nothing. Found slight	
			1			wastewater odor on roof of Retention Building; all hatches	
						were closed.	
10/13/2016	10:00pm	Anonymous	via Cityworks	(Weinman)	Reported smell of rotten eggs/sewer gas at	Left @11:20pm, drove around Whole FoodsMarket with	0 mph
,,		,			Whole Foods Market, 3135 Washtenaw Ave.	gas meter. Did not find any odors as described. One alcove	Jp
					Stated odor has been going on since summer.	door was open at Screen & Grit Building, no odors found.	
10/14/2016	7:20am	Dwight	734-712 3456	Sandore	Indicated a person reported odor on SE side	Left @7:35am, drove around hospital. Did not find any	0 mph
10/14/2010			734-712 3430	Squincis	·	·	O mpn
		St. Joe Mercy	]		of the hospital complex.	sewage odors; did find organic odor between the hospital	
		Hospital				and the natural area between the bike path and the road.	
		1				Also found musty organic odor from nearby farm. One	
						alcove door was open at Screen & Grit Building, slight	
						odors present downstream of headworks.	
10/19/2016	9:00am	Dwight	734-712 3456	Zabel	Reported wastewater odor by the Materials	Left immediately with Oda Logger, stopped several times	0 mph
		St. Joe Mercy		•	Center.	on road around St. Joes. Got to Materials Center @9:15am,	
		Hospital	I .			walked around entire area with meter and only odor	
						found was freshly cut grass. All WWTP doors were closed	
						and no unusual odors.	
		•			•		

11/6/2016	7:10pm	gan pratio	248-534-5830		Reported smelling something bad on North Dixboro Road by the bridge. Asked if odor was a raw wastewater, septic or chemical smell; she said she did not know, just that is was strong and smelled "real bad". I told her I would investigate. She said to make sure I documented her call.	Left immediately with gas meter. Drove across the bridge to the north side with the windows open. Walked on north end of bridge and near the park entrance by Geddes Dam. Did not find any odors and gas meter did not detect anything. All WWTP doors were closed and no unusual odors.	0 mph
11/7/2016	7:10pm	Della Dipietro	248-534-5830	pell)	Reported smelling bad on North Dixboro Road by the bridge. Says prevented working outside. Says no one answered phone and no one called back.	WUS says never received call, call logs also show no calls.	Not available
11/9/2016	7:16pm	Della DiPietro	248-534-5830	Anderson	Reported smelling something bad on North Dixboro Road by the bridge. I told her I would investigate. She said to make sure I documented her call.	Left immediately with gas meter. Drove across the bridge to the north and down to the park entrance by Geddes Dam with the windows open. Did not find any odors and gas meter did not detect anything. All WWTP doors were closed and no unusual odors.	S 2 mph
11/15/2016	9:30am	Anonymous	via Cityworks	Zabel	Smell of rotten eggs that permeates buildings at WCC - strongest before 8:00am.	Left a 9:45am with Oda Logger, drove around WCC lots with windows open. Did not find any odors and gas meter did not detect anything. Walked around the area with Oda Logger, same results. All WWTP doors were closed and no unusual odors.	S 3 mph
11/16/2016	6:48pm	Craig Hupy	734-657-1420	Zabel	Caller reported smelling odor on North Dixboro Road by the bridge.	Left at 7:02pm with Oda Logger, drove to north end of Old Dixboro Rd. and walked length of bridge south with meter. Smelled raw sewage on north side of bridge. Oda Logger detected nothing. Upon return checked EQ/Retention wastewater smell, not any stronger than usual.	S < 1 mph
11/16/2016	7:41pm	Oella Dipietro	248-534-5830	Zabel	Caller reported smelling odor on US23 N ramp at Geddes Rd. as well as area reported by Hupy.	Received call while typing up previous report, informed that bridge area had just been checked.	S < 1 mph
11/22/2016	8:25pm (	Onlin Orphotic-	248-534-5830	Anderson	Caller reported bad smell on N Dixboro Rosd by the bridge. I told her I would investigate, she said to make sure I documented her call.	Left at 8:35pm with gas detector from SHB with John Craig, neither of us could smell anything, nor could gas detector detect anything at bridge location. Also checked park entrance by dam and drove back with windows open. Both detected nothing, JC drove through the same area at time of call reported nothing at that time as well. Returned and checked doors at S&G and SHB. All closed.	0 mph
11/27/2016	7:57pm	Della Dipietro	248-534-5830	Anderson	Caller reported bad smell in center of N Dixboro Road bridge. I told her I would investigate, she requested her complaint be logged.	Left around 8:05pm with gas detector from SHB, checked doors at SHB, all were closed. Drove across bridge slowly, detected no smell, nor by dam or on the way back.  Detector also detected nothing.	SSE 5 mph
11/30/2016	7:22am	St. Joe Mercy Hospital	734-712-3456	Zabel	Caller reported someone else noted an odor near the outpatient surgery center.	Keith and Jeff went out at 7:30am. Drove around hospital and got out at several places. Oda-logger detected no H2S. Several places we smelt an unknown organic scent. Very slight. One location had "chemical" scent, like porta-potty. All plant doors were closed.	N 0 mph Few gusts.

## ODOR COMPLAINT LOG 2017

DATE	TIME	CALL FROM	PHONE NUMBER	SUPERVISOR	COMPLAINT	RESPONSE/INVESTIGATION RESULTS	WIND
2/24/2017	6:05pm	(voice message)	248-534-5830	Anderson	Smelled sewage odor while driving over Dixboro Road bridge at the top of the hill	Responded within 15 minutes. No odors observed or detected by meter at top of the hill. No odors observed or detected by meter at manholes on north side of river near the dam.	0 mph/Calm
7/4/2017	6:06pm	(voice message)	248-534-5830	Anderson	Smelled sewage odor at north end of Dixboro Road bridge at the top of the hill on 7/3/17 and while kayaking on the river on 7/4/17.	Responded within 15 minutes. No odors observed or detected by meter at top of the hill. No odors observed or detected by meter at manholes on north side of river near the dam.	0 mph/Calm
7/4/2017	6:21pm	voice mail	248-534-5830	Anderson	Smell was coming from the top of the hill on N Dixboro at her home on 7/3/17. She also stated that she smelled sewer while kayaking on the river on 7/4/17.	NF and Anderson took gas meter to location of odor complaint.  No odors observed or detected by meter. Proceeded to the dam on  N Dixboro w/gas detector, checked manholes, no odors observed  or detected by meter.or detected by meter.or detected by meter.	0 mph/Calm
7/23/2017	8:57pm	(voice message)	248-534-5830	Kilburn	Smelled sewage odor on side of her house down toward the river.	Responded within 35 minutes. Spoke with Mr. and Mrs. DiPietro, they could no longer smell the odor. No odors observed or detected by meter from the house to about 200 feet toward the river.	0 mph/Calm
8/1/2017	8:46pm	1102 Townsley (text)	734-395-0212	Effburn	Absent from report	Went to location with gas meter, no odor observed or detected by meter, asked people at location if they smelled anything as well and they had not. Checked air at a few storm drains but meter detected nothing. Left a voicemail.	14 mph SW
8/10/2017	8:11am	4800 Huron River drive.	Cityworks	Kilbum	Mild sewer gas smell	Went to location, no odor observed or detected by meter, talked to members of the public and they noted the same.	0 mph/Calm
8/29/2017	6:37pm¶	Delta DiPietro	248-534-5830	Anderson	Odor on west side of US 23 overpass on Geddes Rd. Strongest on west side of overpass near Concordia, but detectable on east side as well.	Went to location. No odor observed or detected by meter.	0 mph/Calm
9/1/2017	11:30am	Della DiPietro	248-534-5830	Anderson	Faint smell reported on the bridge over the river.	Went to location. No odor observed or detected by meter.	4 mph SSE
9/1/2017	8:30pm	Della DiPietro	248-534-5830	Zabel	Smell on US 23, noticed as she was driving.	Observed odor from Retention Building until passing over the bridge but could not smell it on US 23, Old Dixboro, New Dixboro, or Geddes.	7 mph ENE
9/2/2017	11:00am	Della DiPietro	248-534-5830	Anderson	Smell on Dixboro Bridge over the river.	Went to location. No odor observed or detected by meter. Smelled faint odor as driving back, at or near the Retention Building.	1 mph NNE
9/10/2017	6:35pm (	Della DiPietro	248-534-5830	Zabel	"Sewer smell" on US 23 near Geddes Rd.	Went to location with windows down, no odors observed or detected by meter. Asked person arriving for work if he smelled anything and he said he did not.	0 mph/Calm
9/10/2017	9:03pm	Gury Kade	734-678-3052	laworski	"Sewer smell very bad" at Dixboro & Geddes	Went to location @9:20pm, observed a brief odor on the way. Called called Mr. Kade when they reached his driveway and spoke with him directly. He said that he still smelled the odor and it was a "a burning smell that he could feel in his lungs." Told him that we do not burn anything at the WWTP. Afer meeting, walked up and down the street in attempt to observe odors. Only odors of note were the smell of the river by the dam and a wood-like odor about halfway between Mr. Kade's home and the dam. Manholes along Dixboro	0 mph/Calm

						had no observable odors coming from them and could not dtect anything by meter. While returning to the plant, again noticed the musty smell to the plant we again noticed the musty smell near the intersection of Dixboro & Huron River Drive.	
9/11/2017	10:00am	4800 Huron River Drive	Cityworks	Zabel & Weinman	"Sewer gas small parking lot 4"	Went to location. No odor observed or detected by meter. Talked to group of employees of employees setting up a tent and they stated they had not smelled anything all morning.	2 mph ESE
9/12/2017	9:40am (	121 N. Dixboro	None provided	Weinman	Smelled strong odor	Drove to Mr. Kade's residence, observed strong smell at plant gate but not elsewhere. Talked to Mr. Kade and he said the smell had dissapated but was strong earlier. Explored area with gas meter and detected nothing. Mr. Kade also mentioned chemical smell over the weekend and we informed him the plant access road was repaved then.  Offered him a tour to track down or identify the odors he smelled to see if it was coming from a plant process.	4 mph N
9/14/2017	8:43am	Bernie	None provided	Jaworski	Smell like it coming from sewer plant	Went to location with KES to investigate. KES walked the river path, no odor observed. Drove through parking lots and looped around hospital, no odor observed or detected by meter.	0 mph/Calm
9/22/2017	11:10pm	Qelia DiPietro.	906-399-3146	Jaworski	Foul and slightly metallic smell around house like cow manure but worse	Went to location, no odor observed or detected by meter. Checked manholes up andf down the down the road including those along N Dixboro. Only odor observed was the smell of the river by the dam Asked person fishing if he noticed a foul smell and he said he had not.	0 mph/Calm
9/23/2017	9:10am	(аданиру)	734-657-1420	Zabet	Craig Hupy called & said he could smell the plant from the fitness center next to St. Joe's Hospital. He said it smelled like he was standing in the middle of the plant.	Went to fitness center, no odors observed or detected by meter. On way back to plant, smelled raw wastewater adjacent to the Retention Building inside the plant. Noted a light raw wastewater odor at like that near the Retention Building at Dixboro Rd and Huron River Dr while driving into work that morning.	0 mph/Calm
10/6/2017	10:00am	Oalis Dipierra	None provided		smelled a strong odor	Weinman & KES noticed no odors near rentention bldg near plant gate. At the intersection of Huron River Dr, KES could smell light sewage odor. Headed N on Dixboro and odor quickly went away. Investigated the bridge/dam and asked pedestrian if he could smell an odor & he could not. Odor continue to linger at intersection of Huron River Drive. Odor were notice near manhole (non-vented) on Old Dixboro.  Possible increase in flow the plant is receiving today due to rain water/infiltration water pushing gasses up causing odors to be more prevalent.	0 mph/Calm
10/8/2017	6:45pm	Applia Dipretto	248-534-5830	Tabel	Odor reported on Dixboro over bridge	Noticed some odor in plant from the Retention Building. Caught brief smell on Dixboro Rd, nothing detected by meter. Pedestrians walking smelled brief light odors periodically on previous walks.  Screen & Grit door was partially open due to H2S build-up in the alcove.  Wrote work order for alcove air fan problem to be fixed. After investigation drove around Screen & Grit, no odor observed.	0 mph/Calm
0/10/2017	2:20pm	pella DiPietro	None provided	Anderson	Sewer smell at her home and driving over the bridge on Dixboro	Went to go investigate, noticed a slight oder over Dixboro bridge that did not last very long. At 121 Dixboro, observed typical fall odors like decaying leaves and damp wood. No odors observed at the dam.  Asked citizens if they smelled anything in the last hour and they said they had not. Noticed slight sewage smell over Dixboro bridge and at the intersection of Dixboro Rd & Huron River Dr,	0 mph/Calm
10/12/2017	6:40pm	Carambia	734-657-1420	Zabal	Mr. Hupy said he could smell the plant from the fitness center next to St. Joe's Hospital	Noted strong odor from Retention Building inside plant outside of the Administration Building. Drove to fitness centerr with window open Noticed a light smell like the Retention Building at the intersection of Huron River Dr & Dixboro. No odor observed at fitness center. On way back to plant, did not observe odor noticed a few minutes prior. Off site odors appear to be intermittent.	NW 2.0 mph

					Building over the Dixboro bridge. No odor observed at N Dixboro Rd.  One staff member did not smell anything on his way in but another observed a slight odor when he arrived @ 8:50pm. Retention Building had "normal" smell inside the plant.	
10/22/2017	8:45am	Rena Busch	734-276-5945	Sewer smells on Dixbor Rd near the plant	Noticed light Retention Building odor over Dixboro Rd bridge on way in to work work at 8:40am. Noticed strong odor near Retention Building inside the plant. Other staff members smelled light odors over Dixboro bridge.	0 mph/Calm
10/28/2017	5:25pm	Mark Ordinger  Towsley Estates	None provided An	Odor complaint	Plant doors and hatches closed at time of call. Investigated Towsley Estates, no odors observed or detected by meter.	12 mph SSW
11/3/2017	6:45pm	draig Hupy	734-657-1420	Mr. Hupy said he could smell the plant from the fitness center next to St. Joe's Hospital	Went to fitness center. No odors observed or detected by meter at fitness center parking lot. Noticed odor in front of Retention Building inside the plant.	0 mph/Calm
11/7/2017	6:36pm	grave Hugya.	734-657-1420	Mr. Hupy said he could smell the plant from the fitness center next to Washtenaw Community College	Went to location, observed light door upon entering the fitness center. Drove around parking lot and smelled no odor. Grit doors were found open, all other closed. Grit doors closed upon return to the plant.	0 mph/Calm
11/25/2017		Caller from St. Joe's Hospital S. Tower	734-712-4090	Smelled strong odor	At 7:55am, noticed strong odor and found truck driver had not closed bay doors after he loaded. At 8:09 S. Tower called about odor, I explained what I had found and told them the odor should disappear shortly.	0 mph/Calm
11/28/2017	3:40pm	Towsley Estates	734-668-1819	Horrible smell from plant that started a couple of days agao/smells like a dead animal.	Went to investigate. Upon arrival go quick whiff of a dead animal odor as we drove by a wooded area near the AA Township lift station.  Observed the dead animal smell as we walked around the wooded lot.  Between the wooded lot, township liftstation and plant we could smell anything when the wind direction was coming from the plant but could smell it when the wind swirled in the opposite direction.	8 mph SE with swirling gusts

ODOR COMPLAINT LOG 2018

DATE	TIME	CALL FROM	PHONE NUMBER	SUPERVISOR	COMPLAINT	RESPONSE/INVESTIGATION RESULTS	WIND
1/15/2018	8:25am <b>(</b>	personal distribution of the second	734-534-5830		Smelled sewage odor at her residence and at the intersections of "Plymouth Rd. and Geddes rd."	All doors and hatches were closed. Asked if they would be willing to meet to discuss the smell. Declined. JP and AW who came in did not notice the smell. Investigated intersection of Huron River Dr. and N. Dixboro and noticed no smell. Could not locate an intersection of Plymouth and Geddes. Believe she meant Huron and Dixboro. Manholes also had no odor. Gas Meter was normal except O2 was between 21.0-20.9 the whole time.	0 mph/Calm
2/27/2018	11:30am	Mail Grinco	734-395-3533	Anderson/Wellow)	Smelled like sewage when walking in Towsley Estate Residence 1175 Towsley LN.	All Doors and hatches were closed, staff in process of taking E4 pass OOS, and cleaning of E4 primary and final tanks had just started. CA/KW took city van to address, walked proerty and could not smell any odor. Mr. Orringer also said he could no longer smell the odor. The property listed is at a 45 degree angle from pass E4 with wind blowing that direction.	SSW 16mph
2/27/2018	3:45pm	Signature.	734-668-1819	Anderson	"Smelled like a pig farm" reported by his wife to him, over the phone.	All doors and hatches were closed, plant staff taking E4 pass OOS, cleaning E4 primary and final tanks had started that day, E4 primary cleaning had just finished at time of call. Had JC and MK start filling E4 with PEW so open tank was not an issue over night and to help with odor.	SSW 16- 20mph
4/29/2018	10:23pm	at St. Joe's Hospital	734-712-4090	Kijburn	Mr. Jones stated some of the people at the hospital smelled a sewage smell.	All doors and hatches were closed, verified by WUS on rounds at time of call. TK/NF took van to hospital, walked wooded area and parking lot, smelled no odor. Gas detector did not detect anything and H2s and CO were zero. Also checked at plant entrance.	0 mph/Calm
5/1/2018	10:01pm	-	734-395-0212	-	Mr. Spencer stated a strong smell was around his house. Not sewage but "like something from a paper mill."	All doors and hatches were closed, TK and AT can verify. TK/AT took city van to address, drove full length of road and drove back (dead end). There was a smell as described around Mr. Spencer's house, AT could smell it as well, also described as papermill smell. Gas meter for H2S and O2 was zero. Smell centered around a crop of trees by the address and dissipated a few houses past Mr. Spencer's.	NE 10mph
6/25/2018	8:45pm		734-534-5830		Caller reported a sewer like odor around her residence	All doors and hatches were closed. Al and WUS observed odor at front gate, no abnormal gas readings, odor was gone by bridge. Met resident, who lead them to where odor was strongest. Upon arrival there was no wastewater odor, just river. No abnormal gas readings. Walked property to same conclusion. Resident mentioned neighbor's septic field failed sometime in the last couple years and has not been replaced. Checked area near alleged septic field failure, including manhole, no odor or abnormal readings. Upon return, brief odor on Dixboro bridge.	Omph at plant, 5-10mph at residence
6/26/2018	7:08pm	- Company	734-534-5830		Caller reported a sewer smell from near her home	All plant doors and hatches were closed. Retention basin odor observed by front gate, no abnormal readings on gas detector. Odor was gone at the bridge before the plant gate. No odors present on arrival at caller's address. Checked manhole prior to dam, no odor or abnormal readings. Asked a couple bicyclers on the trail, they said that hadn't smelled any odors along the trail, including along the plant fence.	E 1mph

# Odor complaint

6/25/18

Monday, 6/25/18 at 8:45pm – Call received by NJ on WUS cell

Caller reported a sewer like odor around her residence.

Della Dipietro - 121 N. Dixboro Rd.

(734) 534-5830

Wind – calm (0.0 mph from E according to pics)

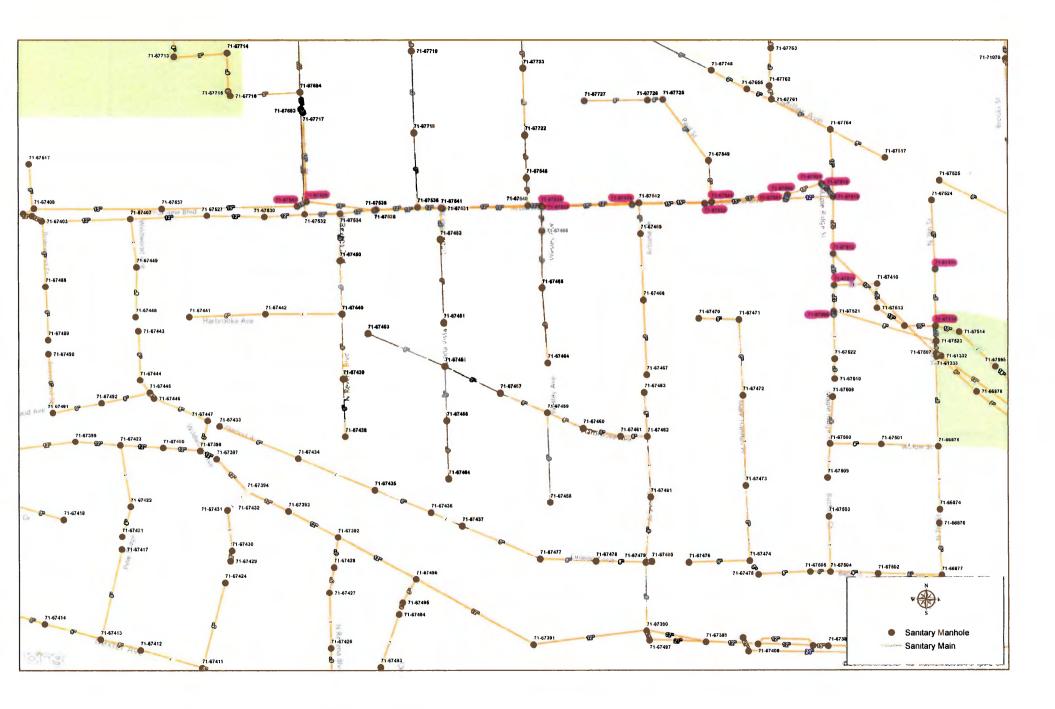
Wind out of the east 5-10mph at the residence home.

69.5 F, Partly Cloudy

All plant doors and hatches were closed, at the time of the call. I asked **Ms Dipietro** if he would be willing to meet me to discuss the smell, she accepted.

- AJ and I Left the plant @ 9:02pm. There was an odor observed by the front gate. No abnormal readings on the gas detector. Odor was gone at the bridge before the plant gate.
- Arrived at residence home @9:07pm. No odors present on arrival.
- Contacted Ms. Dipierro @9:09pm. She and Gary (her husband) came out to meet AJ and me. After a quick introduction, I asked where the smell was the strongest. She led us to a small covered walkway between the house and the garage. No odors noticed by myself, AJ or Della and Gary. No abnormal readings on the gas meter.
- After observing the covered walkway I asked if it would be ok if AJ ad I walked the property. She encouraged it and asked to let them know when we were done. The walk through the property revealed no odor related to wastewater and no abnormal readings on the gas meter. There was an odor near the river but it smelled like river water opposed to wastewater.
- After the walkthrough I knocked on door and told her our findings. I also mentioned we were going to check the manhole near the street and the dam area as well. At this point she mentioned that her neighbor's septic field failed sometime in the last couple years and has not been replaced. This could be part of the odor she was experiencing.
- Checked manhole prior to the dam, the area down by the dam and the area near the allegedly failed septic field. No odor or abnormal readings on the gas meter at any of those areas.
- On the way back to the plant there was a brief odor on the Dixboro Bridge. This dissipated quickly.
- AJ and I returned to the plant @9:30pm.

# Question # 11 Supporting Information



# Question # 13 Supporting Information

# **Background**

Historically, Scio has utilized nitrate addition (Bioxide) to reduce the formation of H2S within their Jackson Road pumping station's force main. This pump station is located at the northeast side of Jackson and Zeeb Roads. Scio ceased use of Bioxide in approximately 2008-2010. Scio discontinued use of the product because the treatment was reportedly found to be less effective than design expectations, and the product was found to create or exacerbate the existing presence of a floating layer of grease within the wet well which impacted the performance of mechanical equipment.

In 2014, a portion of the gravity sewer system located downstream of Scio's 3+ mile force main's discharge point (NE corner of Dexter Ave and N Maple Rd) was relined as part of an inflow and infiltration removal effort. The force main's discharge point, and the downstream gravity system, is located within Ann Arbor's city limits. Subsequent to the relining effort, increased complaints of odors were received by the City of Ann Arbor, from the neighborhoods located downstream of the relined sewers.

Based on field investigations and discussions with the City of Ann Arbor, Scio Township, and OHM Advisors (Township's engineer), the consensus was that increased odor complaints may be partly attributed to the sewer relining effort. Wastewaters within the Jackson Road pumping station's force main become anaerobic and generate H2S odors. These odors are assumed to have been historically present, but are now being recognized by residents since the relined sewers no longer dissipate the H2S via former leaks or other means.

To minimize the formation of H2S, Scio Township and OHM Advisors completed a review of several H2S control technologies for interim and future long-term use while considering the quality of the wastewater, current and future flow rates, O&M efforts, system reliability, and life cycle costs.

# Short Term H2S Reduction Efforts

Prior to demonstrating H2S reduction efforts, baseline H2S levels from Scio's force main outfall were collected. These levels ranged from 500 to 1000+ ppm during summer months. To reduce these values in the short-term, Scio brought the Bioxide system back online. Bioxide is currently dosed to maintain an average H2S concentration of 20 ppm or less. Beyond liquid-phase treatment, Scio installed media-filled manhole inserts for odor-control at various gravity manhole inlets within the Arborview neighborhood. The inserts were installed in October 2015. The inserts are Persnickety brand, as manufactured by Syneco Systems Incorporated; the media is a patented polymeric amine. These systems are a reactive treatment technology, in that, they remove the sulfide (that comes to grade level) after its formed. The inserts and media remain installed and are maintained by Scio; the media is replenished when necessary. The inserts will remain until the long-term technology has been brought online.

## Long Term H2S Reduction Efforts

Several liquid-phase treatment technologies were considered for H2S minimization. Ultimately, oxygen injection was selected as the long-term technology. The oxygen injection system will increase the dissolved oxygen level of the wastewater to control H2S formation. Design of the oxygen injection system has been completed, and construction is in progress. System startup is anticipated to be complete in August 2018.

# Per OHM, Scio Townships Engineer

Scio Twp is installing a superoxygenation system, as provided by ECO2 Technologies. This system is sized to handle the flows and loads experienced by the system's demands. The project intent is to provide a positive DO at the outfall's discharge. This will be accomplished by installing an oxygen source, speece cone (to cause the increase in DO), side stream pump (to overcome the head of the speece cone), and other associated equipment. http://www.eco2tech.com/

The anticipated DO demand of the system (day and night time) is presented below.

